1 This manuscript has now been accepted for publication in *Journal*

- 2 *of Petrology*. The published version of the manuscript can be found
 - here: <u>https://doi.org/10.1093/petrology/egaa094</u>

Please cite this manuscript as:

- 5 Matthew L M Gleeson, Sally A Gibson, Michael J Stock, Upper Mantle Mush
- 6 Zones beneath Low Melt Flux Ocean Island Volcanoes: Insights from Isla
- 7 Floreana, Galápagos, Journal of Petrology, Volume 61, Issue 11-12, December
- 8 2020, egaa094, <u>https://doi.org/10.1093/petrology/egaa094</u>

9

3

4

¹⁰ Upper mantle mush zones beneath low ¹¹ melt flux ocean island volcanoes: ¹² insights from Isla Floreana, Galápagos

13 Matthew L. M. Gleeson^{1,2}*, Sally A. Gibson¹ and Michael J. Stock^{1,3}

¹Department of Earth Sciences, University of Cambridge, Downing Street, CB2 3EQ, UK

²School of Earth and Ocean Sciences, Cardiff University, Park Place, Cardiff, CF10 3AT, UK

³Department of Geology, Trinity College Dublin, College Green, Dublin 2, Ireland.

17 *Corresponding author email address: matthew.gleeson.geo@gmail.com

18 ABSTRACT

19 The physicochemical characteristics of sub-volcanic magma storage regions have important 20 implications for magma system dynamics and pre-eruptive behaviour. The architecture of magma 21 storage regions located directly above high buoyancy flux mantle plumes (such as Kīlauea, Hawai'i and Fernandina, Galápagos) are relatively well understood. However, far fewer constraints exist on 22 23 the nature of magma storage beneath ocean island volcanoes that are distal to the main zone of mantle 24 upwelling or above low buoyancy flux plumes, despite these systems representing a substantial proportion of ocean island volcanism globally. To address this, we present a detailed petrological 25 26 study of Isla Floreana in the Galápagos Archipelago, which lies at the periphery of the upwelling 27 mantle plume and is thus characterised by an extremely low flux of magma into the lithosphere. Detailed *in situ* major and trace element analyses of crystal phases within exhumed cumulate 28 29 xenoliths, lavas and scoria deposits, indicate that the erupted crystal cargo is dominated by disaggregated crystal-rich material (i.e., mush or wall rock). Trace element disequilibria between 30 31 cumulus phases and erupted melts, as well as trace element zoning within the xenolithic clinopyroxenes, reveals that reactive porous flow (previously identified beneath mid-ocean ridges) is 32 an important process of melt transport within crystal-rich magma storage regions. In addition, 33 application of three petrological barometers reveal that the Floreana mush zones are located in the 34 35 upper mantle, at a depth of 23.7±5.1 km. Our barometric results are compared to recent studies of 36 high melt flux volcanoes in the western Galápagos, and other ocean island volcanoes worldwide, and

- 37 demonstrate that the flux of magma from the underlying mantle source represents a first-order control
- 38 on the depth and physical characteristics of magma storage.

39 KEY WORDS

40 Galápagos; magma storage; reactive porous flow; barometry.

41 **1 INTRODUCTION**

42 The physicochemical characteristics (such as size, pressure, volatile content and geochemical heterogeneity) of magma storage at volcanic centres located directly above high buoyancy flux mantle 43 plumes (e.g. Kīlauea, Hawai'i and Isabela, Galápagos) have been subject to intense study over the 44 45 past few decades (Bagnardi et al., 2013; Bernard et al., 2019; Clague and Denlinger, 1994; Geist et 46 al., 1998; Naumann and Geist, 1999; Neal et al., 2019; Park et al., 2007; Pietruszka et al., 2015; 47 Poland et al., 2015; Sides et al., 2014; Stock et al., 2018; Wieser et al., 2020, 2019). Systems such as Kīlauea are characterised by frequent volcanic activity, and geophysical (seismicity, ground 48 49 deformation) and geochemical (gas emissions) monitoring is prevalent. Monitoring data, combined with petrological and geochemical analysis of erupted products (mineral textures, deformation 50 characteristics and chemistry) provide important insights into the architecture and dynamics of their 51 52 sub-volcanic plumbing systems (Amelung et al., 2000; Davidge et al., 2017; Geist et al., 2014; 53 Hartley et al., 2018; McCormick Kilbride et al., 2016). However, these systems (which we term 'high 54 melt flux') represent only one endmember of global plume-derived volcanism. Low melt flux systems, either above low buoyancy flux plumes (e.g. Canary Islands; Longpre et al., 2014) or at 55 volcanic systems distal to the centre of mantle melting at high buoyancy flux mantle plumes (e.g. 56 57 eastern and south-eastern Galápagos; Harpp and Geist, 2018), are the other endmember. While a substantial number of hotspot-related volcanic systems that have been active during the 58 59 Holocene are located in regions characterised by a relatively low flux of magma into the lithosphere (i.e., regions distal to the main zone of plume upwelling or above low buoyancy flux plumes; Samoa, 60 Canary Islands, Cape Verde; Global Volcanism Program, 2013), only a small number of eruptions 61 62 have been observed (and recorded) at these systems since the advent of modern volcano monitoring

techniques. As a result, few constraints exist on the conditions of magma storage in regions
characterised by a low flux of magma into the lithosphere, relative to volcanic centres located above
the centre of mantle plumes with a large buoyancy flux (and thus generating a large flux of magma
and more frequent eruptions).

The flux of mantle-derived magma into the lithosphere is thought to impart a first-order control on the evolution of ocean island volcanoes and the homogeneity of erupted liquids (Geist et al., 2014). Therefore, placing constraints on the physicochemical characteristics of magma storage at low melt flux ocean island volcanoes is essential for determining the influence of mantle dynamics and melt generation processes on the structure and physical characteristics of sub-volcanic magma plumbing systems. In the absence of detailed monitoring data, petrological and geochemical analyses of volcanic products from past eruptions represent the only available tools for determining the structure

and processes operating within these systems, as well as possible eruption precursors.

75 Isla Floreana in the south-eastern Galápagos is currently located ~100 km downstream from where the 76 centre of the Galápagos plume impacts on the base of the lithosphere beneath the island of Isabela in the western archipelago (Fig. 1; Villagómez et al., 2014). Hence, although the Galápagos plume has a 77 relatively high buoyancy flux compared to regions such as the Canary Islands (Jackson et al., 2017), 78 Floreana's location relative to the main zone of mantle plume upwelling results in an extremely low 79 80 flux of magma entering the lithosphere and, consequently, very infrequent volcanic activity (Harpp et al., 2014a; Harpp and Geist, 2018). Floreana is considered to be an infrequently active volcanic 81 centre, rather than extinct, owing to the persistent volcanic activity since ~1 Ma and the long-lived 82 83 nature of volcanism on the eastern Galapagos islands that lie >100 km 'downstream' of the Galapagos mantle plume (e.g. the youngest lavas on San Cristobal are ~9 ka; Mahr et al., 2016). 84

In this paper, we present a thorough petrological study of scoria, lava and xenolith samples from
Floreana and place constraints of the structure, depth and crystallinity of magmatic systems beneath
this low melt flux ocean island volcano. We compare our results with more frequently active volcanic
centres in the western Galápagos (near the centre of plume upwelling; Geist et al., 1998; Naumann
and Geist, 1999; Stock et al., 2018), as well as other ocean island volcanoes worldwide (Hammer et

- 90 al., 2016; Hartley et al., 2018; Poland et al., 2015), to investigate how the flux of magma into the
- 91 lithosphere influences the depth and crystallinity of sub-volcanic magma storage regions.

92 2 GEOLOGICAL BACKGROUND

93 The Galápagos Archipelago in the eastern equatorial Pacific is one of the most volcanically active regions on Earth, with eruptions typically occurring every 2–3 years (Global Volcanism Program, 94 95 2013). Although most historic Galápagos eruptions have taken place on the two westernmost islands 96 of Isabela and Fernandina (Fig. 1), infrequent volcanic activity has also occurred on several islands in 97 the eastern and south-eastern Galápagos (for example, Santiago in 1906 and Marchena in 1991; 98 Global Volcanism Program, 2013). In fact, volcanic activity in the eastern Galapagos, >100 km 'downstream' of the postulated position of the plume stem, has been shown to be long-lived, with 99 100 volcanic activity on San Cristobal extending over 2 Myrs with the most recent lavas erupted at ~9 ka 101 (Mahr et al., 2016). Volcanoes in the western Galápagos likely emerged within the last 500 kyr (Naumann and Geist, 102

103 2000), whereas those in the eastern and south-eastern Galápagos are considerably older (eruption ages

up to 2.3 Ma and 3.2 Ma have been measured on San Cristobal and Espanola, respectively; Bailey,

105 1976; Geist et al., 1986). In addition, substantial differences in geomorphology and the style of

volcanic activity are observed across the archipelago (Geist et al., 1995; Harpp et al., 2014a; Harpp

and Geist, 2018). For example, volcanoes in the western archipelago are typified by large summit

108 calderas (<700m deep), which are not present on the eastern islands (Chadwick and Howard, 1991;

109 Cleary et al., 2020; Harpp and Geist, 2018).

110 Geochemical distinctions between the western and eastern/south-eastern Galápagos islands are also

111 observed, which are primarily related to variations in the composition of the underlying mantle source

(Geist et al., 1988; Gibson and Geist, 2010; Gleeson et al., 2020; Harpp and White, 2001; White et al.,

113 1993) or the volume flux of mantle-derived magma that ascends into the lithosphere (Geist et al.,

114 1995, 2014; Gibson et al., 2016; Harpp and Geist, 2018). For example, variations in the flux of mantle

derived magma are hypothesised to influence the geochemical heterogeneity of erupted basalts at each

116 island: volcanoes in the western archipelago typically erupt a very narrow range of basaltic compositions over hundreds of millennia during their main shield building phase, whereas basalts 117 erupted from a single island in the eastern and/or south-eastern archipelago, such as Floreana, tend to 118 display far greater compositional heterogeneity (Geist et al., 2014; Harpp and Geist, 2018). 119 Floreana is characterised by numerous scoria cones and blocky, heavily vegetated lava flows that can 120 typically be traced to the cone from which they originated (Bow and Geist, 1992; Harpp et al., 2014a). 121 The crustal thickness beneath Floreana is ~16 km, similar to that observed in the western Galápagos 122 10-18 km (Feighner and Richards, 1994), and the lithospheric thickness beneath the western and 123 124 south-eastern Galápagos is very similar (~50-60 km; Gibson and Geist, 2010). Recent work has shown that the average volumetric eruption rate on Floreana over the past 1-1.5 Myrs is 1-10 m³·yr⁻¹, 125 6 orders of magnitude lower than the current volcanic productivity at volcanoes in the western 126 Galápagos (cf. ~4.4·10⁶ m³·yr⁻¹ at Fernandina; Harpp et al., 2014a; Kurz et al., 2014). This difference 127 128 in volumetric eruption rate likely reflects a substantially lower flux of magma into the lithosphere

129 beneath Floreana than beneath each volcanic centre in the western Galápagos.

Despite the relatively low volcanic productivity of Floreana over the last ~1–1.5 Myrs, the erupted products have several important characteristics that provide insights into the nature of the underlying magmatic system. For example, Floreana has a high proportion of pyroclastic deposits compared to the other Galápagos islands (Harpp et al., 2014a) and eruption deposits typically contain a large number of cumulate xenoliths (Bow and Geist, 1992; Lyons et al., 2007), which have been interpreted as evidence for very high magma ascent rates (Harpp et al., 2014a).

136 Floreana is the only Galápagos island that displays evidence for multiple stages in its volcanic

137 evolution. Submarine parts of the island have isotopic and trace element characteristics that are

similar to those measured in recent basalts erupted on southern Isabela, near the centre of plume

upwelling (e.g. Sierra Negra and Cerro Azul, Fig. 1A), whereas the subaerial material is isotopically

140 distinct (high ²⁰⁶Pb/²⁰⁴Pb and ⁸⁷Sr/⁸⁶Sr ratios; Harpp et al., 2014). The trace element and isotopic

141 differences between the erupted basalts is mirrored in xenoliths found in the Floreana lava and scoria

142 deposits: gabbroic xenoliths have radiogenic isotope ratios that are similar to modern Isabela basalts,

143 whereas wehrlitic xenoliths have trace element and isotopic compositions that resemble recent Floreana subaerial basalts (Lyons et al., 2007). Differences in the isotopic characteristics of the 144 Floreana lavas (submarine vs subaerial) and xenoliths (gabbros vs wehrlites) are thought to indicate a 145 change in the mean composition of magma produced by mantle melting beneath the island at $\sim 1-1.5$ 146 147 Ma (Harpp et al., 2014a). In this study, we focus on constraining the depth and physical 148 characteristics of magma storage during the most recent period of volcanic activity on Isla Floreana (<1–1.5 Ma) using chemical and textural analysis of crystal phases in lava flows and xenolithic 149 150 nodules.

151 **3 SAMPLES AND PETROGRAPHY**

The Floreana samples analysed in this study consist of lavas (27 samples), scoria (2 samples) and 152 153 xenoliths (4 wehrlite, 3 dunite and 2 gabbro samples; Fig. 1B). Most lava samples were collected from 154 the unaltered, low vesicularity cores of blocky flows or glassy flow fronts. All samples form part of the Main Series of Floreana lavas identified by Bow and Geist (1992). The scoria samples were 155 collected from two separate deposits and comprise rapidly cooled scoria lapilli (~0.5-2 cm across; 156 157 17MMSG16) and bombs (~10 cm across; 17MMSG20). Xenolithic fragments (3-15cm across) were sampled from two different scoria cones on the north-east coast of Floreana; similar xenoliths are also 158 159 found within most lava flows across the entire island (Supplementary Information).

160 3.1 Lavas and scoria

The lava and scoria samples analysed in this study are typically olivine phyric with minor anhedral 161 clinopyroxene and very rare orthopyroxene. Except for small plagioclase laths in the microcrystalline 162 groundmass, plagioclase crystals are extremely rare in the Floreana lavas. Plagioclase macrocrysts are 163 164 only present in one of our lava samples (17MMSG29) where they occur as isolated phenocrysts and in plagioclase-olivine crystal clots (Table S.1). The abundance of olivine and absence of plagioclase in 165 the Floreana lavas and scoria contrasts with basalts in the central, northern, and western parts of the 166 Galápagos Archipelago, where plagioclase-phyric and ultraphyric basalts are common (Geist et al., 167 168 2002; Gibson et al., 2012; Harpp et al., 2014b).

169	Despite their relatively simple mineralogy, Flore	eana lava and scoria samples contain texturally diverse
170	olivine crystals which can be divided into five d	istinct groups (Fig. 2):
171	- Group 1 olivines are present in all lava a	and scoria samples and are the most abundant type of
172	olivine (~60-70% of all crystals). They a	are characterised by homogeneous cores, with respect
173	to major elements, and narrow normally	zoned rims (Fig. 2A). Group 1 olivines are generally
174	subhedral to euhedral.	
175	- Group 2 olivines are the second most ab	undant group (~20-30%) and display reverse zoning.
176	They are typically euhedral, with occasi	onal small embayments (Fig. 2B).
177	- Group 3 olivines are also reversely zone	d, but are distinguished by skeletal overgrowths,
178	indicating significant undercooling of th	e host magma and rapid crystal growth (Fig. 2C;
179	Donaldson, 1976; Welsch et al., 2014).	Group 3 olivines are less abundant than Groups 1 and
180	2 olivines (<10%).	
181	- Group 4 olivines are present in low abur	ndance (<10%). They have homogeneous cores and
182	reverse-zoned rims (up to $\sim 300 \ \mu m$ thick	x). The rims have sieve textures, potentially
183	suggesting resorption and chemical dise	quilibrium with their carrier melts (Fig. 2D).
184	- Group 5 olivines are only found in a min	nority of samples and are characterised by the
185	presence of 4 compositional zones with	alternating high and low forsterite contents (visible in
186	back-scattered electron images; Fig. 2E	and F).

187 3.2 Xenoliths

188 *3.2.1 Gabbroic xenoliths*

189 Floreana gabbroic xenoliths predominantly comprise plagioclase (33–66 vol.%), clinopyroxene (28–

- 190 46 vol.%) and orthopyroxene (5–15 vol.%), with little or no olivine (Table S.2). Plagioclase and
- 191 pyroxene crystals are typically >500 µm and grain sizes are relatively uniform within a single xenolith
- sample. Where three plagioclase grains meet at a triple junction, 120° grain boundaries indicate a high
- degree of textural equilibrium (Fig. 3A; Holness et al., 2005). Some of the gabbros have
- 194 clinopyroxene-rich and plagioclase-rich layers of 2–5 mm thickness.

195 196	3.2.2 Dunitic xenoliths Olivine dominates the dunitic Floreana xenoliths (>90 vol.%). The olivine crystals are subhedral to
197	euhedral and may have undergone partial textural re-equilibration, with some olivine triple junctions
198	approaching 120° grain boundaries. Minor intercumulus clinopyroxene is present along grain
199	boundaries and between pre-existing olivine crystals (Fig. 3B).
200 201	3.2.3 Wehrlitic xenoliths Floreana wehrlitic xenoliths contain olivine (>50 vol.%), clinopyroxene (20–40 vol.%),
202	orthopyroxene (~0–7 vol.%) and minor spinel (<1 vol.%; Table S.2). Clinopyroxene typically occurs
203	as large (<5 mm) oikocrysts, which enclose rounded olivine chadacrysts <500 μ m in diameter (Fig.
204	3C and D). Fine-scale orthopyroxene exsolution lamellae (<2 μ m) is observed in the clinopyroxenes
205	of a single wehrlite (17MMSG03a; Fig. 3E and F). Olivine grains that are not enclosed by
206	clinopyroxene are typically larger (>1 mm) and more euhedral than the chadacrysts. In some samples,
207	the boundary between clinopyroxene and olivine crystals is characterised by a thin (<20-30 μ m) layer
208	of glass and very fine-grained microcrysts. Excluding the rare exsolution lamellae in sample
209	17MMSG03a, orthopyroxene crystals are typically anhedral, infilling the space between earlier
210	formed clinopyroxene and olivine grains. Our observations of dunitic and wehrlitic xenoliths (which
211	have the isotopic signatures of modern day Floreana basalts; Lyons et al., 2007) indicate that the
212	typical order of crystallisation beneath Floreana is olivine, followed by clinopyroxene, with little to no
213	crystallisation of plagioclase.

214 **4 ANALYTICAL METHODOLOGY**

215 **4.1 Electron microprobe analysis**

Glass chips, olivine and clinopyroxene crystals were hand-picked from crushed scoria and lava
samples, mounted in epoxy or indium, and then ground and polished prior to analysis (crystals
mounted in indium were polished individually prior to mounting). Xenolithic crystals were analysed
as individual crystals mounted in indium or *in situ* in petrographic thin sections. The major and minor
element concentrations of olivine, clinopyroxene and glass were measured using a Cameca SX100

221	electron microprobe in the Department of Earth Sciences, University of Cambridge. Calibrations were
222	made using mineral and metal standards prior to each analytical session (see Gleeson and Gibson,
223	2019 for details). Glasses were analysed using a 6 nA, 15 kV, defocused (5 μ m) beam for most
224	elements. Na and K were analysed first (10 s peak count time) to avoid alkali migration. Other
225	elements were analysed with peak count times of 10 s (Si), 20 s (Fe), 30 s (Al, P, Ca, Mg), 40 s (Mn),
226	or 60 s (Ti). Sulphur was analysed last using a 20 nA beam current and a 60 s peak count time.
227	Pyroxene compositions were determined by spot analyses using a 20 nA, 15 kV, focused (~1 μ m)
228	beam, with Na, K and Si analysed first (10 s). Element maps of Cr, Ti, and Al in key clinopyroxene
229	crystals from the Floreana xenoliths were created using a 60 nA, 15 kV, focused (~1 μ m) beam, with
230	a dwell time of 150 ms. Cr counts were collected on a PET and a LIF crystal, Al counts were
231	collected on two TAP crystals, and Ti counts were collected on a PET crystal. Olivine electron
232	microprobe analysis was carried out using the method outlined in Gleeson and Gibson (2019).
233	Analytical uncertainties were tracked through analysis of appropriate Smithsonian Microbeam
234	Standards (Jarosewich et al., 1980). Accuracy was typically between 98 and 102% for all phases. 2σ
235	analytical precision of clinopyroxene and olivine analyses are typically better than 2–3% for major
236	elements (>1 wt%) and typically ~5-10% for minor elements (<1 wt%). Similarly, the 2σ precision for
237	glass analysis was typically $<3\%$ for major elements, $\sim5\%$ for Na, and $\sim10\%$ for K (see
238	Supplementary Information).

239 4.2 Laser ablation Inductively Coupled Plasma Mass Spectrometry

Trace element concentrations were measured in the apparent cores (i.e. as exposed in the 2D plane) of clinopyroxene crystals from scoria and xenolith samples using an ESI193 laser coupled to a Nexion 350D inductively coupled plasma mass spectrometer in the Department of Earth Sciences, University of Cambridge. Analyses were collected in spot mode using a 20 Hz laser repetition rate, 4 J/cm² fluence and 80 µm spot size, or in transect mode using a 10 Hz repetition rate, 3.5 J/cm² fluence and 30 µm spot size. For transects, individual spots were offset into two (alternating) lines to increase the spatial resolution. Laser ablation inductively coupled plasma mass spectrometry (LA-ICP-MS) data

reduction was carried out in Iolite[©], with NIST 612SRM as the standard reference material (Hinton,

248 1999) and ⁴³Ca (from electron microprobe analysis) as the internal reference standard. Analytical

- accuracy was tracked using a USGS glass standard (Jochum et al., 2016) and was between 95% and
- 105% for most elements (See Supplementary File). 2σ analytical precision of spot analyses were
- 251 monitored through analysis of an in-house clinopyroxene standard and was 5–10% for the light rare-
- earth elements (LREE), Y, Sr, and Zr and 10–20% for the heavy rare earth element (HREE). 2σ
- analytical precision was ~10% for all elements of interest in transect analyses (Ce, Y).

5 GLASS AND MINERAL CHEMISTRY

255 5.1 Matrix glass compositions

256 The matrix glass compositions measured in one scoria (17MMSG16) and two glassy lava samples

257 (17MMSG12 and 17MMSG27) from Floreana have very similar MgO concentrations (mean

concentrations of 6.06–6.67 wt%) but exhibit differences in the concentrations of other elements (Fig.

4). For example, sample 17MMSG12 has consistently lower TiO_2 and Al_2O_3 concentrations than

260 17MMSG16, which must either reflect heterogeneity in the composition of primary mantle melts or

variations in crustal processing (e.g. the extent of plagioclase or clinopyroxene crystallisation; Fig.

262 4A,D). The largest variation in the glass major element composition, however, is seen in sample

263 17MMSG27 where, at a near constant MgO contents, the CaO, Na₂O, and K₂O contents vary by ~ 6

wt%, 4.5 wt%, and 1.5 wt%, respectively (Fig. 4B,C). Differences between our matrix glass major

element analyses and previously-published whole-rock data from Floreana (Harpp et al., 2014a) are

266 primarily due to olivine accumulation in the whole-rock samples (additional accumulation of

267 clinopyroxene may explain the high CaO content of some whole-rock samples; Fig. 4C).

268 Our Floreana matrix glass analyses have higher Al₂O₃ concentrations, at a given MgO content, than

269 basaltic glass and whole-rock measurements from the western Galápagos Archipelago (excluding

- whole-rock samples with accumulated plagioclase, Fig. 4D; Geist et al., 2002). This indicates
- substantially lower extents of plagioclase fractionation in the Floreana magmatic system and is
- 272 consistent with the scarcity of plagioclase phenocrysts in erupted Floreana lavas. Reduced plagioclase

- 273 crystallisation could be due to the major element composition or H₂O content of primary mantle melts
- and/or increased pressure of magma storage (Asimow and Langmuir, 2003; Neave et al., 2019;
- 275 Thompson, 1987; Winpenny and Maclennan, 2011).

276 5.2 Olivine compositions

277 Olivine crystals in our Floreana lava and scoria samples show large variations in their forsterite

278 contents (Fo = 70–92, where Fo= $(Mg/(Mg+Fe^{2+}) \text{ molar})$ with histograms showing a primary density

279 peak at Fo~85 (Fig. 5), more primitive than the olivine compositions in equilibrium with basaltic

280 glasses from Floreana (K_D =0.27-0.34, assuming a Fe³⁺/Fe_{tot} ratio of 0.15; Matzen et al., 2011;

- 281 Peterson et al., 2015; Roeder and Emslie, 1970). Although there is no clear correlation between Fo
- and Ca concentration in these crystals, the most forsteritic olivines (Fo>83) have extremely diverse Ca
- contents (~250 to ~2600 ppm; Fig. 5), whereas crystals with lower Fo contents (<83) have
- ubiquitously low Ca concentrations (<1500 ppm). All crystals with >1500 ppm Ca are classified as
- 285 Group 1 olivines. Crystals with <1500 ppm Ca, however, may be classified in any of the 5 olivine
- 286 groups, with the most evolved crystals (Fo ~70) the only to display the sieve-like rim texture of Group
- **287** 4 olivines.
- 288 Floreana olivines separated from the lava and scoria samples also have a large range of Ni
- concentrations (~700 to ~3200 ppm), consistent with crystallisation from a peridotite-derived melt
- (Fig. 5; Gleeson and Gibson, 2019; Herzberg, 2011; Matzen et al., 2017b, 2017a). All olivine crystals
- analysed in the wehrlite and dunite xenoliths have a narrow range of Fo contents (83-87) and,
- crucially, have uniformly low Ca concentrations (<1000 ppm) and moderately high Ni contents
- 293 (~2000 ppm). Core-rim profiles were performed on a small number of the wehrlitic olivines, revealing

typically flat profiles in Fo, Ni, and Ca, with one profile displaying evidence for an increase in Ca in

- the outer $10 20 \,\mu m$ (see Supplementary Information). The range in Ca contents of the Floreana
- 296 olivines contrasts with isolated olivine crystals from other Galápagos islands where Ca is typically
- 297 >1000 ppm (Gleeson and Gibson, 2019; Vidito et al., 2013). The Ca and Ni contents of our Floreana
- 298 olivines are inversely related at a set Fo content (Fig. 5B).

299 **5.3 Clinopyroxene compositions**

300 5.3.1 Major elements

301 The Floreana clinopyroxenes separated from the scoria and xenolith samples are augitic, and have a relatively high Mg# (0.85–0.90; Mg# = Mg/(Mg+Fe_t) molar). The clinopyroxenes reach high Na 302 303 concentrations up to 1.58 wt% Na₂O (0.11 Na atoms per formula unit; Fig. 6A) and, correspondingly, 304 up to 10% of the jadeite component. In general, clinopyroxene separates from scoria samples display 305 a wide range of Na concentrations, although some xenolithic clinopyroxenes extend to higher Na 306 contents (Fig. 6A). The Floreana clinopyroxenes display a large range of Cr contents, ranging from 307 <0.05 wt% in the most evolved crystals to ~1.72 wt% in the more primitive crystals (Fig. 6B). 308 Clinopyroxene analyses are typically taken from the cores of crystals, but zoning was characterised by 309 a series of transects (and maps) on the xenolithic clinopyroxenes (see Supplementary Information). 310 Results indicate that the clinopyroxenes are unzoned with respect to most element (including MgO and FeO), but some zoning is present in their Al₂O₃, TiO₂ and Cr₂O₃ contents. Specifically, 311 clinopyroxene crystal rims are typically characterised by elevated TiO₂, but lower Cr₂O₃ contents. 312 5.3.2 Trace elements 313

314 Our Floreana clinopyroxenes display a wide range of geochemical enrichment, with LREE to MREE 315 ratios varying from $[La/Sm]_n \sim 0.2$ to $[La/Sm]_n \sim 3.1$ (where n represents normalisation to the 316 primitive mantle composition of Sun and McDonough, 1989). Wehrlitic clinopyroxenes typically 317 have more enriched trace element ratios (such as $[La/Sm]_n$ or $[Ce/Y]_n$) than clinopyroxenes from the scoria samples (Fig. 7). Furthermore, melt $[La/Sm]_n$ ratios calculated to be in equilibrium with 318 319 clinopyroxenes from the scoria and xenolith samples range from ~1 to ~15 (calculated using the major 320 element composition of the clinopyroxene at the location of LA-ICP-MS analysis and the elastic strain model of Wood and Blundy (1997) at 1225°C and 700 MPa; Fig. 7B), significantly greater than 321 the range measured in Floreana whole-rock samples ($\sim 2-5$, with a small number of outliers up to 322 \sim 7.5; Harpp et al. 2014a). Almost all of the xenolithic crystals, and a large proportion of the 323 324 clinopyroxenes separated from scoria deposits, are too enriched to be in equilibrium with the typical composition of melts erupted on Floreana (Harpp et al., 2014a). In addition, there is a strong 325

- 326 correlation between the Na concentrations and highly/moderately incompatible trace element ratios of
- 327 the Floreana clinopyroxenes ($p < 10^{-3}$), such that crystals with enriched trace element signatures
- 328 typically contain a high jadeite component (Fig. 7A). Finally, the Floreana clinopyroxenes all contain
- Eu anomalies ($Eu^* = Eu_n/\sqrt{Sm_n \times Gd_n}$) within analytical uncertainty of 1, and Sr anomalies ($Sr^* =$
- 330 $Sr_n/\sqrt{Pr_n \times Nd_n}$) that have a similar range to that observed in the erupted basalts (Harpp et al.,
- **331** 2014a).

332 6 MAGMA SYSTEM ARCHITECTURE BENEATH 333 ISLA FLOREANA

6.1 Mush crystallisation and textural equilibration

Based on pyroxene trace element and radiogenic isotope ratios, Lyons et al. (2007) hypothesised that
gabbroic xenoliths in the Floreana lava and scoria deposits formed in an ancient (>1-1.5 Ma)
magmatic system, compositionally similar to those currently beneath Cerro Azul and Sierra Negra
volcanoes in the western Galápagos. In contrast, wehrlite xenoliths preserve isotopic ratios similar to
more recent subaerial lavas on Floreana, suggesting that they are fragments of the present-day
magmatic system (Lyons et al., 2007).

341 Our wehrlitic xenoliths preserve an original poikilitic igneous texture (clinopyroxene oikocrysts

surrounding olivine chadacrysts) and display no evidence for the metamorphic breakdown of

343 plagioclase (e.g. pseudomorphs or relict cores) as hypothesised by Lyons et al. (2007). We suggest

that the clinopyroxene crystals in our wehrlitic xenoliths grew within an olivine-dominated cumulate

345 mush (i.e. interstitial growth of clinopyroxene oikocrysts; Wager et al., 1960). If clinopyroxene

346 growth is principally within a crystal-rich (i.e. relatively viscous and immobile) mush zone, this could

347 explain its relatively low abundance in Floreana lava and scoria deposits (<5% of separated crystals).

348 In contrast, plagioclase triple junctions in the gabbroic xenoliths have ~120° dihedral angles (Fig. 3A),

- indicating a high degree of textural equilibration (Holness et al., 2019, 2005). Plagioclase textural
- 350 equilibrium, along with the two-pyroxene phase assemblage, suggests that the gabbroic xenoliths

- 351 represent magmatic cumulates which were stored at high temperatures (>900°C) on long timescales
- 352 (Holness et al., 2006). These petrographic observations are consistent with the gabbroic nodules
- sampling an ancient magmatic system beneath Floreana (>1 Ma; Lyons et al., 2007).

6.2 Mush disaggregation prior to eruption

- 355 6.2.1 Insights from olivine compositional heterogeneity
- Olivine crystals separated from the Floreana lava and scoria samples have a wide range of zoning patterns, morphologies, and compositions (Fig. 2). The five olivine groups identified in the Floreana samples have distinct morphologies and zoning patterns (see Section 2 above), suggesting chemically heterogeneous magma storage (Holness et al., 2019). In particular, the most evolved crystals (Group 4; Fo~70–75) are in equilibrium with melts that are more evolved than the Floreana erupted basalts (likely basaltic andesites). This is consistent with a recent study which identified highly evolved (andesitic - dacitic) magmas beneath basaltic volcanoes in the western Galápagos Archipelago (Stock
- 363 et al., 2020).
- As Fe-Mg interdiffusion in olivine is geologically fast (Chakraborty, 2010; Costa et al., 2020),
- 365 preservation of forsterite zoning in the Floreana olivine crystals suggests that multiple magma batches
- interacted on relatively short pre-eruptive timescales. In Group 5 olivines, for example, four
- 367 compositional zones are preserved over ~100-200 μ m (Fig. 2E and F). Whilst we do not have enough
- 368 Group 5 olivine crystals to calculate statistically robust timescales of pre-eruptive magma interactions
- using diffusion chronometry, complex forsterite zoning over $\sim 100 \ \mu m$ is estimated to last <3 yrs at the
- approximate temperature of basaltic magma storage (~1225°C; using diffusion coefficients from
- 371 Chakraborty, 2010). Therefore, we suggest that the range of crystal morphologies and major element
- 372 compositions displayed by the Floreana olivines in lava and scoria deposits indicates mixing of
- 373 chemically heterogeneous magma storage regions over relatively short timescales prior to eruption.
- The minor element chemistry of the olivine crystals allows us to investigate the crystallinity of these
- 375 chemically diverse magma storage regions. Olivine crystals in our Floreana lava and scoria deposits
- have an unusually low, and large range of Ca concentrations (~250–2600 ppm compared with ~1500-
- 377 3000 ppm in the eastern Galápagos; Gleeson and Gibson, 2019; Fig. 5A). The lower end of the range

in Ca concentrations measured in the Floreana lava and scoria deposits overlaps with those observed
in cumulate xenoliths (wehrlites) and thus are unlikely to represent mantle olivines (Thompson and
Gibson, 2000). Previous studies have shown that the Ca concentration of magmatic olivine is sensitive
to several parameters, including: (i) the major element composition of the co-existing melt phase
(Herzberg, 2011); (ii) the H₂O content of the co-existing melt phase (Gavrilenko et al., 2016); and (iii)
the temperature of the system (Adams and Bishop, 1982; Köhler and Brey, 1990; Shejwalkar and
Coogan, 2013).

385 Variations in the Ca content of primary mantle melts are commonly hypothesised to result from the

presence of a lithologically heterogeneous mantle source (Herzberg, 2011; Sobolev et al., 2007;

387 Vidito et al., 2013). Specifically, melting of a pyroxene-rich mantle lithology is expected to produce

388 Ca-poor and Ni-rich melts which would go on to form Ca-poor, but Ni-rich, olivines. While the low

389 Ca contents of many of the Floreana olivines would therefore appear to indicate derivation from melts

of a pyroxenitic source lithology, the olivine Ni contents are relatively low (<3000 ppm), inconsistent

with this hypothesis (Fig. 5B; Gleeson and Gibson, 2019). As a result, if the low Ca contents of the

392 Floreana olivines represent equilibrium with low Ca melts, we require a different process to generate

these compositions. This process must reduce the Ca concentration of the melt phase (and co-existing

olivines), without simultaneously reducing the melt Mg# (as low Ca concentrations are observed

across the entire range of forsterite contents in the Floreana olivines; Fig. 5A).

Evidence for the origin of the low-Ca contents in the Floreana olivines from lava and scoria deposits is present in the texture and composition of the wehrlitic xenoliths, which contain uniformly low-Ca olivine crystals (<1000 ppm; Fig. 5A). The petrography of the wehrlitic xenoliths attests to clinopyroxene growth within olivine-dominated mush regions. Clinopyroxene crystallisation within this mush would extract CaO and MgO from the residual melt. However, in an olivine-rich mush, the large reservoir of MgO contained within the cumulus olivine grains would buffer the residual melt at a near-constant Mg# during clinopyroxene crystallisation (Meyer et al., 1989). In contrast, the CaO

403 concentration of the melt is not buffered and decreasing melt CaO contents, due to clinopyroxene

404 crystallisation, will cause the CaO concentration of cumulus olivine grains to decrease (as a result of

diffusive re-equilibration). Support for this interpretation comes from the anomalously low CaOconcentrations in the matrix glass of sample 17MMSG27.

Intercumulus clinopyroxene growth would also increase the H₂O concentration of the residual melt 407 phase, decreasing the partition coefficient of Ca into olivine (Gavrilenko et al., 2016). Therefore, 408 variable amounts of clinopyroxene crystallisation within an olivine-dominated mush, and subsequent 409 disaggregation of this mush by an ascending melt, could explain the range of Ca contents measured in 410 the Floreana olivines derived from lava and scoria deposits. Specifically, we suggest that: (i) 411 forsteritic olivine crystals (Fo>83) with Ca contents >1500 ppm are consistent with those expected 412 413 from fractional crystallisation of mantle-derived melts in a liquid-rich magma storage region (Fig. 5A; Gleeson and Gibson, 2019); (ii) olivines with Ca contents <1000 ppm, overlapping with the wehrlitic 414 olivines, reflect equilibrium with Ca-poor interstitial melts; and (iii) olivine crystals with intermediate 415 Ca concentrations (1000 - 1500 ppm) are sourced from regions where clinopyroxene growth is less 416 417 extensive, or ongoing at the time of eruption. Thus, the olivine crystal cargo of the Floreana magmas is predominantly derived from crystal-rich domains with only a small number of olivine crystals 418 419 displaying compositions that are consistent with fractional crystallisation in liquid-rich storage regions 420 (Ca >1500 ppm; Gleeson and Gibson, 2019).

It is an important to note, however, that the partitioning of Ca between co-existing olivine and 421 422 clinopyroxene has been hypothesised to be sensitive to temperature (such that less Ca enters the olivine structure at lower temperature; Shejwalkar and Coogan, 2013). As a result, the heterogeneity 423 in the Ca content of the Floreana olivines could instead represent disaggregation of xenolithic material 424 that has undergone variable amounts of cooling. Both hypotheses presented here can recreate the 425 426 range of Ca contents observed in the Floreana olivines and, as the majority of olivine analyses from 427 the Floreana lava and scoria deposits have low Ca concentrations (<1000 ppm) that overlap with those 428 in xenolithic nodules, indicate that a large proportion of the erupted crystal cargo derives from 429 disaggregated, highly crystalline magma storage regions.

430 6.2.2 Insights from clinopyroxene major element compositions

The compositions of clinopyroxene crystals from the Floreana scoria also overlap with those in our 431 xenolith samples, supporting the hypothesis that some of the erupted crystals are derived from 432 disaggregated sub-volcanic mush (Fig. 6). We used hierarchical cluster analysis to subdivide our 567 433 434 clinopyroxene major element analyses from the Floreana scoria and xenolith samples and determine the proportion of material that is derived from each xenolith lithology in the erupted crystal cargo 435 (cluster analysis was performed in Python 3.8 using the scikit-learn package of Pedregosa et al. 2011). 436 We find that our clinopyroxene analyses form three distinct clusters (Fig. 8): 437 438 _ Cluster 1 clinopyroxenes are predominantly from the wehrlite and dunite xenoliths and include 90% of our analyses from these samples. 39% of clinopyroxenes analysed from the 439 scoria samples also fall into this cluster. 440 Cluster 2 clinopyroxenes include all analyses from the gabbroic xenoliths, and ~10% of 441 analyses from crystals separated from the scoria samples. 442 Cluster 3 clinopyroxenes are dominated by analyses of the scoria derived clinopyroxenes 443 -(~50% of analyses from the scoria separates). However, 10% of analyses from the wehrlite 444 and dunite xenoliths also fall into this cluster. 445 Of our 248 clinopyroxenes analyses from the Floreana scoria, approximately half are classified as 446 447 Cluster 3 and thus have major element compositions that do not show a clear chemical affinity to either the wehrlite/dunite or gabbroic cumulates. Therefore, these crystals may represent autocrysts 448 (defined here as crystals that are genetically related to primary mantle melts beneath Floreana, but are 449 450 not influenced by secondary cumulate processes) that grew in liquid-rich magma storage regions. The 451 remainder of clinopyroxene analyses from the scoria are either compositionally analogous to those in

452 the wehrlite and dunite xenoliths (Cluster 1; 39%) or the gabbroic xenoliths (Cluster 2; 11%); we

453 interpret these as representing disaggregated sub-volcanic mush or wall rock. The high proportion of

454 the clinopyroxene crystal cargo that is derived from highly crystalline storage regions beneath

455 Floreana is consistent with our interpretation of olivine minor element concentrations.

456 **6.3 Reactive Porous Flow within a cumulate mush**

Whilst the olivine and clinopyroxene major and minor element concentrations show that a large 457 458 proportion of the erupted crystal cargo is derived from highly crystalline magma storage regions, 459 clinopyroxene trace element concentrations (and zoning) reveal the magmatic processes that operate within these crystal-rich domains. The trace element composition of melts in equilibrium with our 460 clinopyroxene crystals are calculated using the model of Wood and Blundy (1997). The results 461 indicate that many of our clinopyroxene analyses have incompatible trace element ratios (e.g. 462 463 [Ce/Y]_n) which are more enriched than any erupted basalt from Floreana (Harpp et al., 2014a). In fact, nearly all clinopyroxene analyses from our xenolith samples, and ~50% of clinopyroxene analyses 464 from the scoria samples, record trace element disequilibrium with the typical composition of the 465 Floreana basalts (Fig. 7 and 9). Over-enriched trace element signatures are characteristic of Cluster 1 466 clinopyroxenes (i.e. chemical affinity to the wehrlitic or dunitic xenoliths), whereas crystals that are 467 near trace element equilibrium with Floreana basalts typically have Cluster 3 major element 468 compositions (i.e. the autocryst cluster). 469

470 Petrographic observations and olivine minor element data indicate that the Floreana sub-volcanic system is characterised by clinopyroxene crystallisation within an olivine-dominated mush. If the 471 clinopyroxene grew from trapped melt within an olivine-dominated mush, progressive crystallisation 472 would increase the concentration of highly incompatible trace elements (e.g. Ba, La, Ce) relative to 473 less incompatible trace-elements (e.g. Sm, Y) in the residual melt. A simple fractional crystallisation 474 model indicates that \sim 70% crystallisation is required to generate melt [Ce/Y]_n ratios that are in 475 476 equilibrium with enriched clinopyroxenes from the scoria samples and even greater extents of crystallisation (\sim 80%) would be required to generate the extremely high [Ce/Y]_n ratios in some of the 477 xenolithic clinopyroxenes (Fig. 9). 478

479 Such extensive fractional crystallisation would be expected to result in the saturation and

480 crystallisation of plagioclase and other accessory phases (e.g. apatite, magnetite/ilmenite, quartz),

481 which are observed in more evolved xenoliths from Rabida island in the central Galápagos (Holness

482 et al., 2019). However, these phases are absent in the Floreana xenoliths, indicating that either

483 infiltration of melts from a highly enriched mantle source component or a different magmatic process within the cumulate mush is responsible for generating the anomalous trace element signatures of the 484 Floreana clinopyroxenes. Infiltration of mantle-derived melts that are more enriched than anything 485 observed in erupted basalts on Floreana is considered unlikely owing to the overlapping isotopic 486 composition of xenoliths and erupted lavas (Lyons et al., 2007), and the absence of a significant 487 correlation between trace element enrichment and radiogenic isotope compositions in the erupted 488 489 Floreana basalts (see Supplementary Information; Harpp et al., 2014a). As a result, a process other 490 than source heterogeneity must be responsible for generating the trace element variation in both the 491 Floreana xenoliths and erupted basalts.

One alternative mechanism that might be able to generate the observed trace element over-enrichment 492 is reactive porous flow. In this scenario, clinopyroxene is precipitated from ascending clinopyroxene-493 saturated melts that continuously react with the existing, olivine-dominated crystal framework as the 494 495 system approaches equilibrium, and thus deviates from a simple fractional crystallisation trajectory (Lissenberg and MacLeod, 2016). As a result, reactive porous flow in the olivine-dominated mush 496 497 beneath Floreana will likely result in substantial crystallisation of clinopyroxene, possibly at the expense of pre-existing crystal phases, with little to no formation of olivine or saturation of minor 498 499 phases. Consequently, reactive porous flow can lead to enrichment of highly- to moderately-500 incompatible trace elements in the resulting melt (Coogan et al., 2000; Gao et al., 2007; Lissenberg et 501 al., 2013; Lissenberg and MacLeod, 2016), and is consistent with the petrography of the Floreana 502 xenoliths. For example, major element maps of clinopyroxene crystals in the Floreana wehrlites show 503 that they are zoned, with Ti-rich rims (Fig. 10); equivalent zoning patterns have been attributed to 504 reactive porous flow in plutonic clinopyroxenes from the oceanic crust (e.g. Hess Deep; Lissenberg 505 and MacLeod, 2016). In addition, if pre-existing Cr-spinel was dissolved by the reacting melt, then 506 reactive porous flow could also explain the high Cr contents of clinopyroxene in our wehrlitic 507 xenoliths (Fig. 6; Lissenberg and MacLeod, 2016).

To test whether reactive porous flow of clinopyroxene saturated melts through an olivine-dominated mush is consistent with the trace element compositions of melts calculated to be in equilibrium with our Floreana clinopyroxenes, we use the zone refining model of Harris (1957; Fig. 9):

511
$$\frac{C_l}{C_l^o} = \frac{1}{D} - (\frac{1}{D} - 1)e^{-DI}$$

Е	1	2
Э	т	Z

(eq. 1)

513 where D is the bulk partition coefficient; C_l^o and C_l are the initial and final concentration of that element in the melt phase, respectively; and I is the 'equivalent volumes of solid processed by the 514 515 liquid' (Lissenberg and MacLeod, 2016). The model assumes continuous reaction of the percolating melt front with the existing crystal framework, and has previously been employed to investigate 516 geochemical signatures in oceanic gabbros (Lissenberg and MacLeod, 2016). Results indicate that 517 reactive porous flow can produce melts with trace element compositions that are comparable with 518 those in equilibrium with our Floreana clinopyroxenes (i.e. $[Ce/Y]_n \sim 8-13$) using I values that are 519 similar to those invoked in other magmatic settings worldwide (~2-5 compared to ~4-8 for the Hess 520 Deep; Lissenberg and MacLeod, 2016). Hence, reactive porous flow represents a realistic mechanism 521 for generating the geochemical diversity of Floreana clinopyroxenes, including the trace element 522 enriched crystals analysed in the wehrlitic nodules (Fig. 9). 523 524 In addition, detailed LA-ICP-MS transects of two clinopyroxene grains from the most enriched 525 wehrlitic xenolith analysed in this study (17MMSG02c) show clear trace element zoning (Fig. 11). The core of the larger clinopyroxene crystal has low [Ce] and $[Ce/Y]_n$ contents that are approximately 526 in equilibrium with Floreana basalts (Harpp et al. 2014a; Fig. 11a), whereas the mantle and rim of the 527 528 crystal is characterised by increasing [Ce] and [Ce/Y]_n contents. We interpret this as core 529 crystallisation from a melt with a trace element signature similar to that of erupted Floreana basalts (Harpp et al., 2014a), followed by growth from a melt which became progressively enriched during 530

531 reactive porous flow (Fig. 11).

532 The mantle of the second, smaller xenolithic clinopyroxene shows a similar rim-ward increase in [Ce] (interpreted as progressive melt enrichment during reactive porous flow). However, the [Ce] and 533 [Ce/Y]_n values of the crystal core are too high to be in equilibrium with erupted Floreana basalts (Fig. 534 11C). This is consistent with our spot analyses of clinopyroxene cores in other crystals and samples. 535 536 The high [Ce] and $[Ce/Y]_n$ values measured in crystal cores cannot be explained by inward diffusion of Ce, owing to significant differences in the diffusivities of Ce and Y and similar [Ce] and [Y] 537 538 zoning patterns in our two crystal transects (Fig. 11; Van Orman, 2001). Instead, we suggest that the 539 high apparent core [Ce] and $[Ce/Y]_n$ contents in many of the Floreana clinopyroxenes record 540 crystallisation from melts that had already undergone geochemical enrichment via reactive porous 541 flow. However, we cannot discount that our apparent clinopyroxene cores are fragments of larger oikocrysts that have been broken during mush disaggregation or sample crushing and, as a result, do 542 not represent the true core compositions of each crystal. 543

Nevertheless, our clinopyroxene major and trace element data, as well as petrographic observations of
the wehrlitic xenoliths, provide substantial evidence that reactive porous flow is an important
mechanism of melt migration and melt differentiation in highly crystalline magma storage regions
beneath Floreana. Although reactive porous flow has been identified as an important process in MOR
gabbros, this is the first study to identify reactive porous flow in an ocean island setting.

549 6.4 Petrographic estimates of magma storage pressures

Petrological and geophysical constraints on magma storage depths exist for several recently active 550 551 volcanoes in the western Galápagos Archipelago (Bagnardi et al., 2013; Case et al., 1973; Geist et al., 1998; Stock et al., 2018; Vigouroux et al., 2008). However, in the absence of geophysical data (owing 552 to a paucity of recent eruptions), there are far fewer constraints on the structure of magma storage 553 regions in the eastern and south-eastern archipelago. To date, the only investigation of magma storage 554 555 depths beneath these volcanoes is by Geist et al. (1998), who undertook a visual comparison between 556 whole-rock lava compositions and the MORB olivine + plagioclase + augite + melt pseudoinvariant 557 point, parameterised by Grove et al. (1992). This approach is subject to substantial uncertainty, but the

authors suggest that the Floreana magmas consistently equilibrate at >5 kbar (typically >7 kbar) at a
depth >16 km, within the upper mantle.

We used three petrological barometers to provide improved constraints on magma storage depths 560 561 beneath Floreana. First, we applied the clinopyroxene-only barometer and thermometer of Putirka (2008; equations 32b and 32d, respectively), in which pressure and temperature are solved iteratively 562 based solely on the clinopyroxene major element composition (primarily the jadeite component; 563 standard error of estimate [SEE] ± 310 MPa). Second, we applied the clinopyroxene-melt barometer of 564 Neave and Putirka (2017; equation 1), which uses the composition of a co-existing melt phase and the 565 566 proportion of the Jadeite component in clinopyroxene to calculate the pressure of crystallisation (SEE $= \pm 140$ MPa; pressure is solved iteratively with temperature using the clinopyroxene-melt 567 thermometer of Putirka, 2008; equation 33). Third, for the xenolithic nodules, we estimate the final 568 pressure and temperature of storage using the two-pyroxene thermobarometer of Putirka (2008; 569

570 equations 36 and 39; SEE = ± 280 MPa).

571 Taken at face value, initial application of the clinopyroxene-only barometer to all clinopyroxene analyses from the scoria and xenolith samples gives a range of pressure estimates between ~450 MPa 572 and ~1800 MPa. However, reactive porous flow has a substantial influence on the compositions of the 573 Cluster 1 (and Cluster 2) clinopyroxenes, which may influence the barometric results. Specifically, 574 575 crystals that show evidence for reactive porous flow also have elevated Na concentrations, leading to an anomalously high jadeite component and thus calculated pressure. This likely originates from the 576 presence of unusual melt compositions that fall outside the calibration range of the clinopyroxene-577 only barometer owing to reactive melt migration, which is supported by the unusual glass 578 579 compositions in sample 17MMSG27 (Fig. 4). Therefore, we filter our dataset to remove crystals that show a chemical signature indicative of reactive porous flow and only use Cluster 3 clinopyroxenes 580 that have trace element compositions in equilibrium with the Floreana basalts (using the whole-rock 581 data from Harpp et al. 2014) in our barometric calculations (n=78). Barometric results from this 582 583 filtered dataset indicate that crystallisation beneath Floreana occurs at a pressure of 766 ±322 MPa

584	(2 σ of calculated pressures), which equates to a depth of 25.2 ±9.9 km (using the crustal density
585	estimate of Putirka (1997) and a mantle density estimate of 3300 kg/m ³ ; Fig. 12).
586	Application of the Neave and Putirka (2017) clinopyroxene-melt barometer requires identification of
587	equilibrium clinopyroxene-liquid pairs. We achieve this using an automated melt-matching algorithm
588	(as in Winpenny and Maclennan, 2011, Neave and Putirka, 2017, Stock et al. 2018), with K_D (Fe-Mg),
589	diopside-hedenbergite, enstatite-ferrosillite and calcium Tschermak's equilibrium tests (K_D (Fe-Mg)
590	within ±0.03 other components within 2 SEE; Putirka, 1999, Putirka, 2008, Mollo et al., 2013). We
591	used the whole-rock data of Harpp et al. (2014a) and basaltic glass analyses from this study as
592	potential equilibrium liquids. Input crystal compositions were again filtered to remove analyses that
593	showed evidence of reactive porous flow (i.e. only Cluster 3 clinopyroxenes in trace element
594	equilibrium with the Floreana whole-rock were used). In total, 70 of the 78 input clinopyroxene
595	analyses returned at least one equilibrium match to either the basaltic glass or whole-rock
596	compositions. Where clinopyroxene compositions produced an equilibrium match with more than one
597	melt composition, an average melt composition was used in the barometric model. Results from this
598	barometer, coupled to the thermometer of Putirka (2008), indicate that magma crystallisation occurred
599	at 717 ±165 MPa (23.7 ±5.1 km) and 1224 ±33°C (Fig. 12).
600	Clinopyroxene-orthopyroxene thermobarometry records the final storage conditions of the cumulate
601	xenoliths, rather than the crystallisation conditions of clinopyroxene autocrysts (orthopyroxene is only

found as an intercumulus phase). Temperature and pressure estimates were only calculated from

603 orthopyroxene-clinopyroxene pairs in wehrlite and dunite xenoliths that passed the K_D (Fe-Mg)

equilibrium test of Putirka (2008; 1.09 ± 0.14). Results suggest that the cumulates were stored at

 \sim 975–1100°C and 600–900 MPa, with a mean storage pressure of 712 ±200 MPa (23.7 ±6.4 km; Fig.

606 12).

607 The depths of magma storage calculated from our three petrological barometers show an excellent

agreement within the model uncertainties. These new data provide robust evidence that magma

storage beneath Floreana occurs below the Moho (~16 km; Feighner and Richards, 1994), in the upper

610 mantle.

611 7 IMPLICATIONS FOR MAGMATIC PLUMBING 612 SYSTEMS BENEATH LOW MELT FLUX OCEAN 613 ISLAND VOLCANOES

Our new petrological and geochemical data show that magma storage beneath Floreana occurs in 614 615 mush-dominated regions of the upper mantle (Fig. 13). Mineral chemistry (such as low olivine Ca concentrations and clinopyroxene major elements) reveal that a substantial portion of the erupted 616 crystal cargo is derived from disaggregated mush and wall rock material which has been entrained 617 618 into the ascending magmas. During ascent, magmas may entrain coherent nodules (xenoliths) as well 619 as disaggregated mush (Fig. 13). Coherent nodules represent areas of the magmatic system beneath Floreana that have undergone cooling to temperatures <1100°C (compared to the clinopyroxene 620 crystallisation temperatures of ~1225°C) and may represent material from the border of the active 621 mush zone or older, almost completely solidified magma storage regions that are intersected during 622 623 magma ascent (Fig. 13).

624 Petrographic observations and clinopyroxene trace element chemistry from both the xenolith and scoria samples reveal that clinopyroxene growth occurs via reactive porous flow in the mush-625 dominated areas beneath Floreana. Reactive porous flow causes distinct trace element enrichment in 626 the percolating melt phase and crystallising clinopyroxene, which can explain the trace element 627 628 disequilibrium between the erupted Floreana basalts and their clinopyroxene cargo. Nevertheless, the presence of some clinopyroxene crystals with major and trace element compositions in equilibrium 629 with erupted Floreana basalts indicates that at least some crystallisation occurs in liquid-rich sub-630 volcanic storage regions, likely situated as localised melt pockets within the larger mush zone (Fig. 631 632 13).

Transport of melts modified by reactive porous flow into these melt pockets could impact the LREE
enriched signature of the resultant hybridised melts. This could help to explain the unique, concave up
REE signature of the Floreana basalts, which is not seen in other regions of the Galápagos
Archipelago (Harpp et al., 2014a). However, it is important to note that similar trace element
signatures are not observed in other, low melt-flux regions of the eastern Galapagos (such as San

638 Cristobal; Geist et al., 1986). As a result, we hypothesise that the unique REE pattern of the Floreana basalts is primarily a source signature, likely associated with the highly radiogenic Pb and Sr isotope 639 signatures that characterise the Floreana basalts (Harpp et al., 2014a; Harpp and White, 2001). 640 641 Nevertheless, a few basalts on Floreana have trace element signatures that are far more enriched than 642 the majority of erupted basalts ($[La/Sm]_n$ up to 7.5), but are isotopically indistinguishable (Harpp et 643 al., 2014a); we therefore suggest that these basalts contain an anomalously large contribution of melts 644 that have undergone geochemical modification due to reactive porous flow. 645 Our results indicate substantial differences in the architecture of the magmatic systems beneath 646 Floreana and the frequently active shield volcanoes in the western Galápagos Archipelago. For example, previous petrological and geophysical studies have identified that western Galápagos 647

648 magmatic systems are characterised by crustal magma storage, often with a large storage region in the

649 mid-to-lower crust (~7 km depth) and a smaller storage region at shallow levels, within the volcanic

edifice (~1 km depth; Geist et al. 1998; Bagnardi et al. 2013; Bagnardi and Hooper, 2018; Stock et al.,

651 2018; Fig 12). In contrast, our barometric data indicate that magmas beneath Floreana ascend directly

from the upper mantle and undergo no detectable crustal storage. In addition, although mush-rich

regions have been inferred beneath the western Galápagos shield volcanoes (based on whole-rock data

and the presence of gabbroic glomerocrysts; Chadwick et al., 2011; Geist et al., 1995, 2014; Stock et

al., 2018), magmatic differentiation appears to be driven by simple fractional crystallisation and

mixing of chemically diverse magmas (Geist et al., 1995; Naumann and Geist, 1999; Stock et al.,

657 2020).

One major factor that differentiates Floreana from shield volcanoes in the western archipelago is the flux of magma into the lithosphere, which is evidenced by the large variations in the volumetric eruption rate on Floreana and the western shields (Harpp et al., 2014a; Harpp and Geist, 2018; Kurz et al., 2014). Hence, we suggest that the greater pressure of magma storage and prevalence of reactive porous flow beneath Floreana, relative to volcanoes in the western archipelago, are related to the substantially lower flux of magma into the lithosphere from the underlying mantle source (and thus the thermal structure of the lithosphere). For example, the magma flux entering the lithosphere

665 beneath Wolf volcano (northern Isabela) has been substantially greater than that beneath Floreana for several 100,000s of years (Geist et al., 2005). The high magma flux beneath Wolf maintains the 666 average temperature of the mid-to-lower crust at ~1125°C ($\Delta T \sim 22$ °C), with only small-scale thermal 667 and compositional heterogeneities present in the sub-volcanic plumbing system (Geist et al., 2014, 668 669 2005; Stock et al., 2020, 2018). In contrast, the flux of magma entering the magmatic system beneath Floreana is much lower and the temperature of the mid-crust is likely to be significantly cooler than 670 the lowest temperature recorded by the Floreana xenoliths (that is, <<900°C; Fig. 12). As the flux of 671 magma (and heat) from the mantle is insufficient to maintain an elevated crustal geotherm beneath 672 673 Floreana, magmas that stall in the crust are likely to rapidly crystallise, increase their viscosity, and 674 become uneruptable. Therefore, eruptions must be fed by melts ascending from much deeper storage regions (~700-750 MPa) where melts can persist over long time periods. 675 Our results have global implications for the architecture and dynamics of magma storage regions 676 677 beneath ocean island volcanoes worldwide. The observed difference in magma storage depths beneath high and low melt flux volcanic systems in the Galapagos Archipelago is mirrored in a global 678 compilation of barometric data from ocean island volcanoes (Famin et al., 2009; Geist et al., 1998; 679 Hammer et al., 2016; Hartley et al., 2018; Klügel et al., 2015; Poland et al., 2015; Stock et al., 2018; 680 681 Zanon et al., 2020; Zanon and Pimentel, 2015). Using the average repose period between eruptions at 682 a particular basaltic volcanic centre as a proxy for the flux of magma entering the lithosphere from the 683 underlying mantle (Global Volcanism Program, 2013), Figure 14 shows that the most frequently active volcanic centres (such as, Kīlauea, Hawai'i, and Piton de la Fournaise, Réunion) are 684 characterised by persistent magma storage in the mid to upper crust (Famin et al., 2009; Poland et al., 685 686 2015). In contrast, less active centres located above low buoyancy flux plumes (e.g. El Hierro, Canary Islands) and/or peripheral to the main zone of plume upwelling (e.g. Haleakalā, Hawai'i) are 687 688 characterised by longer repose periods and correspondingly greater magma storage pressures 689 (Hammer et al., 2016; Klügel et al., 2015; Zanon and Pimentel, 2015). In fact, although secondary 690 crustal magma staging can occur (Klügel et al., 2015), the main zone of magma storage beneath ocean island volcanoes with repose periods >50 years is typically in the lithospheric mantle, below the base 691

of the crust (Longpre et al., 2014; Taracsák et al., 2019; Zanon et al., 2020). Hence, we speculate that
the flux of magma from the underlying mantle source has a first-order control on the depth of magma
storage beneath ocean island volcanoes and, correspondingly, high-pressure magma storage – as
observed beneath Floreana – is characteristic of low melt flux ocean island volcanoes globally.

696 8 CONCLUSIONS

Petrographic and geochemical analyses of lava, scoria and xenolith samples from Floreana in the 697 south-eastern Galápagos Archipelago provide new insights into the architecture and dynamics of 698 magma storage beneath low melt flux ocean island volcanoes. Comparison of olivine and 699 700 clinopyroxene major, minor and trace element contents between our different sample types reveal that 701 a substantial portion of the erupted crystal cargo is derived from mush-dominated magma storage 702 regions beneath Floreana. Mineral textures, highly enriched clinopyroxene trace element signatures 703 and trace element zoning in the xenoliths reveals that reactive porous flow is an important process of chemical differentiation and melt transport within these mush-dominated regions. Mixing between 704 melts that have been geochemically enriched by reactive porous flow and those in overlying liquid-705 706 rich storage regions could contribute to the anomalous, concave-up REE signature of the Floreana basalts, which is absent in other parts of the Galápagos Archipelago where reactive porous flow has 707 not been identified. 708

709 Application of independent petrological barometers to crystals in Floreana scoria and xenolith 710 samples indicates that magmas are stored in the upper mantle ($\sim 23.7 \pm 5.1$ km). Floreana is in a distal 711 location to the Galápagos plume where the melt flux entering the lithosphere is low; the depth of magma storage beneath Floreana contrasts with more proximal, higher melt flux volcanoes in the 712 western archipelago where magmas are stored in the crust (Geist et al., 1998; Stock et al., 2018). 713 Comparing our new data with ocean island volcanoes globally (e.g. Hawai'i, Iceland and the Canary 714 715 Islands) reveals that the Galápagos is not unique and that magma storage is ubiquitously shallower in proximal magmatic systems above high buoyancy flux plumes than in off-axis systems, or above low 716 buoyancy flux plumes. We therefore suggest that the flux of mantle-derived magma entering the 717

- 718 lithosphere imparts a first-order control on the depth of magma storage beneath ocean island
- volcanoes.

720 ACKNOWLEDGEMENTS

This study was supported by a NERC (Natural Environmental Research Council) Research Training 721 Student Grant (NE/L002507/1) awarded to M.L.M.G as well as NERC grant awarded to S.A.G 722 723 RG57434. M. J. S. was supported by a Charles Darwin and Galápagos Islands Junior Research Fellowship at Christ's College, Cambridge. We are grateful to Iris Buisman and Jason Day for their 724 help with electron microprobe and laser-ablation inductively-coupled mass spectrometry analysis, 725 respectively. We also thank Margaret Hartley and John Maclennan for their comments on an early 726 version of this manuscript, as well as Dennis Geist and two anonymous reviewers for their helpful 727 comments that greatly improved this manuscript. 728

729 **REFERENCES**

730	Adams, G.E., Bishop, F.C., 1982. Experimental investigation of CaMg exchange between olivine,
731	orthopyroxene, and clinopyroxene: potential for geobarometry. Earth Planet. Sci. Lett. 57,
732	241–250. https://doi.org/10.1016/0012-821X(82)90188-1
733	Allan, J.F., Simkin, T., 2000. Fernandina Volcano's evolved, well-mixed basalts: Mineralogical and
734	petrological constraints on the nature of the Galapagos plume. J. Geophys. Res. Solid Earth
735	105, 6017–6041. https://doi.org/10.1029/1999JB900417
736	Amelung, F., Jónsson, S., Zebker, H., Segall, P., 2000. Widespread uplift and 'trapdoor' faulting on
737	Galápagos volcanoes observed with radar interferometry. Nature 407, 993–996.
738	https://doi.org/10.1038/35039604
739	Asimow, P.D., Langmuir, C.H., 2003. The importance of water to oceanic mantle melting regimes.
740	Nature 421, 815–820. https://doi.org/10.1038/nature01429
741	Bagnardi, M., Amelung, F., Poland, M.P., 2013. A new model for the growth of basaltic shields based
742	on deformation of Fernandina volcano, Galápagos Islands. Earth Planet. Sci. Lett. 377–378,
743	358–366. https://doi.org/10.1016/j.epsl.2013.07.016
744	Bailey, K., 1976. Potassium-Argon Ages from the Galapagos Islands. Science 192, 465–467.
745	https://doi.org/10.1126/science.192.4238.465
746	Bernard, B., Stock, M.J., Coppola, D., Hidalgo, S., Bagnardi, M., Gibson, S., Hernandez, S., Ramón, P.,
747	Gleeson, M., 2019. Chronology and phenomenology of the 1982 and 2015 Wolf volcano
748	eruptions, Galápagos Archipelago. J. Volcanol. Geotherm. Res. 374, 26–38.
749	https://doi.org/10.1016/j.jvolgeores.2019.02.013
750	Bow, C.S., Geist, D.J., 1992. Geology and petrology of Floreana Island, Galapagos Archipelago,
751	Ecuador. J. Volcanol. Geotherm. Res. 52, 83–105. https://doi.org/10.1016/0377-
752	0273(92)90134-Y
753	Case, J.E., Ryland, S.L., Simkin, T., Howard, K.A., 1973. Gravitational Evidence for a Low-Density Mass
754	beneath the Galapagos Islands. Science 181, 1040–1042.
755	https://doi.org/10.1126/science.181.4104.1040
756	Chadwick, W.W., Howard, K.A., 1991. The pattern of circumferential and radial eruptive fissures on
757	the volcanoes of Fernandina and Isabela islands, Galapagos. Bull. Volcanol. 53, 259–275.
758	https://doi.org/10.1007/BF00414523
759	Chadwick, W.W., Jónsson, S., Geist, D.J., Poland, M., Johnson, D.J., Batt, S., Harpp, K.S., Ruiz, A.,
760	2011. The May 2005 eruption of Fernandina volcano, Galápagos: The first circumferential

- 761 dike intrusion observed by GPS and InSAR. Bull. Volcanol. 73, 679–697.
- 762 https://doi.org/10.1007/s00445-010-0433-0
- Chakraborty, S., 2010. Diffusion Coefficients in Olivine, Wadsleyite and Ringwoodite. Rev. Mineral.
 Geochem. 72, 603–639. https://doi.org/10.2138/rmg.2010.72.13
- Clague, D.A., Denlinger, R.P., 1994. Role of olivine cumulates in destabilizing the flanks of Hawaiian
 volcanoes. Bull. Volcanol. 56, 425–434. https://doi.org/10.1007/BF00302824
- Cleary, Z., Schwartz, D.M., Mittelstaedt, E., Harpp, K., 2020. Dynamic Magma Storage at Near-Ridge
 Hot Spots: Evidence From New Galápagos Gravity Data. Geochem. Geophys. Geosystems 21.
 https://doi.org/10.1029/2019GC008722
- Coogan, L.A., Saunders, A.D., Kempton, P.D., Norry, M.J., 2000. Evidence from oceanic gabbros for
 porous melt migration within a crystal mush beneath the Mid-Atlantic Ridge. Geochem.
 Geophys. Geosystems 1, n/a-n/a. https://doi.org/10.1029/2000GC000072
- Costa, F., Shea, T., Ubide, T., 2020. Diffusion chronometry and the timescales of magmatic processes.
 Nat. Rev. Earth Environ. https://doi.org/10.1038/s43017-020-0038-x
- Davidge, L., Ebinger, C., Ruiz, M., Tepp, G., Amelung, F., Geist, D., Coté, D., Anzieta, J., 2017.
 Seismicity patterns during a period of inflation at Sierra Negra volcano, Galápagos Ocean
 Island Chain. Earth Planet. Sci. Lett. 462, 169–179.
- 778 https://doi.org/10.1016/j.epsl.2016.12.021
- Donaldson, C.H., 1976. An experimental investigation of olivine morphology. Contrib. Mineral.
 Petrol. 57, 187–213. https://doi.org/10.1007/BF00405225
- Famin, V., Welsch, B., Okumura, S., Bachèlery, P., Nakashima, S., 2009. Three differentiation stages
 of a single magma at Piton de la Fournaise volcano (Reunion hot spot). Geochem. Geophys.
 Geosystems 10, n/a-n/a. https://doi.org/10.1029/2008GC002015
- Feighner, M.A., Richards, M.A., 1994. Lithospheric structure and compensation mechanisms of the
 Galápagos Archipelago. J. Geophys. Res. 99, 6711. https://doi.org/10.1029/93JB03360
- Gao, Y., Hoefs, J., Hellebrand, E., von der Handt, A., Snow, J.E., 2007. Trace element zoning in
 pyroxenes from ODP Hole 735B gabbros: diffusive exchange or synkinematic crystal
 fractionation? Contrib. Mineral. Petrol. 153, 429–442. https://doi.org/10.1007/s00410-0060158-4
- Gavrilenko, M., Herzberg, C., Vidito, C., Carr, M.J., Tenner, T., Ozerov, A., 2016. A Calcium-in-Olivine
 Geohygrometer and its Application to Subduction Zone Magmatism. J. Petrol. 57, 1811–
 1832. https://doi.org/10.1093/petrology/egw062
- Geist, D., Howard, K.A., Larson, P., 1995. The Generation of Oceanic Rhyolites by Crystal
 Fractionation: the Basalt-Rhyolite Association at Volc n Alcedo, Gal pagos Archipelago. J.
 Petrol. 36, 965–982. https://doi.org/10.1093/petrology/36.4.965
- Geist, D., Naumann, T., Larson, P., 1998. Evolution of Galapagos Magmas: Mantle and Crustal
 Fractionation without Assimilation. J. Petrol. 39, 953–971.
 https://doi.org/10.1093/petroj/39.5.953
- Geist, D., White, W.M., Albarede, F., Harpp, K., Reynolds, R., Blichert-Toft, J., Kurz, M.D., 2002.
 Volcanic evolution in the Galápagos: The dissected shield of Volcan Ecuador. Geochem.
 Geophys. Geosystems 3, 1 of 32–32 32. https://doi.org/10.1029/2002GC000355
- Geist, D.J., Bergantz, G., Chadwick, W.W., 2014. Galápagos Magma Chambers, in: Harpp, K.S.,
 Mittelstaedt, E., d'Ozouville, N., Graham, D.W. (Eds.), Geophysical Monograph Series. John
 Wiley & Sons, Inc, Hoboken, New Jersey, pp. 55–69.
 https://doi.org/10.1002/9781118852538.ch5
- Geist, D.J., Fornari, D.J., Kurz, M.D., Harpp, K.S., Adam Soule, S., Perfit, M.R., Koleszar, A.M., 2006.
 Submarine Fernandina: Magmatism at the leading edge of the Galápagos hot spot.
 Geochem. Geophys. Geosystems 7, n/a-n/a. https://doi.org/10.1029/2006GC001290
- Geist, D.J., McBIRNEY, A.R., Duncan, R.A., 1986. Geology and petrogenesis of lavas from San
 Cristobal Island, Galapagos Archipelago. Geol. Soc. Am. Bull. 97, 555.
- 811 https://doi.org/10.1130/0016-7606(1986)97<555:GAPOLF>2.0.CO;2

812	Geist, D.J., Naumann, T.R., Standish, J.J., Kurz, M.D., Harpp, K.S., White, W.M., Fornari, D.J., 2005.
813	Wolf Volcano, Galápagos Archipelago: Melting and Magmatic Evolution at the Margins of a
814	Mantle Plume. J. Petrol. 46, 2197–2224. https://doi.org/10.1093/petrology/egi052
815	Geist, D.J., White, W.M., McBirney, A.R., 1988. Plume-asthenosphere mixing beneath the Galapagos
816	archipelago. Nature 333, 657–660. https://doi.org/10.1038/333657a0
817	Gibson, S.A., Dale, C.W., Geist, D.J., Day, J.A., Brügmann, G., Harpp, K.S., 2016. The influence of melt
818	flux and crustal processing on Re–Os isotope systematics of ocean island basalts: Constraints
819	from Galápagos. Earth Planet. Sci. Lett. 449, 345–359.
820	https://doi.org/10.1016/j.epsl.2016.05.021
821	Gibson, S.A., Geist, D., 2010. Geochemical and geophysical estimates of lithospheric thickness
822	variation beneath Galápagos. Earth Planet. Sci. Lett. 300, 275–286.
823	https://doi.org/10.1016/j.epsl.2010.10.002
824	Gibson, S.A., Geist, D.G., Day, J.A., Dale, C.W., 2012. Short wavelength heterogeneity in the
825	Galápagos plume: Evidence from compositionally diverse basalts on Isla Santiago. Geochem.
826	Geophys. Geosystems 13. https://doi.org/10.1029/2012GC004244
827	Gleeson, M.L.M., Gibson, S.A., 2019. Crustal controls on apparent mantle pyroxenite signals in
828	ocean-island basalts. Geology. https://doi.org/10.1130/G45759.1
829	Gleeson, M.L.M., Gibson, S.A., Williams, H.M., 2020. Novel insights from Fe-isotopes into the
830	lithological heterogeneity of Ocean Island Basalts and plume-influenced MORBs. Earth
831	Planet. Sci. Lett. 535, 116114. https://doi.org/10.1016/j.epsl.2020.116114
832	Global Volcanism Program, 2013. Volcanoes of the World, v. 4.9.0 (04 Jun 2020). Venzke, E (ed.).
833	Smithsonian Institution. Downloaded 24 th Aug (2020).
834	Grove, T.L., Kinzler, R.J., Bryan, W.B., 1992. Fractionation of Mid-Ocean Ridge Basalt (MORB), in:
835	Morgan, J.P., Blackman, D.K., Sinton, J.M. (Eds.), Geophysical Monograph Series. American
836	Geophysical Union, Washington, D. C., pp. 281–310. https://doi.org/10.1029/GM071p0281
837	Hammer, J., Jacob, S., Welsch, B., Hellebrand, E., Sinton, J., 2016. Clinopyroxene in postshield
838	Haleakala ankaramite: 1. Efficacy of thermobarometry. Contrib. Mineral. Petrol. 171, 7.
839	https://doi.org/10.1007/s00410-015-1212-x
840	Harpp, K.S., Geist, D.J., 2018. The Evolution of Galápagos Volcanoes: An Alternative Perspective.
841	Front. Earth Sci. 6. https://doi.org/10.3389/feart.2018.00050
842	Harpp, K.S., Geist, D.J., Koleszar, A.M., Christensen, B., Lyons, J., Sabga, M., Rollins, N., 2014a. The
843	Geology and Geochemistry of Isla Floreana, Galápagos: A Different Type of Late-Stage Ocean
844	Island Volcanism, in: Harpp, K.S., Mittelstaedt, E., d'Ozouville, N., Graham, D.W. (Eds.),
845	Geophysical Monograph Series. John Wiley & Sons, Inc, Hoboken, New Jersey, pp. 71–117.
846	https://doi.org/10.1002/9781118852538.ch6
847	Harpp, K.S., White, W.M., 2001. Tracing a mantle plume: Isotopic and trace element variations of
848	Galápagos seamounts. Geochem. Geophys. Geosystems 2, n/a-n/a.
849	https://doi.org/10.1029/2000GC000137
850	Harpp, K.S., Wirth, K.R., Teasdale, R., Blair, S., Reed, L., Barr, J., Pistiner, J., Korich, D., 2014b. Plume-
851	Ridge Interaction in the Galápagos: Perspectives from Wolf, Darwin, and Genovesa Islands,
852	in: Harpp, K.S., Mittelstaedt, E., d'Ozouville, N., Graham, D.W. (Eds.), Geophysical
853	Monograph Series. John Wiley & Sons, Inc, Hoboken, New Jersey, pp. 285–334.
854	https://doi.org/10.1002/9781118852538.ch15
855	
856	
857	Harris, P.G., 1957. Zone refining and the origin of potassic basalts. Geochim. Cosmochim. Acta 12,
0.17	Harris, P.G., 1957. Zone refining and the origin of potassic basalts. Geochim. Cosmochim. Acta 12, 195–208. https://doi.org/10.1016/0016-7037(57)90032-7
	Harris, P.G., 1957. Zone refining and the origin of potassic basalts. Geochim. Cosmochim. Acta 12, 195–208. https://doi.org/10.1016/0016-7037(57)90032-7 Hartley, M.E., Bali, E., Maclennan, J., Neave, D.A., Halldórsson, S.A., 2018. Melt inclusion constraints
858	 Harris, P.G., 1957. Zone refining and the origin of potassic basalts. Geochim. Cosmochim. Acta 12, 195–208. https://doi.org/10.1016/0016-7037(57)90032-7 Hartley, M.E., Bali, E., Maclennan, J., Neave, D.A., Halldórsson, S.A., 2018. Melt inclusion constraints on petrogenesis of the 2014–2015 Holuhraun eruption, Iceland. Contrib. Mineral. Petrol.
	Harris, P.G., 1957. Zone refining and the origin of potassic basalts. Geochim. Cosmochim. Acta 12, 195–208. https://doi.org/10.1016/0016-7037(57)90032-7 Hartley, M.E., Bali, E., Maclennan, J., Neave, D.A., Halldórsson, S.A., 2018. Melt inclusion constraints

862 Hinton, R.W., 1999. NIST SRM 610, 611 and SRM 612, 613 Multi-Element Glasses: Constraints from 863 Element Abundance Ratios Measured by Microprobe Techniques. Geostand. Geoanalytical 864 Res. 23, 197–207. https://doi.org/10.1111/j.1751-908X.1999.tb00574.x 865 Holness, M.B., Cheadle, M.J., McKENZIE, D., 2005. On the Use of Changes in Dihedral Angle to 866 Decode Late-stage Textural Evolution in Cumulates. J. Petrol. 46, 1565–1583. 867 https://doi.org/10.1093/petrology/egi026 Holness, M.B., Nielsen, T.F.D., Tegner, C., 2006. Textural Maturity of Cumulates: a Record of 868 Chamber Filling, Liquidus Assemblage, Cooling Rate and Large-scale Convection in Mafic 869 870 Layered Intrusions. J. Petrol. 48, 141–157. https://doi.org/10.1093/petrology/egl057 871 Holness, M.B., Stock, M.J., Geist, D., 2019. Magma chambers versus mush zones: constraining the 872 architecture of sub-volcanic plumbing systems from microstructural analysis of crystalline 873 enclaves. Philos. Trans. R. Soc. Math. Phys. Eng. Sci. 377, 20180006. 874 https://doi.org/10.1098/rsta.2018.0006 875 Jackson, M.G., Konter, J.G., Becker, T.W., 2017. Primordial helium entrained by the hottest mantle 876 plumes. Nature 542, 340–343. https://doi.org/10.1038/nature21023 877 Jarosewich, E., Nelen, J.A., Norberg, J.A., 1980. Reference Samples for Electron Microprobe 878 Analysis*. Geostand. Geoanalytical Res. 4, 43–47. https://doi.org/10.1111/j.1751-879 908X.1980.tb00273.x 880 Jochum, K.P., Weis, U., Schwager, B., Stoll, B., Wilson, S.A., Haug, G.H., Andreae, M.O., Enzweiler, J., 881 2016. Reference Values Following ISO Guidelines for Frequently Requested Rock Reference 882 Materials. Geostand. Geoanalytical Res. 40, 333–350. https://doi.org/10.1111/j.1751-883 908X.2015.00392.x 884 Kilbride, B.M., Edmonds, M., Biggs, J., 2016. Observing eruptions of gas-rich compressible magmas from space. Nat. Commun. 7, 13744. https://doi.org/10.1038/ncomms13744 885 886 Klügel, A., Longpré, M.-A., García-Cañada, L., Stix, J., 2015. Deep intrusions, lateral magma transport 887 and related uplift at ocean island volcanoes. Earth Planet. Sci. Lett. 431, 140–149. 888 https://doi.org/10.1016/j.epsl.2015.09.031 889 Köhler, T.P., Brey, G.P., 1990. Calcium exchange between olivine and clinopyroxene calibrated as a 890 geothermobarometer for natural peridotites from 2 to 60 kb with applications. Geochim. 891 Cosmochim. Acta 54, 2375–2388. https://doi.org/10.1016/0016-7037(90)90226-B 892 Kurz, M.D., Rowland, S.K., Curtice, J., Saal, A.E., Naumann, T., 2014. Eruption Rates for Fernandina 893 Volcano: A New Chronology at the Galápagos Hotspot Center, in: Harpp, K.S., Mittelstaedt, 894 E., d'Ozouville, N., Graham, D.W. (Eds.), Geophysical Monograph Series. John Wiley & Sons, 895 Inc, Hoboken, New Jersey, pp. 41–54. https://doi.org/10.1002/9781118852538.ch4 896 Lissenberg, C.J., MacLeod, C.J., 2016. A Reactive Porous Flow Control on Mid-ocean Ridge Magmatic 897 Evolution. J. Petrol. 57, 2195–2220. https://doi.org/10.1093/petrology/egw074 898 Lissenberg, C.J., MacLeod, C.J., Howard, K.A., Godard, M., 2013. Pervasive reactive melt migration 899 through fast-spreading lower oceanic crust (Hess Deep, equatorial Pacific Ocean). Earth 900 Planet. Sci. Lett. 361, 436–447. https://doi.org/10.1016/j.epsl.2012.11.012 901 Longpre, M.-A., Klugel, A., Diehl, A., Stix, J., 2014. Mixing in mantle magma reservoirs prior to and 902 during the 2011-2012 eruption at El Hierro, Canary Islands. Geology 42, 315–318. 903 https://doi.org/10.1130/G35165.1 904 Lyons, J., Geist, D., Harpp, K., Diefenbach, B., Olin, P., Vervoort, J., 2007. Crustal growth by magmatic 905 overplating in the Galápagos. Geology 35, 511. https://doi.org/10.1130/G23044A.1 906 Mahr, J., Harpp, K S, Kurz, M D, Geist, D, Bercovici, H., Pimentel, R., Cleary, Z., 2016. Rejuvenescent 907 Volcanism on San Cristóbal Island, Galápagos: A Late" Plumer". AGU Fall Abstr. 908 Matzen, A.K., Baker, M.B., Beckett, J.R., Stolper, E.M., 2011. Fe–Mg Partitioning between Olivine and 909 High-magnesian Melts and the Nature of Hawaiian Parental Liquids. J. Petrol. 52, 1243–1263. 910 https://doi.org/10.1093/petrology/egq089

911 Matzen, A.K., Baker, M.B., Beckett, J.R., Wood, B.J., Stolper, E.M., 2017a. The effect of liquid 912 composition on the partitioning of Ni between olivine and silicate melt. Contrib. Mineral. 913 Petrol. 172. https://doi.org/10.1007/s00410-016-1319-8 914 Matzen, A.K., Wood, B.J., Baker, M.B., Stolper, E.M., 2017b. The roles of pyroxenite and peridotite in 915 the mantle sources of oceanic basalts. Nat. Geosci. 10, 530–535. 916 https://doi.org/10.1038/ngeo2968 917 Meyer, P.S., Dick, H.J.B., Thompson, G., 1989. Cumulate gabbros from the Southwest Indian Ridge, 918 54 S-7 16? E: implications for magmatic processes at a slow spreading ridge. Contrib. 919 Mineral. Petrol. 103, 44–63. https://doi.org/10.1007/BF00371364 920 Mollo, S., Putirka, K., Misiti, V., Soligo, M., Scarlato, P., 2013. A new test for equilibrium based on 921 clinopyroxene-melt pairs: Clues on the solidification temperatures of Etnean alkaline melts 922 at post-eruptive conditions. Chem. Geol. 352, 92–100. 923 https://doi.org/10.1016/j.chemgeo.2013.05.026 Naumann, T., Geist, D., 2000. Physical volcanology and structural development of Cerro Azul 924 925 Volcano, Isabela Island, Galápagos: implications for the development of Galápagos-type 926 shield volcanoes. Bull. Volcanol. 61, 497–514. https://doi.org/10.1007/s004450050001 927 Naumann, T.R., Geist, D.J., 1999. Generation of alkalic basalt by crystal fractionation of tholeiitic 928 magma. Geology 27, 423. https://doi.org/10.1130/0091-929 7613(1999)027<0423:GOABBC>2.3.CO;2 930 Neal, C.A., Brantley, S.R., Antolik, L., Babb, J.L., Burgess, M., Calles, K., Cappos, M., Chang, J.C., 931 Conway, S., Desmither, L., Dotray, P., Elias, T., Fukunaga, P., Fuke, S., Johanson, I.A., 932 Kamibayashi, K., Kauahikaua, J., Lee, R.L., Pekalib, S., Miklius, A., Million, W., Moniz, C.J., 933 Nadeau, P.A., Okubo, P., Parcheta, C., Patrick, M.R., Shiro, B., Swanson, D.A., Tollett, W., 934 Trusdell, F., Younger, E.F., Zoeller, M.H., Montgomery-Brown, E.K., Anderson, K.R., Poland, 935 M.P., Ball, J.L., Bard, J., Coombs, M., Dietterich, H.R., Kern, C., Thelen, W.A., Cervelli, P.F., 936 Orr, T., Houghton, B.F., Gansecki, C., Hazlett, R., Lundgren, P., Diefenbach, A.K., Lerner, A.H., 937 Waite, G., Kelly, P., Clor, L., Werner, C., Mulliken, K., Fisher, G., Damby, D., 2019. The 2018 938 rift eruption and summit collapse of Kīlauea Volcano. Science 363, 367–374. 939 https://doi.org/10.1126/science.aav7046 940 Neave, D.A., Namur, O., Shorttle, O., Holtz, F., 2019. Magmatic evolution biases basaltic records of 941 mantle chemistry towards melts from recycled sources. Earth Planet. Sci. Lett. 520, 199–211. 942 https://doi.org/10.1016/j.epsl.2019.06.003 943 Neave, D.A., Putirka, K.D., 2017. A new clinopyroxene-liquid barometer, and implications for magma 944 storage pressures under Icelandic rift zones. Am. Mineral. 102, 777–794. 945 https://doi.org/10.2138/am-2017-5968 946 Park, J., Morgan, J.K., Zelt, C.A., Okubo, P.G., Peters, L., Benesh, N., 2007. Comparative velocity 947 structure of active Hawaiian volcanoes from 3-D onshore–offshore seismic tomography. 948 Earth Planet. Sci. Lett. 259, 500–516. https://doi.org/10.1016/j.epsl.2007.05.008 949 Pedregosa, F., Varoquaux, G., Gramfort, A., Michel, V., Thirion, B., Grisel, O., Blondel, M., 950 Prettenhofer, P., Weiss, R., Dubourg, V., Vanderplas, J., Passos, A., Cournapeau, D., Brucher, 951 M., Perrot, M., Duchesnay, E., 2011. Scikit-learn: Machine Learning in Python. J. Mach. 952 Learn. Res. 12, 2825–2830. 953 Peterson, M.E., Kelley, K.A., Cottrell, E., Saal, A.E., Kurz, M.D., 2015. The Oxidation State of Fe in 954 Glasses from the Galapagos Archipelago: Variable Oxygen Fugacity as a Function of Mantle 955 Source. AGU Fall Abstr. 956 Peterson, M.E., Saal, A.E., Kurz, M.D., Hauri, E.H., Blusztajn, J.S., Harpp, K.S., Werner, R., Geist, D.J., 957 2017. Submarine Basaltic Glasses from the Galapagos Archipelago: Determining the Volatile 958 Budget of the Mantle Plume. J. Petrol. 58, 1419–1450. 959 https://doi.org/10.1093/petrology/egx059

960 Pietruszka, A.J., Heaton, D.E., Marske, J.P., Garcia, M.O., 2015. Two magma bodies beneath the 961 summit of Kilauea Volcano unveiled by isotopically distinct melt deliveries from the mantle. 962 Earth Planet. Sci. Lett. 413, 90–100. https://doi.org/10.1016/j.epsl.2014.12.040 963 Poland, M.P., Miklius, A., Montgomery-Brown, E.K., 2015. Magma supply, storage, and transport at 964 shield stage Hawaiian volcanoes, in: Characteristics of Hawaiian Volcanoes. 965 Putirka, K., 1999. Clinopyroxene + liquid equilibria to 100 kbar and 2450 K. Contrib. Mineral. Petrol. 135, 151–163. https://doi.org/10.1007/s004100050503 966 967 Putirka, K., 1997. Magma transport at Hawaii: Inferences based on igneous thermobarometry 4. 968 Putirka, K.D., 2008. Thermometers and Barometers for Volcanic Systems. Rev. Mineral. Geochem. 969 69, 61-120. https://doi.org/10.2138/rmg.2008.69.3 970 Roeder, P.L., Emslie, R.F., 1970. Olivine-liquid equilibrium. Contrib. Mineral. Petrol. 29, 275–289. 971 https://doi.org/10.1007/BF00371276 972 Shejwalkar, A., Coogan, L.A., 2013. Experimental calibration of the roles of temperature and 973 composition in the Ca-in-olivine geothermometer at 0.1MPa. Lithos 177, 54–60. 974 https://doi.org/10.1016/j.lithos.2013.06.013 975 Sides, I., Edmonds, M., Maclennan, J., Houghton, B.F., Swanson, D.A., Steele-MacInnis, M.J., 2014. 976 Magma mixing and high fountaining during the 1959 Kilauea Iki eruption, Hawai'i. Earth Planet. Sci. Lett. 400, 102–112. https://doi.org/10.1016/j.epsl.2014.05.024 977 978 Sobolev, A.V., Hofmann, A.W., Kuzmin, D.V., Yaxley, G.M., Arndt, N.T., Chung, S.-L., Danyushevsky, 979 L.V., Elliott, T., Frey, F.A., Garcia, M.O., Gurenko, A.A., Kamenetsky, V.S., Kerr, A.C., 980 Krivolutskaya, N.A., Matvienkov, V.V., Nikogosian, I.K., Rocholl, A., Sigurdsson, I.A., 981 Sushchevskaya, N.M., Teklay, M., 2007. The Amount of Recycled Crust in Sources of Mantle-982 Derived Melts 316, 7. 983 Stock, M.J., Bagnardi, M., Neave, D.A., Maclennan, J., Bernard, B., Buisman, I., Gleeson, M.L.M., 984 Geist, D., 2018. Integrated Petrological and Geophysical Constraints on Magma System 985 Architecture in the Western Galápagos Archipelago: Insights From Wolf Volcano. Geochem. Geophys. Geosystems 19, 4722-4743. https://doi.org/10.1029/2018GC007936 986 987 Stock, M.J., Geist, D., Neave, D.A., Gleeson, M.L.M., Bernard, B., Howard, K.A., Buisman, I., 988 Maclennan, J., 2020. Cryptic evolved melts beneath monotonous basaltic shield volcanoes in 989 the Galápagos Archipelago. Nat. Commun. 11, 3767. https://doi.org/10.1038/s41467-020-990 17590-x 991 Sun, S. -s., McDonough, W.F., 1989. Chemical and isotopic systematics of oceanic basalts: 992 implications for mantle composition and processes. Geol. Soc. Lond. Spec. Publ. 42, 313-993 345. https://doi.org/10.1144/GSL.SP.1989.042.01.19 994 Taracsák, Z., Hartley, M.E., Burgess, R., Edmonds, M., Iddon, F., Longpré, M.-A., 2019. High fluxes of 995 deep volatiles from ocean island volcanoes: Insights from El Hierro, Canary Islands. Geochim. 996 Cosmochim. Acta 258, 19–36. https://doi.org/10.1016/j.gca.2019.05.020 997 Thompson, R., 1987. Phase-equilibria constraints on the genesis and magmatic evolution of oceanic 998 basalts. Earth-Sci. Rev. 24, 161–210. https://doi.org/10.1016/0012-8252(87)90023-7 999 Thompson, R.N., Gibson, S.A., 2000. Transient high temperatures in mantle plume heads inferred 1000 from magnesian olivines in Phanerozoic picrites. Nature 407, 502–506. 1001 https://doi.org/10.1038/35035058 1002 Vidito, C., Herzberg, C., Gazel, E., Geist, D., Harpp, K., 2013. Lithological structure of the Galápagos 1003 Plume: Lithological Structure Galpagos Plume. Geochem. Geophys. Geosystems 14, 4214– 1004 4240. https://doi.org/10.1002/ggge.20270 1005 Vigouroux, N., Williams-Jones, G., Chadwick, W., Geist, D., Ruiz, A., Johnson, D., 2008. 4D gravity 1006 changes associated with the 2005 eruption of Sierra Negra volcano, Galápagos. GEOPHYSICS 1007 73, WA29–WA35. https://doi.org/10.1190/1.2987399 1008 Villagómez, D.R., Toomey, D.R., Geist, D.J., Hooft, E.E.E., Solomon, S.C., 2014. Mantle flow and 1009 multistage melting beneath the Galápagos hotspot revealed by seismic imaging. Nat. Geosci. 1010 7, 151-156. https://doi.org/10.1038/ngeo2062

- Wager, L.R., Brown, G.M., Wadsworth, W.J., 1960. Types of Igneous Cumulates. J. Petrol. 1, 73–85.
 https://doi.org/10.1093/petrology/1.1.73
- 1013 Ward, J.H., 1963. Hierarchical Grouping to Optimize an Objective Function. J. Am. Stat. Assoc. 58,
 1014 236–244. https://doi.org/10.1080/01621459.1963.10500845
- Welsch, B., Hammer, J., Hellebrand, E., 2014. Phosphorus zoning reveals dendritic architecture of
 olivine. Geology 42, 867–870. https://doi.org/10.1130/G35691.1
- 1017 White, W.M., McBirney, A.R., Duncan, R.A., 1993. Petrology and geochemistry of the Galápagos
 1018 Islands: Portrait of a pathological mantle plume. J. Geophys. Res. Solid Earth 98, 19533–
 1019 19563. https://doi.org/10.1029/93JB02018
- Wieser, P.E., Edmonds, M., Maclennan, J., Jenner, F.E., Kunz, B.E., 2019. Crystal scavenging from
 mush piles recorded by melt inclusions. Nat. Commun. 10, 5797.
 https://doi.org/10.1038/s41467-019-13518-2
- Wieser, P.E., Edmonds, M., Maclennan, J., Wheeler, J., 2020. Microstructural constraints on
 magmatic mushes under Kīlauea Volcano, Hawai'i. Nat. Commun. 11, 14.
 https://doi.org/10.1038/s41467-019-13635-y
- Winpenny, B., Maclennan, J., 2011. A Partial Record of Mixing of Mantle Melts Preserved in Icelandic
 Phenocrysts. J. Petrol. 52, 1791–1812. https://doi.org/10.1093/petrology/egr031
- Wood, B.J., Blundy, J.D., 1997. A predictive model for rare earth element partitioning between
 clinopyroxene and anhydrous silicate melt. Contrib. Mineral. Petrol. 129, 166–181.
 https://doi.org/10.1007/s004100050330
- Zanon, V., Pimentel, A., 2015. Spatio-temporal constraints on magma storage and ascent conditions
 in a transtensional tectonic setting: The case of the Terceira Island (Azores). Am. Mineral.
 100, 795–805. https://doi.org/10.2138/am-2015-4936
- Zanon, V., Pimentel, A., Auxerre, M., Marchini, G., Stuart, F.M., 2020. Unravelling the magma feeding
 system of a young basaltic oceanic volcano. Lithos 352–353, 105325.
 https://doi.org/10.1016/j.lithos.2019.105325
- 1037

1038 **FIGURES**

1039

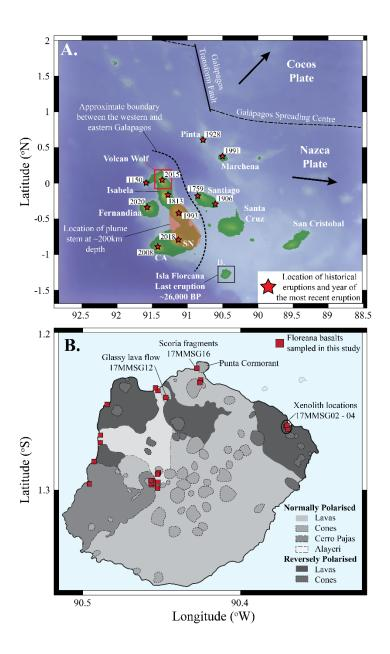



Figure 1 - A. Regional map of the Galápagos Archipelago highlighting the location of Isla Floreana,
Cerro Azul (CA), Sierra Negra (SN) and Wolf volcanoes. Dates show the most recent eruptions at
historically active volcanic centres. Black arrows show the direction of plate motion for the Nazca and
Cocos tectonic plates. B. Geological map of Floreana adapted from Harpp et al. (2014a). Dashed lines
delineate monogenetic scoria cones. Normally and reversely polarised lava flows are shown along
with the largest (Cerro Pajas) and most recent (Alayeri; ~26,000 years) eruptions on the island.



1047 Figure 2 – Backscatter Electron images. A. Group 1 olivines – euhedral to subhedral crystal 1048 morphologies with large, unzoned, crystal cores and narrow, normally-zoned rims. B. Group 2 1049 olivines – subhedral to euhedral crystals with clear, reverse-zoning profiles. C. Group 3 olivines – 1050 skeletal crystals with high forsterite overgrowths on low forsterite cores. **D.** Group 4 olivines – 1051 anhedral crystals with sieved textured, reverse zoned rims. E. (greyscale) and F. (false colour) Group 1052 5 olivines – crystals preserve at least 4 composition zones over ~100-200 μ m. False colour image (F.) is used to highlight the compositional zoning of the Group 5 olivine, with the intensity of the blue 1053 1054 colour associated with the Fo composition of the crystal (darker = higher Fo).




Figure 3 - Plane Polarised Light (A. – C. and E.) and Crossed Polarised Light (D., F.) images of
Floreana xenoliths. A. – gabbroic xenolith (17MMSG04b), highlighting near 120° grain boundaries at
monomineralic plagioclase (plag) triple junctions. B. – dunitic xenolith (17MMSG04c) with
intercumulus clinopyroxene (cpx). C. and D. – wehrlitic xenolith (17MMSG02c) showing a large
clinopyroxene oikocryst surrounding olivine (ol) chadacrysts. E. and F. – wehrlitic xenolith (sample
17MMSG03a) showing olivine chadacrysts within a clinopyroxene oikocryst. Orthopyroxene
exsolution lamallae are visible within the clinopyroxene.

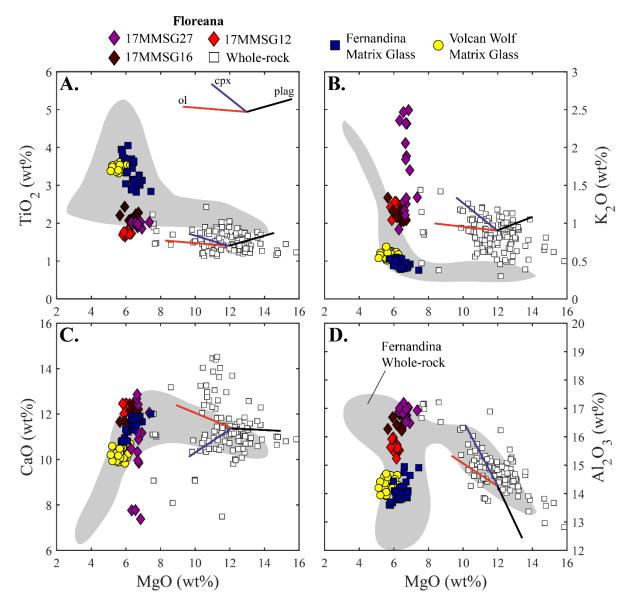
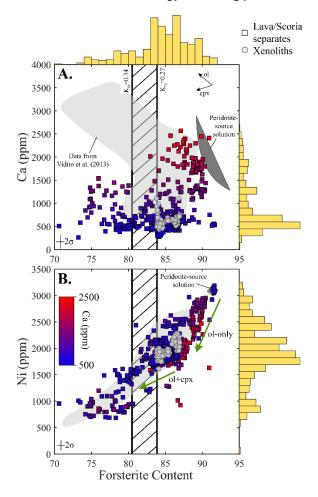
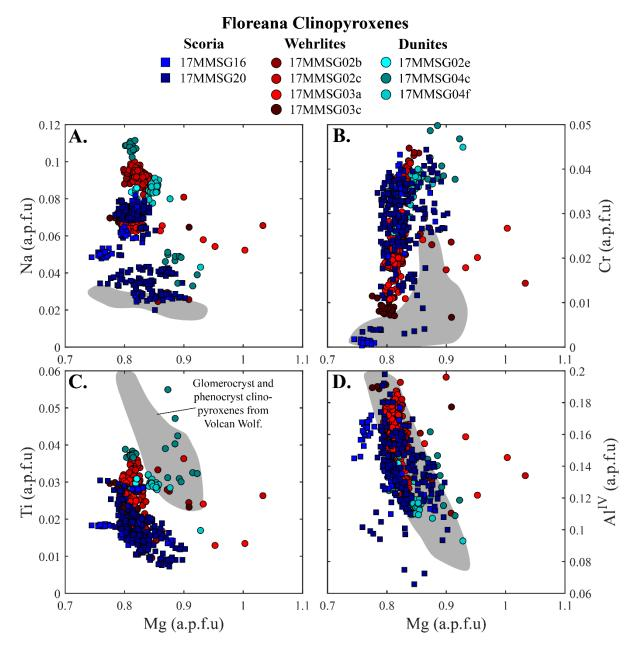


Figure 4 – Major element compositions of matrix glasses (this study) and whole-rocks (Harpp et al., 2014a) from Floreana, as well as glasses from Fernandina (Peterson et al., 2017) and Wolf volcano (Stock et al., 2018) in the western Galápagos Archipelago. Lines show trajectories of liquid compositional evolution for olivine (ol; red), clinopyroxene (cpx; blue) and plagioclase (plag; black) crystallisation. The grey field shows whole-rock data from Isla Fernandina in the western Galápagos (Allan and Simkin, 2000; Geist et al., 2006). The 2σ precision of our matrix glass analyses is smaller than the symbol size.



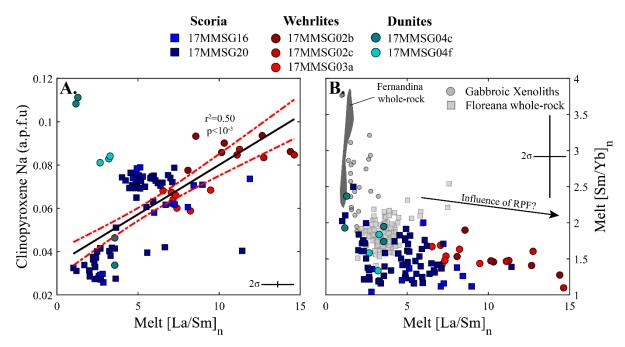
1071

Figure 5 – Major and minor element compositions of olivine crystals from the Isla Floreana basalts. 1072 1073 A. Fo vs. Ca and B Fo vs. Ni in Galápagos olivine crystals displaying analyses from our lava/scoria separates and xenolith samples, as well as a compilation of available olivine data from Floreana 1074 1075 (Vidito et al. 2013). Our lava/scoria analyses are coloured according to their Ca concentration. The 1076 histograms above and to the right of the plots show the data distributions (excluding *in situ* analyses 1077 of xenolithic olivines). Peridotite source solutions are taken from Herzberg (2011) and Matzen et al. (2017a). Black arrows in A. show the trajectory of crystal compositional evolution during olivine (ol) 1078 1079 and clinopyroxene (cpx) crystallisation (taken from Gleeson and Gibson, 2019). The green lines in **B.** 1080 show the trajectories of crystal compositional evolution during olivine only and olivine + 1081 clinopyroxene fractional crystallisation (from Gleeson and Gibson, 2019). The vertical black lines show the forsterite compositions of crystals calculated to be in equilibrium with the matrix glass 1082 composition of tephra sample 17MMSG16 ($K_d = 0.27 - 0.34$ after Matzen et al. 2011, and Roeder and 1083 1084 Emslie 1970).



1085

1086Figure 6 – Major element composition of Floreana clinopyroxenes from our scoria, wehrlite and1087dunite samples. Data is shown as atoms per formula unit (a.p.f.u) on the basis of 6 oxygens. The grey1088field shows the compositions of clinopyroxenes from Wolf volcano in the western Galápagos1089Archipelago (from Stock et al. 2018). The 2σ precision of our clinopyroxene analyses is smaller than1090the symbol size.



1092 Figure 7 – Trace element composition of the Floreana clinopyroxenes and their relation to major 1093 element systematics. A. $[La/Sm]_n$ vs. Na in clinopyroxenes from our scoria samples and wehrlite and 1094 dunite xenoliths ($[La/Sm]_n$ is shown as the composition of melt in equilibrium with each clinopyroxene). The black line shows a regression through the data ($r^2 = 0.50$) and the red dashed 1095 lines show the 95% confidence limits on the regression. The correlation indicates that trace element 1096 1097 enrichment in the Floreana clinopyroxenes is associated with anomalously high Na contents. **B.** [La/Sm]_n vs. [Sm/Yb]_n of melts calculated to be in equilibrium with our Floreana clinopyroxenes 1098 1099 using the model of Wood and Blundy (1997). The black arrow shows the approximate trend of crystal compositional evolution hypothesised to occur as a result of clinopyroxene crystallisation during 1100 1101 reactive porous flow within the cumulate mush (RPF). The grey field shows whole-rock compositions 1102 from Fernandina (Geist et al., 2006; White et al., 1993). B. additionally shows the whole-rock 1103 compositions of erupted Floreana lavas (Harpp et al., 2014a) and analyses of the gabbroic xenoliths 1104 from Floreana (this study). Error bars show the fully propagated 2σ precision of our analyses.

This manuscript represents a post-print that has been accepted for publication in the *Journal of Petrology* following peer-review (submitted 24th of August 2020).

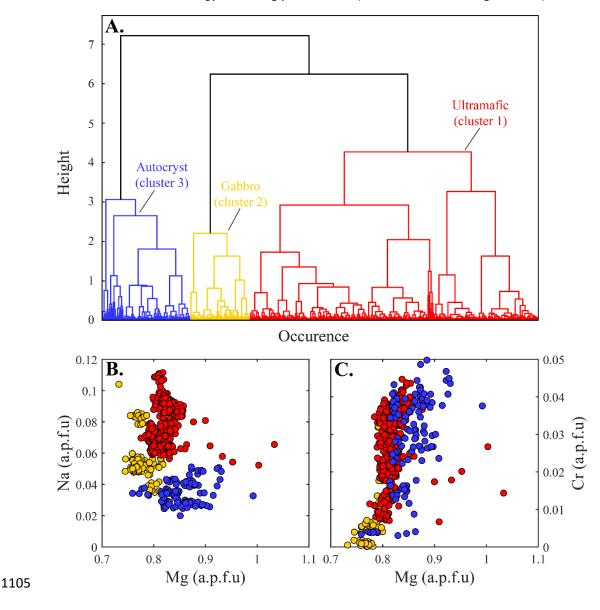
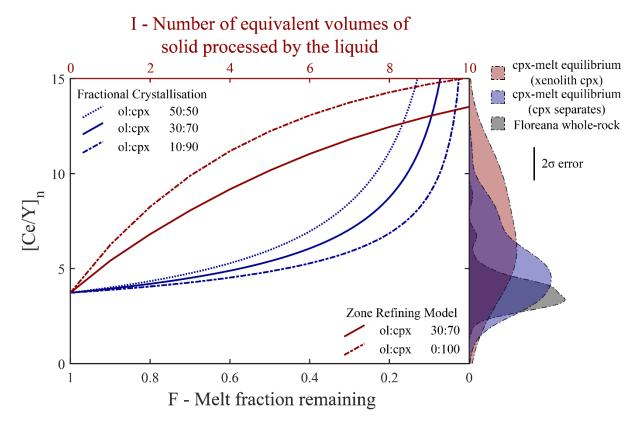
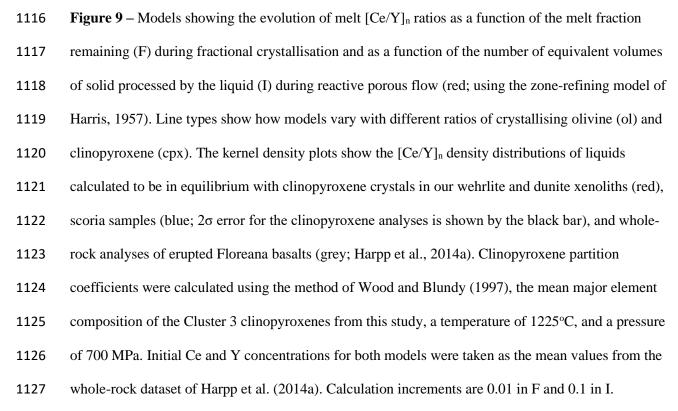


Figure 8 – A. Hierarchical cluster analysis of our clinopyroxene major element analyses. Cluster 1106 1107 analysis was performed using Ward's method, which is built into the scikit-learn package in Python 1108 (Pedregosa et al., 2011; Ward, 1963). Height above the x-axis is a measure of the distance of 1109 separation of two clusters (i.e., the higher the join the more chemically distinct two clusters are). 1110 Colours show the high-level division of crystal compositions into three clusters: Cluster 1 is predominantly comprised of crystals from wehrlite and dunite xenoliths (red), Cluster 2 is composed 1111 1112 of crystals from gabbroic xenoliths (yellow) and Cluster 3 (blue) is dominated by crystals separated 1113 from scoria samples. B. Na vs Mg and C. Cr vs Mg in our clinopyroxene analyses from the scoria and 1114 xenoliths, coloured by their cluster.





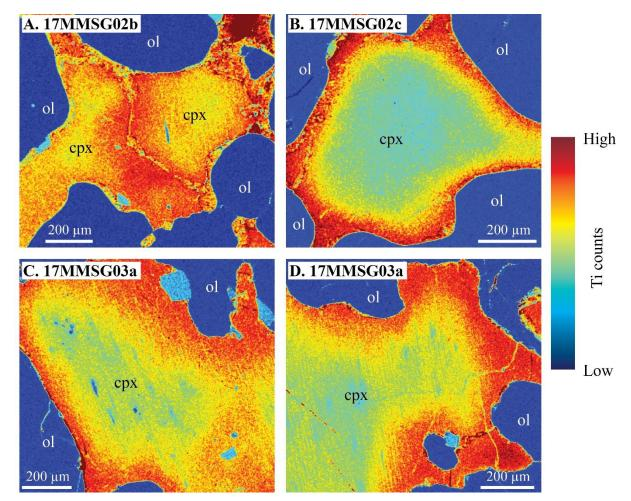
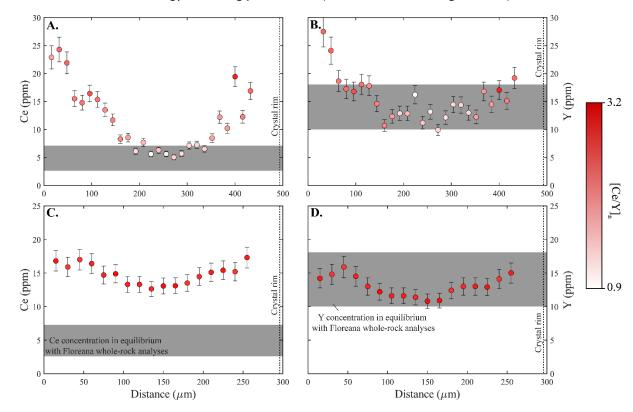


Figure 10 – WDS maps of Ti counts in key clinopyroxene crystals from the Floreana wehrlite
xenoliths. These maps display clear zoning in the xenolithic clinopyroxenes with Ti-poor cores and
Ti-rich rims. EPMA transects across some of the wehrlitic clinopyroxenes indicates that the Ti
concentrations in these crystals may vary from ~0.6 wt% to ~1.3 wt% TiO₂ (see Supplementary
Information). The dark blue regions surrounding clinopyroxene grains are olivine crystals.



This manuscript represents a post-print that has been accepted for publication in the *Journal of Petrology* following peer-review (submitted 24th of August 2020).

1135Figure 11 – LA-ICP-MS transects showing Ce (A, C) and Y (B, D) zoning across two clinopyroxene1136grains in a wehrlitic xenolith (17MMSG02c). A. and B. show a transect across the core of a large1137clinopyroxene oikocryst. C. and D. show a transect across the apparent core of a smaller1138clinopyroxene oikocryst. Points are coloured according to their $[Ce/Y]_n$ ratio (see colour scale). The1139grey bars show the crystal compositions calculated to be in equilibrium with whole-rock analyses of1140erupted Floreana basalts (Harpp et al., 2014a).

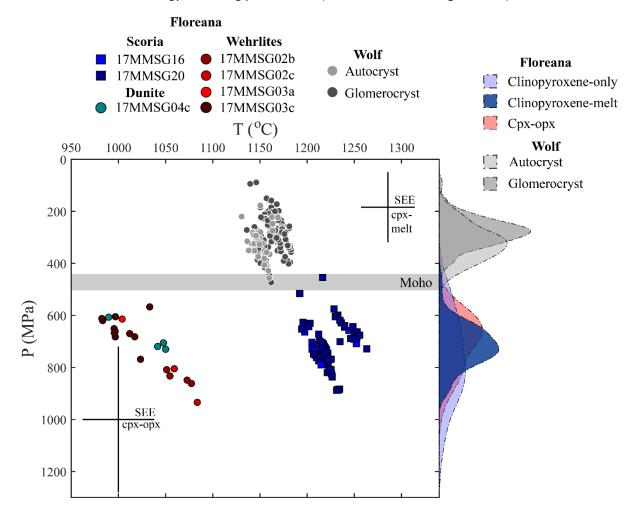
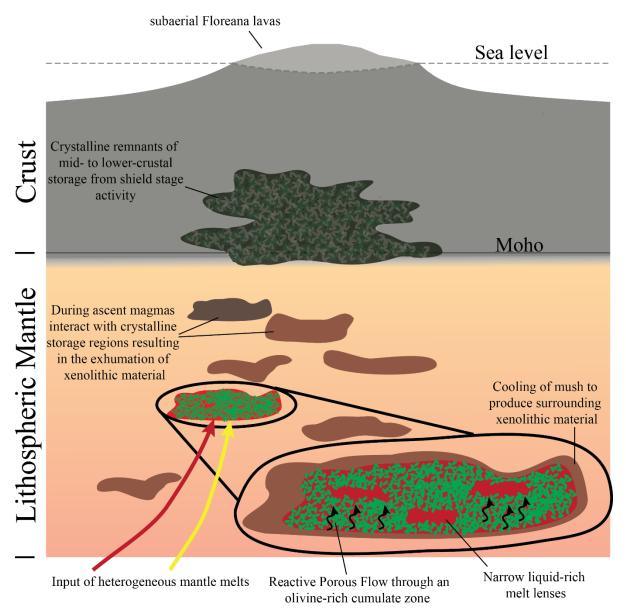
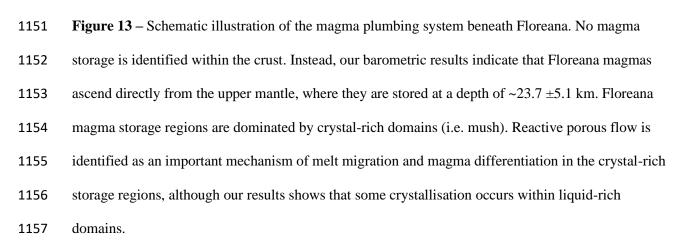


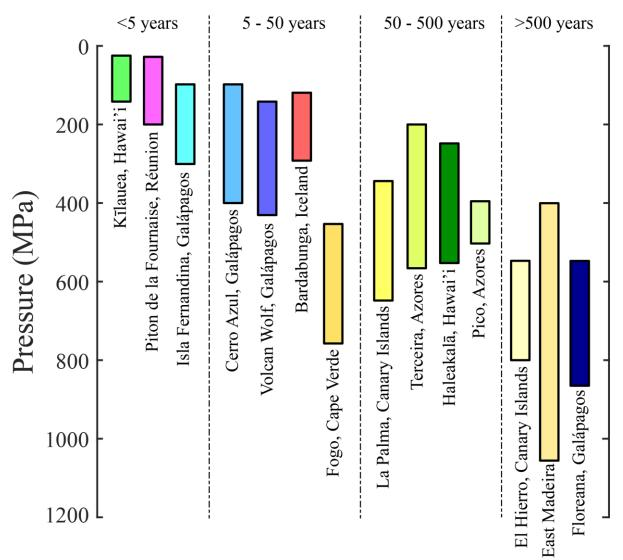
Figure 12 – Petrological thermobarometry results. The kernel density plots to the right show the
density distributions of barometric results from different models (light blue – clinopyroxene-only,
Putirka (2008); dark blue – clinopyroxene-melt, Neave and Putirka (2017); red – clinopyroxeneorthopyroxene Putirka (2008)). The grey bar shows the Moho depth beneath Fernandina (from
Feighner and Richards, 1994) and the grey points and kernel density estimates show clinopyroxenemelt thermobarometric results for autocrysts and glomerocrysts from Wolf volcano (from Stock et al.,
2018). The Standard Estimated Error (SEE) of the clinopyroxene-melt and orthopyroxene-

1149 clinopyroxene thermobarometers are given.









1159 Figure 14 - Compilation of barometric estimates for the primary magma storage region beneath 1160 various ocean island volcanoes worldwide. Data is divided according to the approximate repose 1161 period between eruptions at each volcano (estimated using data from Global Volcanism Program, 1162 2013), which is used as a proxy for the flux of magma entering the lithosphere. A general trend to 1163 greater magma storage pressures is observed with increasing repose period, indicating that the flux of 1164 magma from the mantle has a first order control on the depth of magma storage. Data from (Famin et 1165 al., 2009; Geist et al., 1998; Hammer et al., 2016; Hartley et al., 2018; Klügel et al., 2015; Poland et 1166 al., 2015; Stock et al., 2018; Zanon et al., 2020; Zanon and Pimentel, 2015).