# Skillful decadal prediction of unforced southern European summer temperature variations

## L F Borchert<sup>1,2</sup>, V Koul<sup>3,4</sup>, M B Menary<sup>2,1</sup>, D J Befort<sup>5</sup>, D Swingedouw<sup>6</sup>, G Sgubin<sup>6</sup>, J Mignot<sup>1</sup>

 $^1$ Sorbonne Universités (SU/CNRS/IRD/MNHN), IPSL Laboratory, Institut Pierre Simon Laplace (IPSL), Paris, France

<sup>2</sup> Laboratoire de Météorologie Dynamique (LMD), École Normale Supérieure (ENS), Paris, France

<sup>3</sup> Institute of Coastal Systems Analysis and Modeling, Helmholtz-Zentrum hereon, Germany

<sup>4</sup> Institute for Oceanography, CEN, Universität Hamburg, Germany

<sup>5</sup> Atmospheric, Oceanic and Planetary Physics, Department of Physics, University of Oxford, Oxford, UK

<sup>6</sup> EPOC, Université de Bordeaux, Pessac, France

E-mail: leonard.borchert@lmd.ipsl.fr

Abstract. We assess the capability of decadal prediction simulations from the Coupled Model Intercomparison Project phase 6 (CMIP6) archive to predict European summer temperature during the period 1970-2014. Using a multi-model ensemble average from 8 decadal prediction systems, we show that European summer temperatures are highly predictable for up to 10 years in CMIP6. Much of this predictive capability, or *skill*, is related to the externally forced response. Prediction skill for the unforced signal of European summer temperature is low. A link between unforced Southern European summer temperature and preceding spring Eastern North Atlantic - Mediterranean sea surface temperature (SST) observed during the period 1900-1969 motivates the application of a dynamical-statistical model to overcome the low summer temperature skill over Europe. This dynamical-statistical model uses dynamical spring SST predictions to predict European summer temperature. Our model significantly increases decadal prediction skill of unforced European summer temperature variations: Unlike purely dynamical predictions, the dynamical-statistical model shows significant prediction skill for unforced Southern European summer temperature 2-9 years ahead. Our results highlight that dynamical-statistical models can serve to benefit the decadal prediction of variables with initially limited skill beyond the forcing, such as summer temperature over Europe.

Keywords: Climate Prediction, CMIP6, European Summer Temperature

!This is a non peer-reviewed EarthArXiv preprint! Submitted to: *Environ. Res. Lett.* 

#### 1. Introduction

Prediction of climate up to ten years into the future, so-called *decadal* climate prediction, has received considerable scientific attention due to its potentially high impact on society (Yeager & Robson 2017, Solaraju-Murali et al 2019, Merryfield et al 2020, Meehl et al 2021). On this time scale, the influence of chaotic internal climate variability and the response to external forcing strongly overlap (Lehner *et al* 2020). While the response to external forcing from greenhouse gas concentration is slowly varying and therefore well-predictable, internal variability poses a challenge to predictions (Doblas-Reyes et al 2013, Marotzke et al 2016). However, due to its relatively slow characteristic time scales, internal variations of the ocean can be predicted in some places like the North Atlantic (Yeager & Robson 2017, Borchert et al 2021). Such predictable internal ocean variations could yield skillful prediction of unforced European summer temperature. Here, we examine decadal predictions of summer temperature for the period 1970-2015 in simulations from the Coupled Model Intercomparison Project (CMIP) phase 6, analyzing unforced internal variability over Europe explicitly. We discuss teleconnections of unforced sea surface temperature (SST) to Europe to demonstrate skillful decadal prediction of internal climate variability over Europe arising from North Atlantic SST. Most previous attempts to predict European temperature analyzed CMIP5 models. Meanwhile, the decadal prediction simulations from the CMIP6 archive's Decadal Climate Prediction Project DCPP (Boer *et al* 2016) have been shown to have improved in predicting North Atlantic SST (Borchert *et al* 2021), both due to an improved response to volcanic forcing and improved capability to simulate internal climate variations. DCPP simulations have also contributed to studies showing accurate reproduction of observed extremely warm summer frequencies over Europe (Borchert *et al* 2019), winter North Atlantic Oscillation (Smith et al 2020), jet stream position (Ruggieri et al 2021), and atmospheric blocking (Athanasiadis et al 2020). These findings inspire hope that CMIP6 decadal prediction simulations also show skillful prediction of European summer temperature variability.

However, previous studies generally found low-to-insignificant decadal temperature prediction skill over Europe beyond the forced response (Hanlon *et al* 2013, Wu *et al* 2019a, Liu *et al* 2019). At the same time, some studies did demonstrate skillful temperature predictions beyond the linear trend in parts of Europe (Müller *et al* 2012, Årthun *et al* 2017, Feldmann *et al* 2019, Sgubin *et al* under review). European summer temperature was shown to be relatively well-predictable compared to other seasons (Müller *et al* 2012), notwithstanding relatively low skill beyond the linear trend for this metric (Wu *et al* 2019a). Any skill over Europe is commonly attributed to variability of climatic modes in the climate system (Doblas-Reyes *et al* 2013), many of which are in turn related to the relatively slowly varying ocean (Yeager & Robson 2017). As a result, numerous studies demonstrated skillful decadal predictions of ocean temperature (Yeager *et al* 2012, Robson *et al* 2012, Mignot et al. 2016), which is commonly highest in the North Atlantic region (Matei *et al* 2012, Reintges *et al* 2020), due to to ocean

circulation (Yeager *et al* 2012, Robson *et al* 2012, Swingedouw et al. 2013). However, models have been shown to be deficient in simulating observed atmospheric teleconnection mechanisms that transport that information from oceans to land (Qasmi *et al* 2017, Borchert *et al* 2018), which limit prediction skill over Europe. Any accounts of skillful prediction over Europe are often limited to relatively small regions and/or time scales, and draw on the memory of the ocean (Årthun *et al* 2017).

A few studies presented evidence that coupling a statistical model to dynamical and skillful SST predictions can yield skillful decadal prediction of European summer air temperature based on average North Atlantic SST (Wu *et al* 2019a), European late summer precipitation (Simpson *et al* 2019), and the Indian summer Monsoon (Sahastrabuddhe & Ghosh 2021). Such hybrid dynamical-statistical (henceforth *dyn-stat*) predictions rely on observed links between SST (the predictor) and European climate (the predictand) to translate predicted SST into predictions of continental climate, thus circumventing the deficiencies of climate prediction models concerning potential teleconnections. Crucially, such models require that predictions of the predictor are skillful, and that the connection between predictor and predictand is robust (Simpson *et al* 2018).

Here, we provide a first stocktake of the capability of CMIP6 decadal prediction systems to predict European summer temperature. We also develop and apply a simple dynamical-statistical model based on North Atlantic SST prediction to investigate its potential to predict the unforced component of European summer climate. By comparing dyn-stat model and the decadal predictions, we examine the added value of a dyn-stat model for predicting unforced modulations of European summer temperature using CMIP6, which identifies the potential that exists for decadal temperature predictions over Europe in these simulations.

#### 2. Models and Methods

#### 2.1. CMIP6 models

Our analysis is based on an ensemble of 8 initialized model systems, with 10 ensemble members each, from the DCPP (Table S1). The simulations provided using these systems are called re-forecast or hindcasts (HC). DCPP simulations are initialized with observations every year after 1960 and run out for 10 years (or *lead years*). We here analyze the period 1970-2015, which is the longest possible period that contains simulations from all 10 lead years, since the last starting year for some models is 2014. For example, year 1970 is represented in lead year 10 of hindcasts started in 1960, lead year 9 of the 1961 hindcast, lead year 8 of the 1962 hindcast, and so on. Additionally, ensembles of historical simulations (HIST) with 28 CMIP6 models are analyzed (see Table S1 for details). In total, we analyze a large multi-model ensemble (MME) of 192 historical members, subject to common forcing with observed atmospheric greenhouse gas concentrations, anthropogenic aerosols, solar variations and volcanic eruptions (Eyring

et al 2016). These historical simulations are otherwise run freely to simulate diverse internal climate variability around the common forced response. Forming an ensemble mean across these members thus approximates climate variations that arise in response to external forcing (Maher et al 2020). In contrast, the 80 hindcast members have external forcing as well as the initialised observed climatic state at the start of their integration in common. This improves the ability of these systems to predict decadal internal climate variability (Keenlyside et al 2008, Doblas-Reyes et al 2013, Marotzke et al 2016). Forming an ensemble mean across these members thus aims at approximating the full climate evolution of a given period.

All model output is remapped to a latitude-longitude  $1x1^{\circ}$  grid prior to analysis. We analyze the MME mean as the mean of the single-model ensemble means (i.e. a one-model-one-vote hierarchy). In decadal hindcasts, we analyze averages across lead year ranges 2-5, 6-9 and 2-9. We subtract the individual ensemble member mean for each lead year individually over the period 1970-2014 from the respective member prior to all analysis. As this is done for individual lead years, equating to a lead-time dependent mean bias correction (Boer *et al* 2016).

#### 2.2. Observations

For observational reference, we consider the gridded observational temperature data sets from the Hadley Center, namely HadCRUTv5 (Morice *et al* 2021) for surface air temperature (SAT), and interpolated HadISST (Rayner *et al* 2003) for SST. Sea level pressure (SLP) is obtained from the ERA5 reanalysis (Hersbach *et al* 2020). Our results are robust to the use of ERA5 instead of HadCRU/ISST for temperature over both Europe and the North Atlantic (not shown). In all cases, we remap the information to a regular  $1x1^o$  grid, and analyze the period 1970-2015.

#### 2.3. Methods

We analyze spring (March-April-May, hereafter MAM) mean SST as well as summer (June-July-August, hereafter JJA) mean SAT. We evaluate the skill of HC and HIST against observations using the Anomaly Correlation Coefficient ACC (Goddard *et al* 2013). Significance is tested at the 5% level using a Monte Carlo bootstrapping method, where the underlying data is resampled 1000 times with replacement (Smith *et al* 2020). In addition to the bootstrapping, we benchmark the predictions against persistence forecast, which is calculated as the correlation of the observational time series with itself at different time lags. Finally, we evaluate the sensitivity of residual skill estimates to the exclusion of individual years in the analysis, using a leave-one-out cross validation analysis.

We test two different approaches of extracting the forced response. As a first approximation of the forcing trend, we extract the long-term linear trend from simulations and observations. This technique has, however, been shown to potentially introduce spurious variability (Trenberth & Shea 2006, Mann *et al* 2014, Tandon & Kushner 2015). We also extract the forced component using the *residuals* approach (Smith *et al* 2019). This technique uses the historical MME mean to estimate the forced component, which is linearly regressed on HC or observed climate variability, and then subtracted from each. We use residuals to assess unforced (i.e. internally generated) decadal prediction skill as well as study unforced physical interactions in the climate system.

#### 3. Decadal predictions of European summer temperature in CMIP6

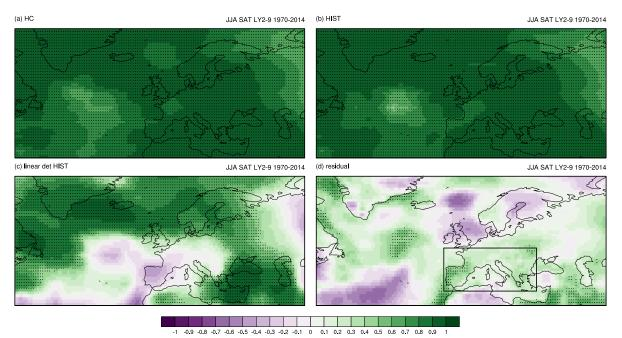
Decadal prediction skill in terms of ACC for summer temperature throughout Europe is highly significant at lead years 2-9, emphasizing the decadal time scale, in the HC MME (Fig. 1a). Skill inferred from HIST simulations that represent the forced response is similarly high (Fig. 1b). The high skill in HIST simulations is also found when using the same 8 models as used in HC instead of the full 28 model ensemble (not shown). We use the full ensemble in this study for robustness. Our findings indicate that much of the signal in decadal European summer temperature variations that can be predicted in initialized prediction systems arises from externally forced variations.

An attempt to characterize unforced skill is shown in Fig 1c, using linear detrending. This approach, however, appears ill-fit to extract the forced response: as HIST approximates the forced response of the system, skill should be close to 0 after linear detrending if linear detrending was appropriate to extract the forced response (Gastineau & Frankignoul 2015, Branstator & Teng 2012, Wu *et al* 2019a). Skill shown for linearly detrended HIST is non-zero and significant in large parts of Europe, particularly in central-to-eastern as well as northern and southeastern Europe (Fig. 1c). Simultaneously, skill for HIST and HC are very similar after linear detrending (not shown). A more elaborate technique thus needs to be used when aiming to assess unforced variability and predictability of climate (Tandon & Kushner 2015).

One such approach of estimating the unforced variability based on historical simulations is the *residual* (Smith *et al* 2019, see Methods). Applying this methodology on a grid point basis in our skill calculation (Fig. 1d) shows that there is little summer temperature ACC skill in the HC simulations beyond the forced response: residual ACC is insignificant across much of Europe, with a small band of significant residual ACC across western Iberia, and a tendency of higher residual ACC towards southern Europe.

# 4. Using decadal predictions of seasonal SST to predict unforced European summer temperature

Given the overall low skill for unforced summer temperature variability over Europe (cf. Fig. 1), we now develop a simple dynamical-statistical model (supplement Fig. 1)



non peer-reviewed EarthArXiv preprint submitted to Environmental Research Letters 6

**Figure 1.** ACC of CMIP6 hindcast multi-model mean for European summer (JJA) surface air temperature at lead years 2-9 as evaluated by ACC against HadCRU5 for the period 1970-2014. Shown is skill in (a) initialized hindcasts, (b) historical simulations, smoothed with a 8-year running mean. (c) as (b) but after subtracting the linear trend. (d) as (a), but for residuals, where the forced response is estimated for each grid-point separately. Stippling indicates significant skill at the 5% level, estimated from 1000 bootstrap samples. The Southern European (SEU) region used in this study is outlined in black in (d).

to overcome this issue. Because of the – modestly – high residual ACC for summer temperature in southern Europe (cf. Fig. 1d), we construct a dyn-stat model aimed at predictions of Southern European (SEU: 10°W-30°E, 35°-50°N) summer temperature over land, masking out ocean regions. A connection between MAM Eastern North Atlantic - Mediterranean (ENAMED: 25°W-15°E, 35°-45°N) SST and JJA SEU SAT is identified, explored and exploited in such a way where dynamical decadal predictions of residual MAM ENAMED SST are invoked to predict the residual of JJA SEU SAT. The choice of these regions is based on their spatial cross-correlation, which is elaborated upon in the following.

#### 4.1. Observed SST impact on European summer temperature

To avoid overlap between the training and validation period of our dyn-stat model, we here explore the impact of unforced spring SST variations on summer SAT over southern Europe for the period 1900-1969, and MAM SST prediction skill during 1970-2014 (Fig. 2). Unforced (i.e. residual) spring SST shows high correlation to SEU summer SAT in the subpolar and eastern North Atlantic, as well as the Mediterranean in the

observations (Fig. 2a). Much of this pattern is significant. The season lag between the two signals suggests that spring SST influences summer SAT.

In order to be a useful predictor for SEU summer temperature in the dyn-stat frame-

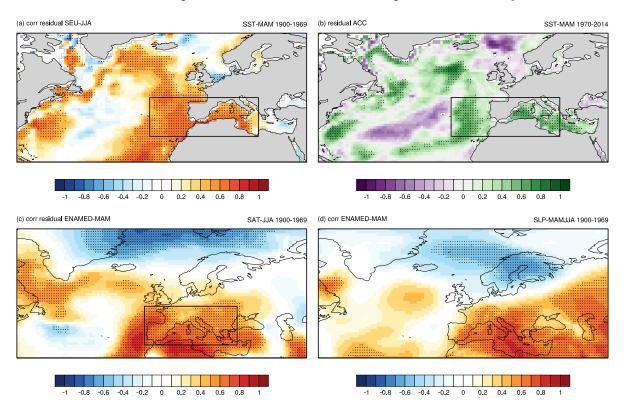


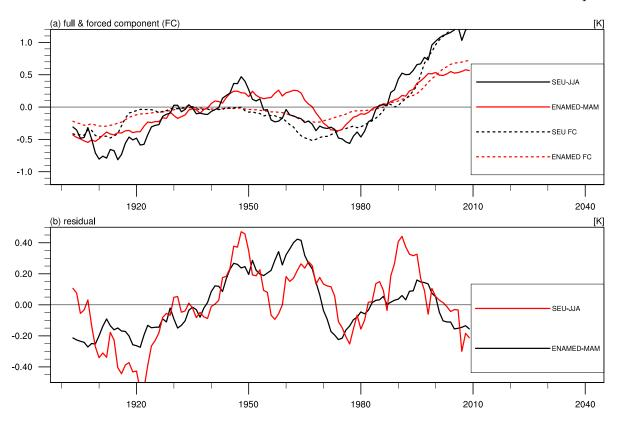
Figure 2. (a) observed (HadISST/HadCRU) correlation of residual spring (MAM) SST to residual summer (JJA) SAT in the SEU region (outlined in panel c), applying a 8-year running mean on the period 1900-1969. (b) residual ACC for spring SST at lead years 2-9, estimated from the MME for 1970-2014. Also shown is the correlation of spring Eastern North Atlantic - Mediterranean (ENAMED) SST (marked in a,b) to observed (c) residual summer SAT and (d) residual spring-summer (MAMJJA) sea level pressure for 1900-1969. Stippling indicates significant skill at the 5% level, estimated from 1000 bootstrap samples.

work, the predictor needs to be predictable. There is limited significant residual skill for spring SST in the HC ensemble during 1970-2014 (Fig. 2b), with significant ACC in the northeast subpolar as well as the eastern North Atlantic, and in the Mediterrranean Sea. The eastern part of the North Atlantic off the coast of Portugal and the western Mediterranean (the ENAMED region; Figs. 2a,b) appears particularly suitable to construct the dyn-stat model, where unforced spring SST is both connected to summer SEU SAT and significantly predictable. However, we discuss other possible choices of SST index for constructing the dyn-stat model in the Discussion section.

Spring SST in the ENAMED region is correlated with summer SAT over much of southern Europe, confirming the selected SST region to have an impact there (Fig. 2c). Spring-summer sea level pressure patterns suggest that this connection is accomplished by a combination of advective transport of atmospheric heat of oceanic origin around a high pressure system centered over the Mediterranean (Fig. 2d) and the persistence of heat in the Mediterranean region itself.

The local SST and SAT correlation patterns shown for the period 1900-1969 in Figures 2a and c are also found during the period 1970-2014 (supplement Fig. 2). However, during that time, the residual spring SST correlation pattern to SEU summer SAT shows a tripole structure in the observations. The tripole is characterized by negative correlations in the subpolar and tropical North Atlantic and a band of positive correlations in between. This tripole inhibits the use of the high subpolar ACC for spring SST (Fig. 2b), which coincides with a region of mostly insignificant SST-SAT correlation during the 1970-2014 period. Nonetheless, these findings highlight that the ENAMED-based statistical model trained on 1900-1969 is also applicable during the 1970-2014 period.

The correlation of the ENAMED-MAM and the SEU-JJA indices is also exempli-



**Figure 3.** Time series of HadISST/HadCRU observed (a) full and (b) residual observed surface temperature in Southern Europe (SEU) during summer (JJA) and the Eastern North Atlantic (ENAMED) during spring (MAM). In (a), solid lines show the full signal, whereas dashed lines show the forced component (FC), estimated from the historical multi-model mean.

fied in their time series (Fig. 3). During the period 1900-1969, the forced response is characterised by a cold-warm-cold pattern (Fig. 3a). Both unforced indices show pronounced multidecadal variation, ending at a warm state at the end of the 1960s (Fig. 3b). After 1970, the forced response causes both indices to rise over time, and both unforced components show a cold-warm-cold pattern in time (Fig. 3b). Summer SEU SAT thus follows the low-frequency behavior of spring ENAMED SST reasonably well and robustly throughout time, which indicates that predictions of summer SEU based on spring ENAMED can actually be skillful.

The residual potentially explains about half of the forced response, as standard deviations for observed JJA SEU SAT are: full signal 0.52; forced component 0.47; residual 0.23. This highlights how predicting both forced response and unforced variability accurately is important to achieve decadal prediction of the full summer temperature signal in southern Europe.

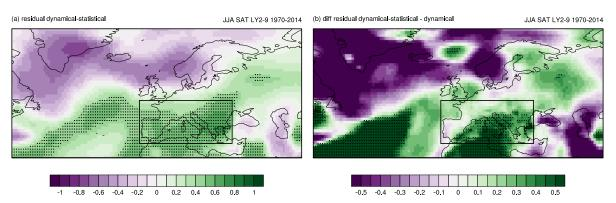
#### 4.2. Dynamical-statistical predictions of European summer temperature

The dyn-stat model developed here is inspired by more complex models (Wu et al 2019a, Simpson et al 2019). The underlying idea is that potential deficiencies in the atmospheric component of climate models that hamper prediction skill over land (Meehl et al 2021) can be overcome with statistical models, after a physical link between a predictor and a predict and has been identified. Here, we construct our dynamical-statistical model of JJA SEU SAT by rescaling the predicted MAM ENAMED SST with the ratio of standard deviations between the two indices observed during 1900-1969 (supplement Fig. 1). The dyn-stat model thus requires skillful prediction of MAM SST and as such highlights the importance of initialization to achieve skillful decadal climate prediction. There is reasonable area overlap between the area of observed positive correlation between ENAMED SST and SEU SAT (Fig. 2c) and skill in the dyn-stat model (Fig. 4a), indicating that the skill of the dyn-stat predictions arises from the observed link between ENAMED SST and SEU SAT. Dyn-stat residual ACC is significant over most of the SEU region south of 45°N, extending from the Iberian Peninsula and southern France to the coasts of the Black Sea (Fig. 4a). However, significant skill improvements compared to dynamical predictions are significant only over Italy and part of the Balkans, as well as the Mediterranean itself (Fig. 4b). Beyond these regions, we find positive but generally insignificant improvement of residual ACC for European summer temperature in the dyn-stat model compared to the fully dynamical prediction.

The value of the dyn-stat model over purely dynamical predictions can further be illustrated in area mean skill for SEU summer temperature over land, explicitly masking out skill improvements over the Mediterranean Sea (Fig. 5). For the full SEU summer SAT signal, both dyn-stat and the HC ensemble are highly skillful across all examined lead time ranges, beating persistence forecast across the board (Fig. 5a). This is related to strong trends in both indices (Fig. 5c).

We find insignificant residual skill in both the dyn-stat and dynamical model for individual lead years (not shown) as well as 4-year lead time averages (Fig. 5b). Only at 8-year lead time averages, significant residual ACC emerges in the dyn-stat model. Such high skill at long temporal averages relates to filtering of noise through smoothing of the time series (Hegerl *et al* 2021). Dyn-stat skill at lead years 2-9 is also the instance where we

non peer-reviewed EarthArXiv preprint submitted to Environmental Research Letters10



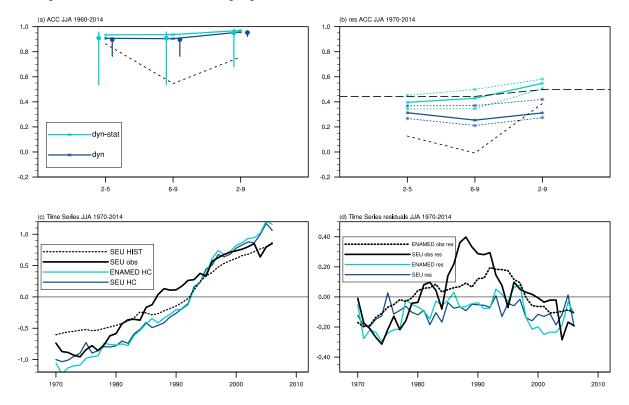
**Figure 4.** (a) Residual ACC for summer (JJA) temperature, based on dynamicalstatistical predictions using spring (MAM) ENAMED SST. (b) Difference of this dynstat residual ACC to the dynamical residual ACC shown in Fig. 1d. Stippling indicates significance at the 5% level, based on 1000 bootstraps. Outlines indicate the SEU region.

find significant residual skill that is robust to a leave-one year-out cross validation. This analysis highlights the value of the dyn-stat model developed here to achieve robustly significant skill 2-9 years into the future.

A look at the underlying time series of these analyses (Figs. 5c and d) illustrates the nuances that yield the skill improvement described above. On the full time series, the dyn-stat and dynamically predicted SEU summer temperature variations are very similar, which explains the nearly indistinguishable full ACC between the two (Fig. 5c). A similar impression arises for the predicted residuals (Fig. 5d), due to the relationship between the two indices in their unforced variability described above. The dyn-stat model reproduces the observed low-frequency cold-warm-cold variations of unforced SEU summer SAT better than the dynamical prediction does, which explains the elevated skill in dyn-stat. This confirms our hypothesis from the observed time series (cf. Fig. 3) that the ENAMED SST index mainly captures low-frequency changes in unforced summer SEU SAT while the teleconnections are not well reproduced in the dynamical hindcasts. This highlights the importance of temporal low-pass filtering to achieve skillful predictions of unforced European summer temperature.

#### 5. Discussion and Conclusions

Analyzing a MME of DCPP simulations, we have shown that these simulations show high skill for predicting European summer temperature. This can be attributed to skillful historical simulations representing the forced response. As a result, DCPP simulations show low skill at predicting decadal unforced (residual) European summer temperature variations beyond the forced response. In other words, the role of forcing for predictability of decadal variations of European summer temperature appears to be larger than previously thought (Smith *et al* 2019). Based on observed



non peer-reviewed EarthArXiv preprint submitted to Environmental Research Letters11

Figure 5. ACC (y-axis) for (a) the full and (b) the residual summer (JJA) SEU temperature signal across lead time averages (x-axis). The dynamical model is shown in blue and the dyn-stat model based on spring (MAM) ENAMED SST predictions in cyan. Skill of the historical models (vertical line) and the historical MME mean (dots) is shown. The dashed line in (a) shows persistence skill as a benchmark, as do the short dashes in (b). Long dashes in (b) indicate the 5% significance threshold, esimated based on bootstrapping a dummy time series with similar characteristics as the observations 1000 times with replacement. Colored dashes in (b) denote maximum and minimum skill of a leave-one-out cross validation skill analysis, where each individual year was left out of the skill calculation once to highlight the importance of individual years for the diagnosed skill. (c) and (d) show the time series corresponding to lead years 2-9 in (a) and (b), respectively. The solid black line shows residual SEU observations, the dashed line in (d) shows the observed residual ENAMED index, and the dashed line in (c) indicates the forced component of SEU summer temperature based on the multi-model mean of the historical simulations.

teleconnections between spring ENAMED SST and summer SEU SAT, we present a dynamical-statistical approach to overcome the issue of limited residual skill over Europe. The dyn-stat model beats the HC ensemble as well as persistence at predicting decadal variations of SEU summer temperature.

In CMIP6, the skill of both initialised (HC) and non-initialised (HIST) decadal predictions of summer SAT are comparable, and improved compared to CMIP5 (Smith *et al* 2019, e.g.). However, the strength of the external forcing appears to mitigate the potential for additional skill to arise from initialisation more strongly in CMIP6 than it used to be the case in CMIP5 (Smith *et al* 2019). This is probably related to improved model response to forcing in CMIP6 compared to CMIP5 (Borchert *et al* 2021). As a result, we find barely significant residual ACC for European summer temperature in CMIP6. Based on our dyn-stat model results, this may be caused by underestimated teleconnection between ENAMED SST and SEU SAT in models, either due to structural deficiencies in models or due to shock from the initialization procedure. The problem of underestimation of atmospheric signals is expmplified by the amount of summer SAT variance that is explained by spring SST: at lead years 2-9, the unforced ENAMED index explains 28% of variance of the SEU index (based on  $ACC^2$ ) in HC simulations, while the same calculation in observations yields a value 50%. This, as well as the low amplitude in predicted indices presented in this study is likely related to the general underestimation of decadal climatic signals in climate models, known as the signal-to-noise problem (Smith *et al* 2020). As such, improving the response of atmospheric models to oceanic variability is crucial to improved skill in dynamical predictions at least to the level demonstrated by our dyn-stat model.

The timeseries of residual SEU summer temperature after 1970 (cf. Fig 3b) is reminiscent of the winter NAO low-frequency time series (Smith *et al* 2020, their figure 2), which might be related to the SST pattern that characterizes the Atlantic Multidecadal Variability (AMV) (Sutton & Hodson 2005, Klavans *et al* 2019). There is evidence that these two indices are not independent, and indeed that a AMV-like SST pattern is forced by fluctuations of the winter NAO (Klavans *et al* 2019, Oelsmann *et al* 2020). There might therefore be a potential role of the NAO in driving recent unforced summer temperature variations in the SEU region (Sutton & Hodson 2005). The ENAMED SST index representing the low-frequency part of SEU variations (cf. Fig. 3b) fits this narrative. It is thus possible that NAO plays a role in modulating the ENAMED SST that is related to SEU summer temperature as described here, probably through an impact on SST that persists into later seasons.

Our findings are robust to the use of different seasonal lead time between SST and summer SAT (e.g. using SST in preceding winter or simultaneous summer; not shown), illustrating the broad influence of ENAMED SST on SEU summer SAT. Spring does, however, shows larger residual SST predicion skill compared to the other seasons (not shown), which is why we here concentrate on spring SST as predictor of European summer temperature.

The dyn-stat model used here is kept very simple for the sake of easy interpretability. There are more complex options, such as EOF-based models (Wu *et al* 2019a) or multivariate regression models (Simpson *et al* 2019). Considering more complex processes or SST dipoles thus holds the potential to increase the skill found in the dyn-stat model here even further; the skill estimates shown in this study are a lower bound on expectable skill in that sense. Nevertheless, we find limited potential for SST dipoles to be used in the framework presented here. The most promising negative pole of a spring SST dipole would be a region between Iceland and Scotland (cf. Figs. 2a and b), but the exact region of SST variability that influences SEU SAT is largely not predictable, inhibiting the use of this particular dipole for skillful dyn-stat predictions (not shown).

A general shortcoming of the residual approach is that it includes the impact of volcanic eruptions in the forced response, although eruptions would probably benefit the skill of initialized predictions in a forecast setting. The HIST simulations used in residual calculation include the effect of volcanic forcing, which would not be known in forecasts of the future. Volcanoes, however, appear to be particularly important for decadal climate predictions in the North Atlantic region (Hermanson *et al* 2020, Borchert *et al* 2021). For a more nuanced assessment of the value of initialization, only greenhouse gas and anthropogenic aerosol forcings – as used in climate projections – should therefore be used to calculate residuals in hindcast studies. We do not do this here because the current protocol for hindcast initialization is also unfit for a hindcast assessment fully consistent with forecasts, in that the information of volcanic eruptions is included in hindcast forcing terms at the exact time of the eruption and not (as would be the case for a forecast) at the next initialization time after the eruption.

Our work highlights the importance of external forcing for the capability of decadal prediction systems to predict European summer temperature. Invoking links to predictable unforced SST, however, the resulting limited skill for internal summer temperature variations can be overcome to some extent, emphasizing the importance of skillful initialization of SST prediction to predict climate over land. Our results thus provide hope for skillful predictions of European summer temperature variations in future modeling systems when the representation of teleconnections is improved.

## Acknowledgments

The authors acknowledge the World Climate Research Programme, which, through its Working Group on Coupled Modelling, coordinated and promoted CMIP6. The authors thank the climate modeling groups (listed in Table S1) for producing and making available their model output, the Earth System Grid Federation (ESGF) for archiving the data and providing access, and the multiple funding agencies who support CMIP6 and ESGF. LFB, DJB, DS, GS and JM were supported by the EUCP project funded by the European Union's Horizon2020 programme, Grant Agreement number 776613. JM and DS were also supported by the H2020 Blue-Action project, Grant Agreement number 727852. MBM was supported by the H2020 EPICE project, Grant Agreement number 789445. LFB and MBM received additional support from the ANR-TREMPLIN ERC project HARMONY, Grant Agreement number ANR-20-ERC9-0001. VK acknowledges financial support through SPECS. LFB especially thanks Johanna Baehr for the warm welcome to her group in the difficult times of COVID-19. HadISST and HadCRU data were obtained from https://www.metoffice.gov.uk/hadobs and are (C) British Crown Copyright, Met Office, 2021, provided under a Non-Commercial Government Licence http://www.nationalarchives.gov.uk/doc/non-commercial-governmentlicence/version/2/.

#### References

Andrews M B, Ridley J K, Wood R A, Andrews T, Blockley E W, Booth B, Burke E, Dittus A J, Florek P, Gray L J, Haddad S, Hardiman S C, Hermanson L, Hodson D, Hogan E, Jones G S, Knight J R, Kuhlbrodt T, Misios S, Mizielinski M S, Ringer M A, Robson J & Sutton R T 2020 Historical Simulations With HadGEM3-GC3.1 for CMIP6 Journal of Advances in Modeling Earth Systems 12(6), e2019MS001995.

URL: https://agupubs.onlinelibrary.wiley.com/doi/abs/10.1029/2019MS001995

- Årthun M, Eldevik T, Viste E, Drange H, Furevik T, Johnson H L & Keenlyside N S 2017 Skillful prediction of northern climate provided by the ocean *Nature Communications* 8, 15875.
- Athanasiadis P J, Yeager S, Kwon Y O, Bellucci A, Smith D W & Tibaldi S 2020 Decadal predictability of North Atlantic blocking and the NAO npj Climate and Atmospheric Science 3(1), 1–10. URL: https://www.nature.com/articles/s41612-020-0120-6
- Bethke I, Wang Y, Counillon F, Keenlyside N, Kimmritz M, Fransner F, Samuelsen A, Langehaug H, Svendsen L, Chiu P G, Passos L, Bentsen M, Guo C, Gupta A, Tjiputra J, Kirkevig A, Olivié D, Seland O, Solsvik Vegane J, Fan Y & Eldevik T 2021 NorCPM1 and its contribution to CMIP6 DCPP Geoscientific Model Development Discussions pp. 1–84. URL: https://gmd.copernicus.org/preprints/gmd-2021-91/
- Bilbao R, Wild S, Ortega P, Acosta-Navarro J, Arsouze T, Bretonnière P A, Caron L P, Castrillo M, Cruz-García R, Cvijanovic I, Doblas-Reyes F J, Donat M, Dutra E, Echevarría P, Ho A C, Loosveldt-Tomas S, Moreno-Chamarro E, Pérez-Zanon N, Ramos A, Ruprich-Robert Y, Sicardi V, Tourigny E & Vegas-Regidor J 2021 Assessment of a full-field initialized decadal climate prediction system with the CMIP6 version of EC-Earth *Earth System Dynamics* 12(1), 173– 196.

**URL:** *https://esd.copernicus.org/articles/12/173/2021/* 

Boer G J, Smith D M, Cassou C, Doblas-Reyes F, Danabasoglu G, Kirtman B, Kushnir Y, Kimoto M, Meehl G A, Msadek R, Mueller W A, Taylor K E, Zwiers F, Rixen M, Ruprich-Robert Y & Eade R 2016 The Decadal Climate Prediction Project (DCPP) contribution to CMIP6 Geoscientific Model Development 9(10), 3751–3777.

URL: https://www.geosci-model-dev.net/9/3751/2016/

Borchert L F, Menary M B, Swingedouw D, Sgubin G, Hermanson L & Mignot J 2021 Improved Decadal Predictions of North Atlantic Subpolar Gyre SST in CMIP6 Geophysical Research Letters 48(3), e2020GL091307.

URL: https://agupubs.onlinelibrary.wiley.com/doi/abs/10.1029/2020GL091307

Borchert L F, Müller W A & Baehr J 2018 Atlantic Ocean Heat Transport Influences Interannual-to-Decadal Surface Temperature Predictability in the North Atlantic Region Journal of Climate 31(17), 6763–6782.

**URL:** https://journals.ametsoc.org/doi/10.1175/JCLI-D-17-0734.1

Borchert L F, Pohlmann H, Baehr J, Neddermann N C, Suarez-Gutierrez L & Müller W A 2019 Decadal Predictions of the Probability of Occurrence for Warm Summer Temperature Extremes Geophysical Research Letters 46(23), 14042–14051.

URL: https://agupubs.onlinelibrary.wiley.com/doi/abs/10.1029/2019GL085385

Boucher O, Servonnat J, Albright A L, Aumont O, Balkanski Y, Bastrikov V, Bekki S, Bonnet R, Bony S, Bopp L, Braconnot P, Brockmann P, Cadule P, Caubel A, Cheruy F, Codron F, Cozic A, Cugnet D, D'Andrea F, Davini P, Lavergne C d, Denvil S, Deshayes J, Devilliers M, Ducharne A, Dufresne J L, Dupont E, Éthé C, Fairhead L, Falletti L, Flavoni S, Foujols M A, Gardoll S, Gastineau G, Ghattas J, Grandpeix J Y, Guenet B, Guez, E. L, Guilyardi E, Guimberteau M, Hauglustaine D, Hourdin F, Idelkadi A, Joussaume S, Kageyama M, Khodri M, Krinner G, Lebas N, Levavasseur G, Lévy C, Li L, Lott F, Lurton T, Luyssaert S, Madec G, Madeleine J B, Maignan F, Marchand M, Marti O, Mellul L, Meurdesoif Y, Mignot J, Musat I, Ottlé C, Peylin P, Planton Y, Polcher J, Rio C, Rochetin N, Rousset C, Sepulchre P, Sima A, Swingedouw

D, Thiéblemont R, Traore A K, Vancoppenolle M, Vial J, Vialard J, Viovy N & Vuichard N 2020 Presentation and Evaluation of the IPSL-CM6A-LR Climate Model *Journal of Advances in Modeling Earth Systems* **12**(7), e2019MS002010.

URL: https://agupubs.onlinelibrary.wiley.com/doi/abs/10.1029/2019MS002010

Branstator G & Teng H 2012 Potential impact of initialization on decadal predictions as assessed for CMIP5 models *Geophysical Research Letters* **39**(12).

URL: https://agupubs.onlinelibrary.wiley.com/doi/abs/10.1029/2012GL051974

Cao J, Wang B, Yang Y M, Ma L, Li J, Sun B, Bao Y, He J, Zhou X & Wu L 2018 The NUIST Earth System Model (NESM) version 3: description and preliminary evaluation Geoscientific Model Development 11(7), 2975–2993.

URL: https://gmd.copernicus.org/articles/11/2975/2018/

Danabasoglu G, Lamarque J F, Bacmeister J, Bailey D A, DuVivier A K, Edwards J, Emmons L K, Fasullo J, Garcia R, Gettelman A, Hannay C, Holland M M, Large W G, Lauritzen P H, Lawrence D M, Lenaerts J T M, Lindsay K, Lipscomb W H, Mills M J, Neale R, Oleson K W, Otto-Bliesner B, Phillips A S, Sacks W, Tilmes S, Kampenhout L v, Vertenstein M, Bertini A, Dennis J, Deser C, Fischer C, Fox-Kemper B, Kay J E, Kinnison D, Kushner P J, Larson V E, Long M C, Mickelson S, Moore J K, Nienhouse E, Polvani L, Rasch P J & Strand W G 2020 The Community Earth System Model Version 2 (CESM2) Journal of Advances in Modeling Earth Systems 12(2), e2019MS001916.

URL: https://agupubs.onlinelibrary.wiley.com/doi/abs/10.1029/2019MS001916

Doblas-Reyes F J, Andreu-Burillo I, Chikamoto Y, García-Serrano J, Guemas V, Kimoto M, Mochizuki T, Rodrigues L R L & Oldenborgh G J v 2013 Initialized near-term regional climate change prediction Nature Communications 4, 1715.

**URL:** https://www.nature.com/articles/ncomms2704

- Döscher R, Acosta M, Alessandri A, Anthoni P, Arneth A, Arsouze T, Bergmann T, Bernadello R, Bousetta S, Caron L P, Carver G, Castrillo M, Catalano F, Cvijanovic I, Davini P, Dekker E, Doblas-Reyes F J, Docquier D, Echevarria P, Fladrich U, Fuentes-Franco R, Gröger M, v. Hardenberg J, Hieronymus J, Karami M P, Keskinen J P, Koenigk T, Makkonen R, Massonnet F, Ménégoz M, Miller P A, Moreno-Chamarro E, Nieradzik L, van Noije T, Nolan P, O'Donnell D, Ollinaho P, van den Oord G, Ortega P, Prims O T, Ramos A, Reerink T, Rousset C, Ruprich-Robert Y, Le Sager P, Schmith T, Schrödner R, Serva F, Sicardi V, Sloth Madsen M, Smith B, Tian T, Tourigny E, Uotila P, Vancoppenolle M, Wang S, Wårlind D, Willén U, Wyser K, Yang S, Yepes-Arbós X & Zhang Q 2021 The EC-Earth3 Earth System Model for the Climate Model Intercomparison Project 6 Geoscientific Model Development Discussions pp. 1–90.
  URL: https://gmd.copernicus.org/preprints/gmd-2020-446/
- Eyring V, Bony S, Meehl G A, Senior C A, Stevens B, Stouffer R J & Taylor K E 2016 Overview of the Coupled Model Intercomparison Project Phase 6 (CMIP6) experimental design and organization Geoscientific Model Development 9(5), 1937–1958.

URL: https://gmd.copernicus.org/articles/9/1937/2016/gmd-9-1937-2016.html

- Feldmann H, Pinto J G, Laube N, Uhlig M, Moemken J, Pasternack A, Früh B, Pohlmann H & Kottmeier C 2019 Skill and added value of the MiKlip regional decadal prediction system for temperature over Europe Tellus A: Dynamic Meteorology and Oceanography 71(1), 1618678. URL: https://www.tandfonline.com/doi/full/10.1080/16000870.2019.1618678
- Gastineau G & Frankignoul C 2015 Influence of the North Atlantic SST Variability on the Atmospheric Circulation during the Twentieth Century Journal of Climate 28(4), 1396–1416. URL: https://journals.ametsoc.org/view/journals/clim/28/4/jcli-d-14-00424.1.xml
- Goddard L, Kumar A, Solomon A, Smith D, Boer G, Gonzalez P, Kharin V, Merryfield W, Deser C, Mason S J, Kirtman B P, Msadek R, Sutton R, Hawkins E, Fricker T, Hegerl G, Ferro C A T, Stephenson D B, Meehl G A, Stockdale T, Burgman R, Greene A M, Kushnir Y, Newman M, Carton J, Fukumori I & Delworth T 2013 A verification framework for interannual-to-decadal predictions experiments *Climate Dynamics* 40(1), 245–272.

URL: https://doi.org/10.1007/s00382-012-1481-2

Golaz J C, Caldwell P M, Roekel L P V, Petersen M R, Tang Q, Wolfe J D, Abeshu G, Anantharaj V, Asay-Davis X S, Bader D C, Baldwin S A, Bisht G, Bogenschutz P A, Branstetter M, Brunke M A, Brus S R, Burrows S M, Cameron-Smith P J, Donahue A S, Deakin M, Easter R C, Evans K J, Feng Y, Flanner M, Foucar J G, Fyke J G, Griffin B M, Hannay C, Harrop B E, Hoffman M J, Hunke E C, Jacob R L, Jacobsen D W, Jeffery N, Jones P W, Keen N D, Klein S A, Larson V E, Leung L R, Li H Y, Lin W, Lipscomb W H, Ma P L, Mahajan S, Maltrud M E, Mametjanov A, McClean J L, McCoy R B, Neale R B, Price S F, Qian Y, Rasch P J, Eyre J E J R, Riley W J, Ringler T D, Roberts A F, Roesler E L, Salinger A G, Shaheen Z, Shi X, Singh B, Tang J, Taylor M A, Thornton P E, Turner A K, Veneziani M, Wan H, Wang H, Wang S, Williams D N, Wolfram P J, Worley P H, Xie S, Yang Y, Yoon J H, Zelinka M D, Zender C S, Zeng X, Zhang C, Zhang K, Zhang Y, Zheng X, Zhou T & Zhu Q 2019 The DOE E3SM Coupled Model Version 1: Overview and Evaluation at Standard Resolution Journal of Advances in Modeling Earth Systems 11(7), 2089–2129.

URL: https://agupubs.onlinelibrary.wiley.com/doi/abs/10.1029/2018MS001603

- Hanlon H M, Hegerl G C, Tett S F B & Smith D M 2013 Can a Decadal Forecasting System Predict Temperature Extreme Indices? Journal of Climate 26(11), 3728–3744. URL: https://journals.ametsoc.org/view/journals/clim/26/11/jcli-d-12-00512.1.xml
- He B, Bao Q, Wang X, Zhou L, Wu X, Liu Y, Wu G, Chen K, He S, Hu W, Li J, Li J, Nian G, Wang L, Yang J, Zhang M & Zhang X 2019 CAS FGOALS-f3-L Model Datasets for CMIP6 Historical Atmospheric Model Intercomparison Project Simulation Advances in Atmospheric Sciences 36(8), 771–778.

**URL:** https://doi.org/10.1007/s00376-019-9027-8

Hegerl G C, Ballinger A P, Booth B, Borchert L F, Brunner L, Donat M, Doblas-Reyes F, Harris G, Lowe J, Mahmood R, Mignot J, Murphy J, Swingedouw D & Weisheimer A 2021 Towards consistent observational constraints in climate predictions and projections *Frontiers in Climate* 3.

URL: https://www.frontiersin.org/articles/10.3389/fclim.2021.678109/abstract

- Held I M, Guo H, Adcroft A, Dunne J P, Horowitz L W, Krasting J, Shevliakova E, Winton M, Zhao M, Bushuk M, Wittenberg A T, Wyman B, Xiang B, Zhang R, Anderson W, Balaji V, Donner L, Dunne K, Durachta J, Gauthier P P G, Ginoux P, Golaz J C, Griffies S M, Hallberg R, Harris L, Harrison M, Hurlin W, John J, Lin P, Lin S J, Malyshev S, Menzel R, Milly P C D, Ming Y, Naik V, Paynter D, Paulot F, Rammaswamy V, Reichl B, Robinson T, Rosati A, Seman C, Silvers L G, Underwood S & Zadeh N 2019 Structure and Performance of GFDL's CM4.0 Climate Model Journal of Advances in Modeling Earth Systems 11(11), 3691–3727. URL: https://agupubs.onlinelibrary.wiley.com/doi/abs/10.1029/2019MS001829
- Hermanson L, Bilbao R, Dunstone N, Ménégoz M, Ortega P, Pohlmann H, Robson J I, Smith D M, Strand G, Timmreck C, Yeager S & Danabasoglu G 2020 Robust Multiyear Climate Impacts of Volcanic Eruptions in Decadal Prediction Systems Journal of Geophysical Research: Atmospheres 125(9), e2019JD031739.

URL: https://agupubs.onlinelibrary.wiley.com/doi/abs/10.1029/2019JD031739

Hersbach H, Bell B, Berrisford P, Hirahara S, Horányi A, Muñoz-Sabater J, Nicolas J, Peubey C, Radu R, Schepers D, Simmons A, Soci C, Abdalla S, Abellan X, Balsamo G, Bechtold P, Biavati G, Bidlot J, Bonavita M, Chiara G D, Dahlgren P, Dee D, Diamantakis M, Dragani R, Flemming J, Forbes R, Fuentes M, Geer A, Haimberger L, Healy S, Hogan R J, Hólm E, Janisková M, Keeley S, Laloyaux P, Lopez P, Lupu C, Radnoti G, Rosnay P d, Rozum I, Vamborg F, Villaume S & Thépaut J N 2020 The ERA5 global reanalysis *Quarterly Journal of the Royal Meteorological Society* 146(730), 1999–2049.

URL: https://rmets.onlinelibrary.wiley.com/doi/abs/10.1002/qj.3803

Kataoka T, Tatebe H, Koyama H, Mochizuki T, Ogochi K, Naoe H, Imada Y, Shiogama H, Kimoto M & Watanabe M 2020 Seasonal to Decadal Predictions With MIROC6: Description and Basic

Evaluation Journal of Advances in Modeling Earth Systems **12**(12), e2019MS002035. **URL:** https://aqupubs.onlinelibrary.wiley.com/doi/abs/10.1029/2019MS002035

- Keenlyside N S, Latif M, Jungclaus J, Kornblueh L & Roeckner E 2008 Advancing decadal-scale climate prediction in the North Atlantic sector Nature 453(7191), 84–88. URL: https://www.nature.com/articles/nature06921
- Kelley M, Schmidt G A, Nazarenko L S, Bauer S E, Ruedy R, Russell G L, Ackerman A S, Aleinov I, Bauer M, Bleck R, Canuto V, Cesana G, Cheng Y, Clune T L, Cook B I, Cruz C A, Genio A D D, Elsaesser G S, Faluvegi G, Kiang N Y, Kim D, Lacis A A, Leboissetier A, LeGrande A N, Lo K K, Marshall J, Matthews E E, McDermid S, Mezuman K, Miller R L, Murray L T, Oinas V, Orbe C, García-Pando C P, Perlwitz J P, Puma M J, Rind D, Romanou A, Shindell D T, Sun S, Tausnev N, Tsigaridis K, Tselioudis G, Weng E, Wu J & Yao M S 2020 GISS-E2.1: Configurations and Climatology *Journal of Advances in Modeling Earth Systems* 12(8), e2019MS002025.

URL: https://agupubs.onlinelibrary.wiley.com/doi/abs/10.1029/2019MS002025

Klavans J M, Clement A C & Cane M A 2019 Variable External Forcing Obscures the Weak Relationship between the NAO and North Atlantic Multidecadal SST Variability Journal of Climate 32(13), 3847–3864.

URL: https://journals.ametsoc.org/view/journals/clim/32/13/jcli-d-18-0409.1.xml

Lehner F, Deser C, Maher N, Marotzke J, Fischer E M, Brunner L, Knutti R & Hawkins E 2020 Partitioning climate projection uncertainty with multiple large ensembles and CMIP5/6 Earth System Dynamics 11(2), 491–508.

**URL:** *https://esd.copernicus.org/articles/11/491/2020/* 

- Li L, Yu Y, Tang Y, Lin P, Xie J, Song M, Dong L, Zhou T, Liu L, Wang L, Pu Y, Chen X, Chen L, Xie Z, Liu H, Zhang L, Huang X, Feng T, Zheng W, Xia K, Liu H, Liu J, Wang Y, Wang L, Jia B, Xie F, Wang B, Zhao S, Yu Z, Zhao B & Wei J 2020 The Flexible Global Ocean-Atmosphere-Land System Model Grid-Point Version 3 (FGOALS-g3): Description and Evaluation Journal of Advances in Modeling Earth Systems 12(9), e2019MS002012.
  URL: https://aqupubs.onlinelibrary.wiley.com/doi/abs/10.1029/2019MS002012
- Liu Y, Donat M G, Rust H W, Alexander L V & England M H 2019 Decadal predictability of temperature and precipitation means and extremes in a perfect-model experiment *Climate Dynamics* 53(7), 3711–3729.
  - **URL:** https://doi.org/10.1007/s00382-019-04734-z
- Maher N, Lehner F & Marotzke J 2020 Quantifying the role of internal variability in the temperature we expect to observe in the coming decades *Environmental Research Letters* 15(5), 054014. URL: https://iopscience.iop.org/article/10.1088/1748-9326/ab7d02
- Mann M E, Steinman B A & Miller S K 2014 On forced temperature changes, internal variability, and the AMO Geophysical Research Letters 41(9), 3211–3219. URL: https://agupubs.onlinelibrary.wiley.com/doi/abs/10.1002/2014GL059233
- Marotzke J, Müller W A, Vamborg F S E, Becker P, Cubasch U, Feldmann H, Kaspar F, Kottmeier C, Marini C, Polkova I, Prömmel K, Rust H W, Stammer D, Ulbrich U, Kadow C, Köhl A, Kröger J, Kruschke T, Pinto J G, Pohlmann H, Reyers M, Schröder M, Sienz F, Timmreck C & Ziese M 2016 MiKlip: A National Research Project on Decadal Climate Prediction Bulletin of the American Meteorological Society 97(12), 2379–2394.
  URL: https://journals.ametsoc.org/doi/10.1175/BAMS-D-15-00184.1
- Matei D, Pohlmann H, Jungclaus J, Müller W, Haak H & Marotzke J 2012 Two Tales of Initializing Decadal Climate Prediction Experiments with the ECHAM5/MPI-OM Model Journal of Climate 25(24), 8502–8523.

**URL:** https://journals.ametsoc.org/doi/10.1175/JCLI-D-11-00633.1

Mauritsen T, Bader J, Becker T, Behrens J, Bittner M, Brokopf R, Brovkin V, Claussen M, Crueger T, Esch M, Fast I, Fiedler S, Fläschner D, Gayler V, Giorgetta M, Goll D S, Haak H, Hagemann S, Hedemann C, Hohenegger C, Ilyina T, Jahns T, Jimenéz-de-la-Cuesta D, Jungclaus J, Kleinen T, Kloster S, Kracher D, Kinne S, Kleberg D, Lasslop G, Kornblueh L, Marotzke J, Matei D, Meraner K, Mikolajewicz U, Modali K, Möbis B, Müller W A, Nabel J E M S, Nam C C W, Notz D, Nyawira S S, Paulsen H, Peters K, Pincus R, Pohlmann H, Pongratz J, Popp M, Raddatz T J, Rast S, Redler R, Reick C H, Rohrschneider T, Schemann V, Schmidt H, Schnur R, Schulzweida U, Six K D, Stein L, Stemmler I, Stevens B, Storch J S v, Tian F, Voigt A, Vrese P, Wieners K H, Wilkenskjeld S, Winkler A & Roeckner E 2019 Developments in the MPI-M Earth System Model version 1.2 (MPI-ESM1.2) and Its Response to Increasing CO2 *Journal of Advances in Modeling Earth Systems* **11**(4), 998–1038.

URL: https://agupubs.onlinelibrary.wiley.com/doi/abs/10.1029/2018MS001400

- Meehl G A, Richter J H, Teng H, Capotondi A, Cobb K, Doblas-Reyes F, Donat M G, England M H, Fyfe J C, Han W, Kim H, Kirtman B P, Kushnir Y, Lovenduski N S, Mann M E, Merryfield W J, Nieves V, Pegion K, Rosenbloom N, Sanchez S C, Scaife A A, Smith D, Subramanian A C, Sun L, Thompson D, Ummenhofer C C & Xie S P 2021 Initialized Earth System prediction from subseasonal to decadal timescales Nature Reviews Earth & Environment pp. 1–18. URL: https://www.nature.com/articles/s43017-021-00155-x
- Merryfield W J, Baehr J, Batté L, Becker E J, Butler A H, Coelho C A S, Danabasoglu G, Dirmeyer P A, Doblas-Reyes F J, Domeisen D I V, Ferranti L, Ilynia T, Kumar A, Müller W A, Rixen M, Robertson A W, Smith D M, Takaya Y, Tuma M, Vitart F, White C J, Alvarez M S, Ardilouze C, Attard H, Baggett C, Balmaseda M A, Beraki A F, Bhattacharjee P S, Bilbao R, Andrade F M d, DeFlorio M J, Díaz L B, Ehsan M A, Fragkoulidis G, Grainger S, Green B W, Hell M C, Infanti J M, Isensee K, Kataoka T, Kirtman B P, Klingaman N P, Lee J Y, Mayer K, McKay R, Mecking J V, Miller D E, Neddermann N, Ng C H J, Ossó A, Pankatz K, Peatman S, Pegion K, Perlwitz J, Recalde-Coronel G C, Reintges A, Renkl C, Solaraju-Murali B, Spring A, Stan C, Sun Y Q, Tozer C R, Vigaud N, Woolnough S & Yeager S 2020 Current and Emerging Developments in Subseasonal to Decadal Prediction *Bulletin of the American Meteorological Society* 101(6), E869–E896.

**URL:** https://journals.ametsoc.org/view/journals/bams/101/6/bamsD190037.xml

Mignot J, García-Serrano J, Swingedouw D, Germe A, Nguyen S, Ortega P, Guilyardi E & Ray S 2016 Decadal prediction skill in the ocean with surface nudging in the IPSL-CM5A-LR climate model *Climate Dynamics* 47(3), 1225–1246.

**URL:** https://doi.org/10.1007/s00382-015-2898-1

Morice C P, Kennedy J J, Rayner N A, Winn J P, Hogan E, Killick R E, Dunn R J H, Osborn T J, Jones P D & Simpson I R 2021 An Updated Assessment of Near-Surface Temperature Change From 1850: The HadCRUT5 Data Set Journal of Geophysical Research: Atmospheres 126(3), e2019JD032361.

URL: https://agupubs.onlinelibrary.wiley.com/doi/abs/10.1029/2019JD032361

- Müller W A, Baehr J, Haak H, Jungclaus J H, Kröger J, Matei D, Notz D, Pohlmann H, Storch J S v & Marotzke J 2012 Forecast skill of multi-year seasonal means in the decadal prediction system of the Max Planck Institute for Meteorology Geophysical Research Letters 39(22). URL: https://aqupubs.onlinelibrary.wiley.com/doi/abs/10.1029/2012GL053326
- Müller W A, Jungclaus J H, Mauritsen T, Baehr J, Bittner M, Budich R, Bunzel F, Esch M, Ghosh R, Haak H, Ilyina T, Kleine T, Kornblueh L, Li H, Modali K, Notz D, Pohlmann H, Roeckner E, Stemmler I, Tian F & Marotzke J 2018 A Higher-resolution Version of the Max Planck Institute Earth System Model (MPI-ESM1.2-HR) Journal of Advances in Modeling Earth Systems 10(7), 1383–1413.

URL: https://agupubs.onlinelibrary.wiley.com/doi/abs/10.1029/2017MS001217

Oelsmann J, Borchert L, Hand R, Baehr J & Jungclaus J H 2020 Linking Ocean Forcing and Atmospheric Interactions to Atlantic Multidecadal Variability in MPI-ESM1.2 Geophysical Research Letters 47(10), e2020GL087259.

URL: https://agupubs.onlinelibrary.wiley.com/doi/abs/10.1029/2020GL087259 Pohlmann H, Müller W A, Bittner M, Hettrich S, Modali K, Pankatz K & Marotzke J 2019 Realistic

Quasi-Biennial Oscillation Variability in Historical and Decadal Hindcast Simulations Using CMIP6 Forcing *Geophysical Research Letters* **46**(23), 14118–14125.

URL: https://agupubs.onlinelibrary.wiley.com/doi/abs/10.1029/2019GL084878

- Qasmi S, Cassou C & Boé J 2017 Teleconnection Between Atlantic Multidecadal Variability and European Temperature: Diversity and Evaluation of the Coupled Model Intercomparison Project Phase 5 Models Geophysical Research Letters 44(21), 11,140–11,149.
   URL: https://aqupubs.onlinelibrary.wiley.com/doi/abs/10.1002/2017GL074886
- Rayner N A, Parker D E, Horton E B, Folland C K, Alexander L V, Rowell D P, Kent E C & Kaplan A 2003 Global analyses of sea surface temperature, sea ice, and night marine air temperature since the late nineteenth century Journal of Geophysical Research: Atmospheres 108(D14). URL: https://aqupubs.onlinelibrary.wiley.com/doi/abs/10.1029/2002JD002670
- Reintges A, Latif M, Bordbar M H & Park W 2020 Wind Stress-Induced Multiyear Predictability of Annual Extratropical North Atlantic Sea Surface Temperature Anomalies Geophysical Research Letters 47(14), e2020GL087031.

**URL:** https://agupubs.onlinelibrary.wiley.com/doi/abs/10.1029/2020GL087031

- Robson J I, Sutton R T & Smith D M 2012 Initialized decadal predictions of the rapid warming of the North Atlantic Ocean in the mid 1990s Geophysical Research Letters 39(19). URL: https://aqupubs.onlinelibrary.wiley.com/doi/abs/10.1029/2012GL053370
- Rong X Y, Li J, Chen H M, Xin Y F, Su J Z, Hua L J & Zhang Z Q 2019 Introduction of CAMS-CSM model and its participation in CMIP6 Advances in Climate Change Research 15(5), 540. URL: http://www.climatechange.cn/EN/10.12006/j.issn.1673-1719.2019.186
- Ruggieri P, Bellucci A, Nicolí D, Athanasiadis P J, Gualdi S, Cassou C, Castruccio F, Danabasoglu G, Davini P, Dunstone N, Eade R, Gastineau G, Harvey B, Hermanson L, Qasmi S, Ruprich-Robert Y, Sanchez-Gomez E, Smith D, Wild S & Zampieri M 2021 Atlantic Multidecadal Variability and North Atlantic Jet: A Multimodel View from the Decadal Climate Prediction Project Journal of Climate 34(1), 347–360.

**URL:** https://journals.ametsoc.org/view/journals/clim/34/1/JCLI-D-19-0981.1.xml

- Sahastrabuddhe R & Ghosh S 2021 Does statistical model perform at par with computationally expensive General Circulation Model for decadal prediction? *Environmental Research Letters*. URL: https://iopscience.iop.org/article/10.1088/1748-9326/abfeed
- Seland O, Bentsen M, Olivié D, Toniazzo T, Gjermundsen A, Graff L S, Debernard J B, Gupta A K, He Y C, Kirkevåg A, Schwinger J, Tjiputra J, Aas K S, Bethke I, Fan Y, Griesfeller J, Grini A, Guo C, Ilicak M, Karset I H H, Landgren O, Liakka J, Moseid K O, Nummelin A, Spensberger C, Tang H, Zhang Z, Heinze C, Iversen T & Schulz M 2020 Overview of the Norwegian Earth System Model (NorESM2) and key climate response of CMIP6 DECK, historical, and scenario simulations Geoscientific Model Development 13(12), 6165–6200. URL: https://gmd.copernicus.org/articles/13/6165/2020/
- Séférian R, Nabat P, Michou M, Saint-Martin D, Voldoire A, Colin J, Decharme B, Delire C, Berthet S, Chevallier M, Sénési S, Franchisteguy L, Vial J, Mallet M, Joetzjer E, Geoffroy O, Guérémy J F, Moine M P, Msadek R, Ribes A, Rocher M, Roehrig R, Salas-y-Mélia D, Sanchez E, Terray L, Valcke S, Waldman R, Aumont O, Bopp L, Deshayes J, Éthé C & Madec G 2019 Evaluation of CNRM Earth System Model, CNRM-ESM2-1: Role of Earth System Processes in Present-Day and Future Climate Journal of Advances in Modeling Earth Systems 11(12), 4182–4227. URL: https://agupubs.onlinelibrary.wiley.com/doi/abs/10.1029/2019MS001791
- Sellar A A, Jones C G, Mulcahy J P, Tang Y, Yool A, Wiltshire A, O'Connor F M, Stringer M, Hill R, Palmieri J, Woodward S, Mora L d, Kuhlbrodt T, Rumbold S T, Kelley D I, Ellis R, Johnson C E, Walton J, Abraham N L, Andrews M B, Andrews T, Archibald A T, Berthou S, Burke E, Blockley E, Carslaw K, Dalvi M, Edwards J, Folberth G A, Gedney N, Griffiths P T, Harper A B, Hendry M A, Hewitt A J, Johnson B, Jones A, Jones C D, Keeble J, Liddicoat S, Morgenstern O, Parker R J, Predoi V, Robertson E, Siahaan A, Smith R S, Swaminathan R, Woodhouse M T, Zeng G & Zerroukat M 2019 UKESM1: Description and Evaluation of the

U.K. Earth System Model Journal of Advances in Modeling Earth Systems 11(12), 4513–4558. URL: https://aqupubs.onlinelibrary.wiley.com/doi/abs/10.1029/2019MS001739

Semmler T, Danilov S, Gierz P, Goessling H F, Hegewald J, Hinrichs C, Koldunov N, Khosravi N, Mu L, Rackow T, Sein D V, Sidorenko D, Wang Q & Jung T 2020 Simulations for CMIP6 With the AWI Climate Model AWI-CM-1-1 Journal of Advances in Modeling Earth Systems 12(9), e2019MS002009.

URL: https://agupubs.onlinelibrary.wiley.com/doi/abs/10.1029/2019MS002009

- Sgubin G, Swingedouw D, Borchert L F, Menary M B, Noel T, Loukos H & Mignot J 2021 Systematic investigation of the skill opportunities in decadal temperature prediction over europe and potential implications for integrated applications under review at Climate Dynamics.
- Simpson I R, Deser C, McKinnon K A & Barnes E A 2018 Modeled and Observed Multidecadal Variability in the North Atlantic Jet Stream and Its Connection to Sea Surface Temperatures Journal of Climate 31(20), 8313–8338.

URL: https://journals.ametsoc.org/view/journals/clim/31/20/jcli-d-18-0168.1.xml

Simpson I R, Yeager S G, McKinnon K A & Deser C 2019 Decadal predictability of late winter precipitation in western Europe through an ocean-jet stream connection *Nature Geoscience* 12(8), 613–619.

URL: https://www.nature.com/articles/s41561-019-0391-x

Smith D M, Eade R, Scaife A A, Caron L P, Danabasoglu G, DelSole T M, Delworth T, Doblas-Reyes F J, Dunstone N J, Hermanson L, Kharin V, Kimoto M, Merryfield W J, Mochizuki T, Müller W A, Pohlmann H, Yeager S & Yang X 2019 Robust skill of decadal climate predictions npj Climate and Atmospheric Science 2(1), 1–10.

URL: https://www.nature.com/articles/s41612-019-0071-y

Smith D M, Scaife A A, Eade R, Athanasiadis P, Bellucci A, Bethke I, Bilbao R, Borchert L F, Caron L P, Counillon F, Danabasoglu G, Delworth T, Doblas-Reyes F J, Dunstone N J, Estella-Perez V, Flavoni S, Hermanson L, Keenlyside N, Kharin V, Kimoto M, Merryfield W J, Mignot J, Mochizuki T, Modali K, Monerie P A, Müller W A, Nicolí D, Ortega P, Pankatz K, Pohlmann H, Robson J, Ruggieri P, Sospedra-Alfonso R, Swingedouw D, Wang Y, Wild S, Yeager S, Yang X & Zhang L 2020 North Atlantic climate far more predictable than models imply *Nature* 583(7818), 796–800.

URL: https://www.nature.com/articles/s41586-020-2525-0

Solaraju-Murali B, Caron L P, Gonzalez-Reviriego N & Doblas-Reyes F J 2019 Multi-year prediction of European summer drought conditions for the agricultural sector *Environmental Research Letters* 14(12), 124014.

**URL:** *https://iopscience.iop.org/article/10.1088/1748-9326/ab5043* 

Song Z Y, Bao Y & Qiao F L 2019 Introduction of FIO-ESM v2.0 and its participation plan in CMIP6 experiments Advances in Climate Change Research 15(5), 558.

**URL:** http://www.climatechange.cn/EN/10.12006/j.issn.1673-1719.2019.033

Sutton R T & Hodson D L R 2005 Atlantic Ocean Forcing of North American and European Summer Climate Science 309(5731), 115–118.

**URL:** https://science.sciencemag.org/content/309/5731/115

- Swart N C, Cole J N S, Kharin V V, Lazare M, Scinocca J F, Gillett N P, Anstey J, Arora V, Christian J R, Hanna S, Jiao Y, Lee W G, Majaess F, Saenko O A, Seiler C, Seinen C, Shao A, Sigmond M, Solheim L, von Salzen K, Yang D & Winter B 2019 The Canadian Earth System Model version 5 (CanESM5.0.3) Geoscientific Model Development 12(11), 4823–4873. URL: https://gmd.copernicus.org/articles/12/4823/2019/
- Swingedouw D, Rodehacke C B, Behrens E, Menary M, Olsen S M, Gao Y, Mikolajewicz U, Mignot J & Biastoch A 2013 Decadal fingerprints of freshwater discharge around Greenland in a multimodel ensemble *Climate Dynamics* 41(3), 695–720.

URL: https://doi.org/10.1007/s00382-012-1479-9

Tandon N F & Kushner P J 2015 Does External Forcing Interfere with the AMOC's Influence on North

Atlantic Sea Surface Temperature? Journal of Climate **28**(16), 6309–6323.

 $\textbf{URL:}\ https://journals.ametsoc.org/view/journals/clim/28/16/jcli-d-14-00664.1.xml$ 

- Tatebe H, Ogura T, Nitta T, Komuro Y, Ogochi K, Takemura T, Sudo K, Sekiguchi M, Abe M, Saito F, Chikira M, Watanabe S, Mori M, Hirota N, Kawatani Y, Mochizuki T, Yoshimura K, Takata K, O'ishi R, Yamazaki D, Suzuki T, Kurogi M, Kataoka T, Watanabe M & Kimoto M 2019 Description and basic evaluation of simulated mean state, internal variability, and climate sensitivity in MIROC6 Geoscientific Model Development 12(7), 2727–2765. URL: https://gmd.copernicus.org/articles/12/2727/2019/
- Trenberth K E & Shea D J 2006 Atlantic hurricanes and natural variability in 2005 Geophysical Research Letters 33(12).

URL: https://agupubs.onlinelibrary.wiley.com/doi/abs/10.1029/2006GL026894

Voldoire A, Saint-Martin D, Sénési S, Decharme B, Alias A, Chevallier M, Colin J, Guérémy J F, Michou M, Moine M P, Nabat P, Roehrig R, Mélia D S y, Séférian R, Valcke S, Beau I, Belamari S, Berthet S, Cassou C, Cattiaux J, Deshayes J, Douville H, Ethé C, Franchistéguy L, Geoffroy O, Lévy C, Madec G, Meurdesoif Y, Msadek R, Ribes A, Sanchez-Gomez E, Terray L & Waldman R 2019 Evaluation of CMIP6 DECK Experiments With CNRM-CM6-1 Journal of Advances in Modeling Earth Systems 11(7), 2177–2213.

URL: https://agupubs.onlinelibrary.wiley.com/doi/abs/10.1029/2019MS001683

- Volodin E & Gritsun A 2018 Simulation of observed climate changes in 1850–2014 with climate model INM-CM5 Earth System Dynamics 9(4), 1235–1242. URL: https://esd.copernicus.org/articles/9/1235/2018/
- Wu B, Zhou T, Li C, Müller W A & Lin J 2019a Improved decadal prediction of Northern-Hemisphere summer land temperature *Climate Dynamics* 53(3), 1357–1369. URL: https://doi.org/10.1007/s00382-019-04658-8
- Wu T, Lu Y, Fang Y, Xin X, Li L, Li W, Jie W, Zhang J, Liu Y, Zhang L, Zhang F, Zhang Y, Wu F, Li J, Chu M, Wang Z, Shi X, Liu X, Wei M, Huang A, Zhang Y & Liu X 2019b The Beijing Climate Center Climate System Model (BCC-CSM): the main progress from CMIP5 to CMIP6 Geoscientific Model Development 12(4), 1573–1600.

URL: https://gmd.copernicus.org/articles/12/1573/2019/

Wu T, Zhang F, Zhang J, Jie W, Zhang Y, Wu F, Li L, Yan J, Liu X, Lu X, Tan H, Zhang L, Wang J & Hu A 2020 Beijing Climate Center Earth System Model version 1 (BCC-ESM1): model description and evaluation of aerosol simulations Geoscientific Model Development 13(3), 977–1005.

**URL:** https://gmd.copernicus.org/articles/13/977/2020/

Yeager S G, Danabasoglu G, Rosenbloom N A, Strand W, Bates S C, Meehl G A, Karspeck A R, Lindsay K, Long M C, Teng H & Lovenduski N S 2018 Predicting Near-Term Changes in the Earth System: A Large Ensemble of Initialized Decadal Prediction Simulations Using the Community Earth System Model Bulletin of the American Meteorological Society 99(9), 1867– 1886.

URL: https://journals.ametsoc.org/view/journals/bams/99/9/bams-d-17-0098.1.xml

- Yeager S G & Robson J I 2017 Recent Progress in Understanding and Predicting Atlantic Decadal Climate Variability Current Climate Change Reports 3(2), 112–127. URL: https://doi.org/10.1007/s40641-017-0064-z
- Yeager S, Karspeck A, Danabasoglu G, Tribbia J & Teng H 2012 A Decadal Prediction Case Study: Late Twentieth-Century North Atlantic Ocean Heat Content Journal of Climate **25**(15), 5173–5189.

URL: https://journals.ametsoc.org/doi/10.1175/JCLI-D-11-00595.1

Yukimoto S, Kawai H, Koshiro T, Oshima N, Yoshida K, Urakawa S, Tsujino H, Deushi M, Tanaka T, Hosaka M, Yabu S, Yoshimura H, Shindo E, Mizuta R, Obata A, Adachi Y & Ishii M 2019 The Meteorological Research Institute Earth System Model Version 2.0, MRI-ESM2.0: Description and Basic Evaluation of the Physical Component Journal of the Meteorological Society of Japan.

Ser. II advpub.

# Supplement

Prediction system	Ensemble size	Historical simulations	Ensemble size
		AWI-CM-1-1-MR (Semmler <i>et al</i> 2020)	5
		BCC-CSM2-MR (Wu et al 2019b)	3
		BCC-ESM1 (Wu et al 2020)	3
		CAMS-CSM1-0 (Rong et al 2019)	2
CanESM5	10	CanESM5 (Swart <i>et al</i> 2019)	10
CESM1-1-CAM5-CMIP5	ò		
(Yeager <i>et al</i> 2018)	10	CESM2 (Danabasoglu <i>et al</i> 2020)	10
		CNRM-CM6-1 (Voldoire <i>et al</i> 2019)	10
		CNRM-ESM2-1 (Séférian <i>et al</i> 2019)	10
		E3SM-1-0 (Golaz et al 2019)	5
EC-Earth3		``````````````````````````````````````	
(Bilbao et al 2021)	10	EC-Earth3 (Döscher <i>et al</i> 2021)	10
		FGOALS-f3-L (He <i>et al</i> 2019)	3
		FGOALS-g3 (Li et al 2020)	6
		FIO-ESM-2-0 (Song <i>et al</i> 2019)	3
		GFDL-CM4 (Held <i>et al</i> 2019)	1
		GISS-E2-1-G (Kelley et al 2020)	10
		GISS-E2-1-H (Kelley et al 2020)	10
		HadGEM3-GC31-LL (Andrews <i>et al</i> 2020)	4
HadGEM3-GC31-MM	10	HadGEM3-GC31-MM (Andrews et al 2020)	4
		INM-CM5-0 (Volodin & Gritsun 2018)	10
IPSL-CM6A-LR MIROC6	10	IPSL-CM6A-LR (Boucher <i>et al</i> 2020)	10
(Kataoka <i>et al</i> 2020)	10	MIROC6 (Tatebe <i>et al</i> 2019)	10
	-	MPI-ESM1.2-LR (Mauritsen <i>et al</i> 2019)	10
MPI-ESM1.2-HR			_ 0
(Pohlmann <i>et al</i> 2019)	10	MPI-ESM1.2-HR (Müller <i>et al</i> 2018)	10
		MRI-ESM2-0 (Yukimoto <i>et al</i> 2019)	5
NorCPM1	10	NorCPM1 (Bethke <i>et al</i> 2021)	10
	-	NorESM2-LM (Seland <i>et al</i> 2020)	3
		NESM3 (Cao $et al 2018$ )	5
		UKESM1-0-LL (Sellar <i>et al</i> 2019)	10

 Table 1. Model systems used in this study.

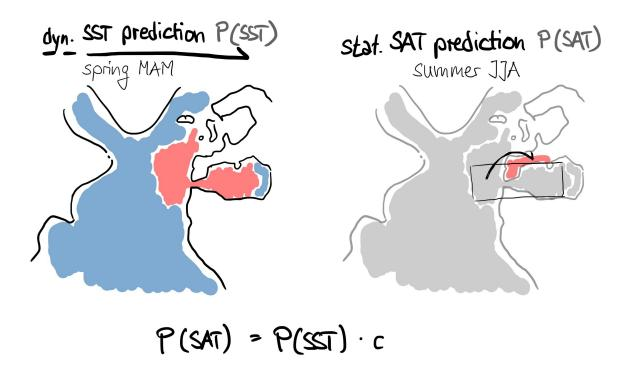


Figure 1. Scheme of the dyn-stat model used in this study. Dynamical decadal spring SST predictions drive a simple statistical model (noted at the bottom) to provide significant predictions of residual summer SAT predictions. The constant c is a scaling factor based on observed variance difference between SST and SAT variability.

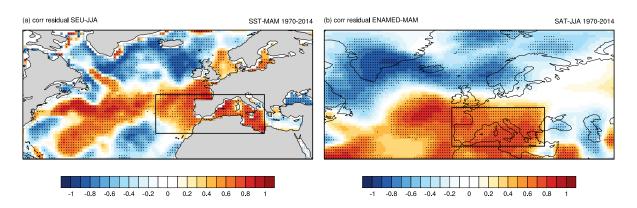


Figure 2. (a) observed (HadISST/HadCRU) correlation of residual spring (MAM) SST to residual summer (JJA) SAT in the SEU region (outlined in panel b), applying a 8-year running mean on the period 1970-2014. Also shown is the correlation of spring Eastern North Atlantic - Mediterranean (ENAMED) SST (marked in a) to observed (c) residual summer SAT for 1970-2014. Stippling indicates significant skill at the 5% level, estimated from 1000 bootstrap samples.