## 1 Where should hydrology go? An early-career perspective on the next

#### 2 IAHS Scientific Decade: 2023-2032

This manuscript is a non-peer reviewed preprint submitted to EarthArXiv. It has been
submitted to the Hydrological Sciences Journal. The twitter handles of the first authors
are: @HarroJongen and @tessavanhateren.

Theresa C van Hateren<sup>a,b\*</sup> & Harro J Jongen<sup>a,c\*</sup>, Hadeel Al-Zawaidah<sup>a</sup>, Joris 6 GW Beemster<sup>a</sup>, Judith Boekee<sup>d</sup>, Linda Bogerd<sup>a</sup>, Sijia Gao<sup>e</sup>, Christin 7 Kannen<sup>f</sup>, Ilia van Meerveld<sup>g</sup>, Sjoukje I de Lange<sup>a</sup>, Felicia Linke<sup>e,h</sup>, Rose B 8 Pinto<sup>a</sup>, Janneke OE Remmers<sup>a</sup>, Jessica Ruijsch<sup>i</sup>, Steven R Rusli<sup>a,j</sup>, Roeland 9 C van de Vijsel<sup>a</sup>, Jerom PM Aerts<sup>d</sup>, Sehouevi MD Agoungbome<sup>d</sup>, Markus 10 11 Anys<sup>e</sup>, Sara Blanco Ramírez<sup>g</sup>, Tim van Emmerik<sup>a</sup>, Luca Gallitelli<sup>k</sup>, Gabriela Gesualdo<sup>1</sup>, Wendy Gonzalez Otero<sup>f</sup>, Sarah Hanus<sup>g</sup>, Zixiao He<sup>a,m</sup>, 12 Svenja Hoffmeister<sup>f</sup>, Ruben O Imhoff<sup>a,n</sup>, Tim Kerlin<sup>f</sup>, Sumit M Meshram<sup>d</sup>, 13 Judith Meyer<sup>b,o</sup>, Aline Meyer Oliveira<sup>g</sup>, Andreas CT Müller<sup>f</sup>, Remko 14 Nijzink<sup>b</sup>, Mirjam Scheller<sup>g</sup>, Louise Schreyers<sup>a</sup>, Dhruv Sehgal<sup>a,b</sup>, Paolo F 15 Tasseron<sup>a</sup>, Adriaan J Teuling<sup>a</sup>, Michele Trevisson<sup>p</sup>, Kryss Waldschläger<sup>a</sup>, 16 Bas Walraven<sup>d</sup>, Chanoknun Wannasin<sup>a</sup>, Jan Wienhöfer<sup>f</sup>, Mar J Zander<sup>a,n</sup>, 17 Shulin Zhang<sup>a,r</sup>, Jingwei Zhou<sup>a</sup>, Judith Y Zomer<sup>a</sup>, and Bob W Zwartendijk<sup>a,s</sup> 18 19 <sup>a</sup>Hydrology and Quantitative Water Management Group, Wageningen University & Research, Wageningen, The Netherlands; <sup>b</sup>Department of Environmental Research and 20 21 Innovation, Luxembourg Institute of Science and Technology, Belvaux, Luxembourg; 22 <sup>c</sup>Meteorology and Air Quality Group, Wageningen University & Research,

- 23 Wageningen, The Netherlands; <sup>*d*</sup>Faculty of Civil Engineering and Geosciences,
- 25 wageningen, The Nemerianas, Tucuity of Civit Engineering and Geosciences,
- 24 Department of Water Resources, Delft University of Technology, Delft, the Netherlands;
- 25 *eHydrology, Faculty of Environment and Natural Resources, University of Freiburg,*
- 26 Freiburg, Germany; <sup>f</sup>Institute for Water and River Basin Management, Karlsruhe
- 27 Institute of Technology, Karlsruhe, Germany; <sup>8</sup>Department of Geography, University of
- 28 Zürich, Zürich, Switzerland; <sup>h</sup>Institute of Earth and Environmental Sciences, University

- 29 of Freiburg, Freiburg, Germany; <sup>i</sup>Water Systems and Global Change Group,
- 30 Wageningen University & Research, Wageningen, The Netherlands; <sup>j</sup>Civil Engineering
- 31 Department, Faculty of Engineering, Parahyangan Catholic University, Bandung,
- 32 Indonesia; <sup>k</sup>Department of Sciences, University of Roma Tre, Rome, Italy; <sup>l</sup>Department
- 33 of Hydraulics and Sanitation, São Carlos School of Engineering, University of São
- 34 Paulo, São Paulo, Brazil; <sup>m</sup>School of Ocean Engineering and Technological Sciences,
- 35 Sun Yat-Sen University, Guangshou, China; "Operational Water Management and
- 36 Early Warning, Department of Inland Water Systems, Deltares, The Netherlands;
- 37 °Faculty of Science, Technology and Medicine, University of Luxembourg, Esch-Sur-
- 38 Alzette, Luxembourg; <sup>p</sup>Institute for Hydromechanics, Karlsruhe Institute of Technology,
- 39 Karlsruhe, Germany; <sup>*q*</sup>Catchment and Urban Hydrology Department, Deltares, Delft,
- 40 The Netherlands; 'State Key Laboratory of Hydrology, Water Resources and Hydraulic
- 41 Engineering, Hohai University, Nanjing, China; <sup>s</sup>Research and Innovation Centre
- 42 Techniek, Ontwerpen en Informatica, Inholland University of Applied Sciences,
- 43 Alkmaar, The Netherlands
- 44 Corresponding author: <u>harro.jongen@wur.nl</u>.
- 45 \*These authors contributed equally to this work.
- 46

# Where should hydrology go? An early-career perspective on the next IAHS Scientific Decade: 2023-2032

49	This paper shares an early-career perspective on potential themes for the
50	upcoming International Association of Hydrological Sciences (IAHS) scientific
51	decade (SD). This opinion paper synthesizes six discussion sessions in western
52	Europe identifying three themes that all offer a different perspective on the
53	hydrological threats the world faces and could serve to direct the broader
54	hydrological community: "Tipping points and thresholds in hydrology",
55	"Intensification of the water cycle", and "Water services under pressure".
56	Additionally, four trends were distinguished concerning the way in which
57	hydrological research is conducted: big data, bridging science and practice, open
58	science, and inter- and multidisciplinarity. These themes and trends will provide
59	valuable input for future discussions on the theme for the next IAHS SD. We
60	encourage other Early-Career Scientists to voice their opinion by organizing their
61	own discussion sessions and commenting on this paper to make this initiative
62	grow from a regional initiative to a global movement.

Keywords: IAHS scientific decade; early-career scientists; tipping points; water
cycle intensification; water services

#### 65 Introduction

66 The International Association of Hydrological Sciences (IAHS) Scientific Decades 67 (SDs) aim to formulate science programmes and engage the scientific community to 68 advance the hydrological sciences. The first International Hydrological Decade was formulated in 1965 by UNESCO (Nace, 1965) to highlight the field of hydrology as an 69 70 independent scientific discipline, but SDs have since grown to boost thematic advances 71 in the field of hydrology. It is now a global movement initiated and coordinated by the 72 IAHS. The past SDs have provided the foundation for scientific collaborations and have 73 been vital in shaping hydrological research around specific themes. Especially the last 74 two SDs have shown that well-organized community efforts can shape the field of

hydrology (Hrachowitz et al., 2013; Kreibich et al., 2017; McMillan et al., 2016). The
two most recent decades focused on prediction in ungauged basins (PUB, 2002-2012,
Sivapalan et al., 2003) and on change in hydrology and society (*Panta Rhei*, 2012-2022
Montanari et al., 2013). The results from the PUB decade have been summarized by
Hrachowitz et al. (2013), and several community papers on *Panta Rhei* research results
have already been published (e.g. Kreibich et al., 2017; McMillan et al., 2016).

81 Because of increased cooperation between hydrologists, a next SD is likely to 82 have an even bigger impact than the last one. Therefore, it is important to start the 83 discussions on a theme for the next SD. The themes of the past two decades were 84 developed through discussions during symposia, in online blogs, and at specific 85 sessions at IAHS conferences (Montanari et al., 2013; Sivapalan et al., 2003). The 86 discussions were open to all hydrologists. Due to the international orientation of the 87 IAHS, people from all over the world were involved. However, the author list of the 88 opinion papers predominantly involved well-established researchers. While established 89 researchers are key in shaping research, Early Career Scientists (ECS) are important 90 drivers of many research projects. Although they were invited and encouraged to 91 participate in the discussion sessions, ECS were rarely part of the author list of the 92 resulting opinion papers (Figure 1). Since the gender balance in hydrology differs 93 between established researchers and ECS (Popp et al., 2019), the diversity of the 94 authors was also skewed (Figure 1). We perceive the lower diversity as a major 95 disadvantage of the adopted approach, because the outcomes of the discussions may not 96 have reflected the perspectives of the full spectrum of hydrologists.

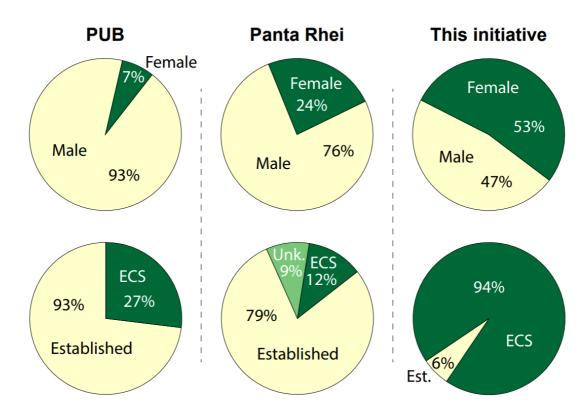


Figure 1: Gender (top) and career-stage (bottom) diversity in co-authors of initial publications of PUB (15 co-authors, Sivapalan et al., 2003), Panta Rhei (34 co-authors, Montanari et al., 2013), and this initiative (49 co-authors). For the publications of Sivapalan et al. (2003) and Montanari et al. (2013), the numbers are based on publicly available, online information. Early career scientists in these charts are defined as having received their latest degree (BSc, MSc, PhD) less than five years before publication of the paper. This definition was chosen to enable an unambiguous classification.

97

104 We believe that actively involving a more complete representation of 105 hydrological researchers early on in the discussion could lead to an SD theme that is not 106 necessarily different, but at the very least supported by a larger part of the hydrological 107 community. This broad backing of the theme will further increase the impact of the 108 upcoming SD. To boost ECS involvement in SD discussions, we organized discussion 109 sessions in western Europe targeting ECS. This resulted in a gender-balanced group of 110 co-authors consisting of mostly ECS (Figure 1). Due to the regional character of this 111 initiative, a spatial bias is inherently present in the presented work. We therefore urge 112 other groups of ECS to actively share their own opinions, for example as comments on 113 this paper or in future IAHS discussion sessions. 114 We present three potential themes for the upcoming SD that all offer a different

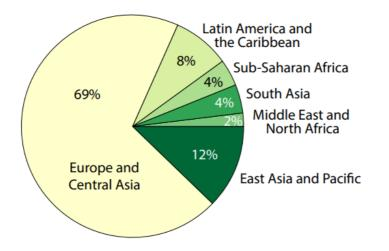
115 perspective on the hydrological threats the world faces: "Tipping points and thresholds

116 in hydrology", "Intensification of the water cycle", and "Water services under 117 pressure". We acknowledge that, even though the Panta Rhei decade comes to an end, 118 change in hydrology and society is as important as it was ten years ago (Blöschl et al., 119 2019). However, a new theme will boost hydrology and give the opportunity to 120 incorporate the knowledge gained in the last decade within a new focus. In addition, 121 four key trends are presented: big data, bridging science and practice, open science, and 122 inter- and multidisciplinarity. The trends are beyond the scope of a possible theme, as 123 they concern the fashion in which hydrological research is or is expected to be 124 conducted. These themes and trends can provide valuable input for future discussions 125 on a theme for the next IAHS SD.

#### 126 Methods

127 We aimed to involve a more diverse group of the hydrological scientific 128 community, in particular ECS, in the discussion on the new SD theme, for which we 129 adopted a different approach than was applied for previous SDs. For this initiative, ECS 130 were not strictly defined by years since their last graduation, but we welcomed anyone identifying as ECS to create an inclusive atmosphere. We organized ECS discussion 131 132 sessions to identify potential themes for the upcoming SD in a joint effort led by early-133 career hydrologists from Wageningen University and Research (WUR). In the spring of 134 2022, six discussion sessions took place over the course of five weeks at WUR and five 135 other institutes in four countries: the Karlsruhe Institute of Technology (KIT), the 136 Luxembourg Institute of Science and Technology (LIST), the Delft University of Technology (TUD), the University of Freiburg (UoF), and the University of Zürich 137 138 (UZH). Additionally, researchers from the Swiss Federal Institute of Technology in 139 Zürich (ETH), and the Dutch branch of the Young Hydrologic Society (YHS-NL) were 140 invited to join. Each session was attended by 10 to 30 participants. PhD candidates

141 made up the majority of the participants complemented by postdoctoral researchers and 142 assistant professors. No master's students joined the discussions. The participants were 143 all either scientists or engineers focusing on subtopics of hydrology and environmental 144 hydraulics. In total, around 75 people attended at least one of the sessions, and 49 of 145 those (65%) decided to stay involved in the project by co-authoring this paper. 146 While these sessions have greatly improved the influence of ECS in such 147 discussions (Figure 1), the session's geographic locations have inevitably led to a spatial 148 bias towards high-income countries. Although the participants' countries of origin were 149 more diverse than the affiliated institutes (Figure 2), future efforts should aim to further 150 broaden the diversity by including a larger geographical region.





152 Figure 2: Regions of origin of the co-authors of this paper according to the regions as defined by the World
153 Bank(Serajuddin et al., 2017).

All discussion sessions lasted an hour and followed a similar format, but the content evolved during the series of discussions. Each session started with a short presentation of the history of the SDs and the aim of our initiative. Subsequently, the participants were split into groups of 4-6 people to broaden the discussion and involve all opinions. The division was targeted to create diverse groups mixing institutes and subdisciplines of hydrology. These group conversations were guided by a set of questions that were prepared in advance. The questions developed over the sessions

161 starting from a brainstorming level (i.e., "What do you expect to be key words for 162 hydrology in the near future?") towards more detailed questions at the later sessions 163 (i.e., "What would be the research questions tackled in the proposed themes?"). All 164 questions can be found in the supporting information. Finally, each group summarized 165 their answers to the questions at the plenary discussion that followed. ECS were 166 encouraged to voice their opinion on the theme of the next SD by being in small groups 167 of peers without their voices being unintentionally overshadowed by the presence of 168 senior scientists.

#### 169 **Potential themes for the next IAHS scientific decade**

170 Hydrological threats arise from pressures of the environment (e.g. climate change,

171 ecosystem degradation, and biodiversity loss) and society (e.g. population, industrial,

and economic growth). We see these threats as the central problem for hydrology in the

173 coming decade. Hydrological threats thus should be studied, but this can be done

174 starting from different perspectives. Three themes emerged from the discussion sessions

that all postulate a perspective on how hydrology could tackle the hydrological threats

176 faced by the environment and society. For the next IAHS Scientific Decade, we suggest

177 that hydrological research could focus on one of the themes below:

- Tipping points and thresholds in hydrology
- Intensification of the hydrological cycle
- Water services under pressure

#### 181 Tipping points and thresholds in hydrology

182 Tipping points are critical thresholds in complex systems such as the hydrological

183 system. Once critical thresholds are exceeded, the system's state heavily changes,

184 referred to as a regime shift. These regime shifts can be either reversible or irreversible. 185 A reversible tipping point indicates that the system can restore under the same 186 environmental circumstances, whereas an irreversible tipping point indicates that the 187 system can only restore after circumstances have been reversed beyond the original 188 point, known as hysteresis (Scheffer et al., 2009). Both reversible and irreversible 189 tipping points occur in hydrology. Examples of reversible tipping points are the Horton 190 and Dunne principles of overland flow generation (Dunne and Black, 1970a, 1970b; 191 Horton, 1945), and an example of an irreversible tipping point is a landslide due to 192 heavy rainfall (Keefer et al., 1987).

193 As mentioned before, the hydrological cycle is affected by climate change and 194 human interventions. Therefore, hydrology needs to advance the understanding and 195 prediction of systems under change (Ehret et al., 2014) with particular attention to 196 tipping points and their critical thresholds (Blöschl et al., 2019). The concept of tipping 197 points gained momentum over the past decades, because hydrological threats have 198 resulted in water systems being pushed beyond their sustainable level. For instance, 199 deforestation has led to soil erosion and karstification (Gams and Gabrovec, 1999). 200 Recently, warnings have repeatedly been issued that deforestation in the Amazon is 201 likely to hit a tipping point greatly reducing precipitation (e.g. Amigo, 2020; Lovejoy 202 and Nobre, 2018). Another example is groundwater abstraction that jeopardizes 203 groundwater-dependent vegetation (Barron et al., 2013). 204 These examples show that tipping points link the hydrological system with 205 landscapes as well as ecosystems. In related scientific fields, tipping points are already a 206

207 Climate Change (IPCC) reports and the Planetary Boundaries framework (IPCC, 2021;

well-established concept. They are fundamental to the Intergovernmental Panel on

208 Rockström et al., 2009; Steffen et al., 2015). Based on the IPCC report, the Planetary

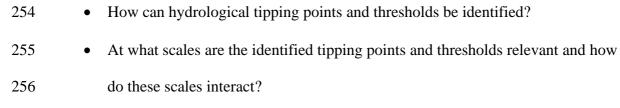
Boundaries framework and tipping point research, warnings are frequently issued
stating that passing these tipping points poses risks and will have severe impacts
(Lenton et al., 2019; Otto et al., 2020; Steffen et al., 2018). Given the complexity and
connectivity of the entire Earth system, tipping points in other scientific areas will affect
hydrology and vice versa.

214 Next to external tipping points affecting the hydrological cycle, tipping points 215 have also been observed in different parts of the hydrological cycle itself. Hydrological 216 disciplines in which tipping points have been identified include surface runoff (Dijkstra 217 et al., 2019; Dunne and Black, 1970a; Horton, 1945), groundwater (Bailey, 2011; 218 Figura et al., 2011), hydrometeorology (Buitink et al., 2020; Denissen et al., 2020; 219 Krishnamurthy R et al., 2020), ecohydrology (Hirota et al., 2011; Mayor et al., 2019), 220 and water quality (Dakos et al., 2019; Dijkstra et al., 2019). Moreover, these tipping 221 points manifest themselves in all places: from arctic (Devoie et al., 2019; Rosier et al., 2021) to temperate climates (Kupec et al., 2021; van der Velde et al., 2021), from wet 222 223 (Loverde-Oliveira et al., 2009; Verbesselt et al., 2016) to arid regions (Bailey, 2011; 224 Bernardino et al., 2020), and from hydrological source (Marty, 2008) to sink (Kirwan 225 and Megonigal, 2013).

226 While tipping points have been found, they remain difficult to identify and are 227 often not well represented in models. Predicting and identifying hydrological tipping 228 points is particularly challenging since the positive feedbacks that induce regime shifts 229 originate from complex interactions and occur in heterogeneous landscapes with high 230 connectivity (Nijp et al., 2019; Scheffer et al., 2012). In addition, modelled tipping 231 points can only be verified after they occur (Denissen et al., 2020; Krishnamurthy R et 232 al., 2020). The impossibility of verifying unobserved tipping points is problematic since 233 their occurrence comes with the drastic consequences of irreversible tipping behaviour

234 on hydrological systems (e.g. Dakos et al., 2019; Drijfhout et al., 2015). Unravelling 235 how known tipping points cause hydrological regime shifts requires the integration of 236 different research approaches. Experiments in a controlled setting can help to identify 237 the underlying feedback mechanisms (van de Vijsel et al., 2021; Webster et al., 2016). 238 With conceptual models capturing the key processes, it is possible to test whether this 239 feedback mechanism indeed causes the observed regime shift (Bailey, 2011; Dijkstra et 240 al., 2019). At the same time, high-complexity models capturing the processes as 241 completely as possible can be used to reproduce the conceptual simulations in settings 242 closer to physical reality (Drijfhout et al., 2015). These high-complexity simulations 243 assist with interpreting field observations and extrapolating results to future climate 244 scenarios. In practice, integrating these scientific approaches is not straightforward. 245 Identifying tipping points in increasingly large amounts of data is tedious and 246 "scanning" for tipping points with models is computationally expensive. Efficiently 247 integrating these approaches may greatly advance our scientific understanding of 248 hydrological regime shifts and can help us to not only identify, but also successfully 249 predict tipping points. 250 Given the potentially catastrophic consequences of hydrological tipping points,

250 Given the potentially catastrophic consequences of hydrological tipping points, 251 improving our process understanding and predictive capacity should be a focal point of 252 future hydrological research. This is summarized in the following research questions 253 that the theme "Tipping points and thresholds in hydrology" would address:





Which non-hydrological tipping points affect hydrological systems?

- 258 What needs to be included in hydrological models to simulate and predict 259 tipping points and thresholds? How reliable are modelled tipping points and 260 thresholds?
- 261 How can we use our knowledge of tipping points and complex systems to 262 mitigate the impacts of environmental and climate change?
- 263

#### Intensification of the water cycle

264 As global warming directly influences water fluxes, the hydrological cycle is strongly 265 affected by climate change (e.g.; Kundzewicz, 2008; Madakumbura et al., 2019; Peleg 266 et al., 2018). Climate change intensifies the hydrological cycle increasing for instance 267 the frequency and intensity of droughts and floods (Bertola et al., 2020; Gloor et al., 268 2013; Wasko et al., 2021). More hydrological extremes make securing fresh water by, 269 for example, reservoir management increasingly difficult (Carvalho-Santos et al., 2017). 270 Combined with decreasing freshwater storage due to shrinking glaciers (Beniston and 271 Stoffel, 2014) and the depletion of high quality groundwater aquifers (Rotzoll and 272 Fletcher, 2013), the intensification of the water cycle threatens water security. 273 Until now, studies have mainly focused on identifying drivers of the 274 intensification (Huntington, 2006; Ziegler et al., 2003). However, less is known about 275 the mitigation of the risks that the hydrological intensification poses for agricultural 276 productivity, water availability, and water quality (Abram et al., 2021; Paprotny et al., 277 2018). We urgently need to explore this impact and potential mitigation strategies. In 278 particular, we need to identify spatial and temporal trends of dry and wet extremes in 279 the context of a rapidly changing climate to enable adaptations that store water for drier 280 periods and redistribute it to drier areas (e.g. Dai et al., 2018). We need interdisciplinary 281 collaborations that lead to adaptations such as hydraulic structures that can prevent flash 282 floods and a guaranteed minimum flow discharge to protect river ecosystems.

283 In the past, the intensification of the hydrological cycle was often described 284 according to the "dry gets dryer, wet gets wetter" paradigm (Held and Soden, 2006; 285 Kitoh et al., 2013). However, recent studies showed that this paradigm is too simple and 286 not universally true (Allan, 2014; Christidis and Stott, 2021; Greve et al., 2014; Kumar 287 et al., 2015). Hence, we need to understand local mechanisms and drivers to help 288 mitigate the consequences of extreme events, thereby ensuring fresh water availability. 289 This is especially important in the global south, where water insecurity is a substantial 290 issue (Vörösmarty et al., 2010).

291 Increased drought occurrence and severity is a key component of the 292 intensification of the hydrological cycle. Droughts are driven by a series of complex 293 feedback mechanisms between, amongst others, precipitation, soil moisture and 294 evaporation. Drought events manifest themselves in the environment (i.e. low 295 discharge), but their impacts include immense social, environmental, and economic 296 ramifications (e.g. Nilson, 2014). Monitoring drought events is complicated as they 297 present themselves in different parts of the water cycle (i.e. soil moisture, groundwater, 298 surface water) in different phases of the event (Buitink et al., 2021; van Loon, 2015). 299 Remote sensing data with increasing accuracy and spatiotemporal resolution provide 300 opportunities to monitor different parts of the hydrological cycle simultaneously (West 301 et al., 2019). Regardless, challenges remain in accurately predicting droughts (Sutanto 302 et al., 2020), as well as predicting the impact of climate change on drought occurrence 303 and intensity (Vicente-Serrano et al., 2020). We must resolve these challenges and find 304 solutions to prevent large scale drought impacts.

In addition to increasing the occurrence of dry extremes, the intensified water
cycle increases the occurrence of wet extremes (Addo and Adeyemi, 2013; Ansah et al.,
2020; De Luca et al., 2020; Pendergrass et al., 2017). In the last ten years, numerous

308 extreme precipitation events have occurred with extensive impacts around the globe 309 (e.g. Abram et al., 2021; Duan et al., 2014; Otto et al., 2018; Wasko et al., 2021). A 310 recent example is the 2021 summer flood event that impacted a large part of north 311 western Europe. Here, the connection with other disciplines was clearly visible as the 312 impacts extended beyond hydrology: increased erosion led to large scour holes in the 313 Meuse (Barneveld et al., 2022; Task Force Fact-finding hoogwater 2021, 2021). This 314 extreme summer flood resulted from weather circumstances with a reoccurrence time of 315 400 years illustrating the extreme nature of the event (Kreienkamp et al., 2021). Yet, 316 this was not an isolated event: the number of extreme rainfall events is increasing due to 317 shifting global weather patterns and rising temperatures that enhance the atmospheric 318 moisture-holding capacity (Held and Soden, 2006; Kennedy et al., 2016; Lenderink et 319 al., 2017; Lenderink and van Meijgaard, 2008). More extreme rainfall events can result 320 in floods with high socio-economic impacts, as well as increase the risk of flash floods 321 (Alfieri et al., 2015; Meyer et al., 2021; Piper et al., 2016). The risk of flash floods in 322 urban areas is even higher due to their increasingly impervious surface (Cutter et al., 323 2018).

324 All in all, extreme events, both dry and wet, are expected to occur more 325 frequently in the future (Wahl et al., 2015; Ward et al., 2018; Zscheischler et al., 2018). 326 The same goes for compound events, where two extremes co-occur, such as a 327 compound drought in which a precipitation deficit coincides with a heatwave (Buras et 328 al., 2020; Seneviratne et al., 2010) and a compound flood in which precipitation excess 329 coincides with a storm surge (Wahl et al., 2015). This requires improved early warning 330 systems to limit the negative impacts of extreme events and long-term strategies to 331 mitigate and cope with any remaining detrimental effects (Abram et al., 2021; 332 Couasnon et al., 2020; Pappenberger et al., 2015; Ward et al., 2018; Wasko et al.,

333 2021). However, assumptions of climate stationarity on which many of the statistical 334 approaches are based are no longer valid (Milly et al., 2008). Predicting the risks of 335 these types of events has therefore become more difficult. Improving hydrological 336 forecasts thus requires improving the entire forecasting chain. The chain starts with 337 weather forecasts that are the input for hydrological simulations (Emerton et al., 2016). 338 These hydrological simulations provide the basis for impact forecasts (e.g. Sutanto et 339 al., 2019). Finally, the risks are disseminated (Sorensen, 2000) together with suggested 340 mitigation strategies. 341 To summarize, we propose that the focus of hydrological research should shift 342 from identifying intensification to providing knowledge on how to mitigate its effects 343 from local to global scales. Research questions that need answering are the following: 344 • What is the impact of an intensified hydrological cycle on the environment,

• what is the impact of an intensified hydrological cycle on the environm 345 ecosystem services and society?

• What areas are most at risk of the intensification of the hydrological cycle?

- How reliable are extreme event predictions that are based on extrapolating
  relatively short data series and how can this reliability be improved?
- How can early-warning systems be improved so that extreme events can be
   accurately predicted?

Which mitigation strategies are suitable in the context of ongoing intensification
 of the hydrological cycle?

353 Water services under pressure

To raise awareness of the crucial role of water for nature and society, we advocate for a broader use of the "ecosystem services" framework in hydrology. More specifically, the water cycle could be seen as the ecosystem under study: "water services" (e.g. Lele, 2009; Ojea et al., 2012; Prasad, 2006). Following Daily's (1997)
definition of ecosystem services, water services, or hydrological services, describe the
conditions and processes through which the water cycle sustains and fulfils human life
(e.g. Underwood et al., 2018). We propose to extend this definition to include the vital
role of water in the environment. By widely acknowledging and adopting water services
as a concept in hydrology, scientific advances can help secure currently vulnerable
water services in a dynamic natural and social environment.

364 Whereas water services indicate the services that water has for the environment 365 and society, society also greatly influences the water system (Linton and Budds, 2014; 366 Liu et al., 2014). This influence has been studied extensively during the Panta Rhei 367 decade, leading to a push in the field of socio-hydrology (e.g. Di Baldassarre et al., 368 2018; McMillan et al., 2016; Pijl et al., 2018; Scott et al., 2014). Essential eco- and 369 social systems heavily depend on limited water resources for services such as drinking 370 water, irrigation water and hydropower. This dependence explains why the substantial 371 population and economic growth over the last century caused a sharp increase in global 372 domestic, industrial, and agricultural water demand (Oberle et al., 2019; Vörösmarty 373 and Sahagian, 2000). The growing water demand threatens the sustainability of water 374 systems and increases their vulnerability (Krol et al., 2003; McCluney et al., 2012). This 375 vulnerability is exacerbated by unpredictable changes in the water cycle (e.g. 376 hydrological intensification, salt intrusion) due to climate change (Oki and Kanae, 377 2006). 378 While society depends on water resources, anthropogenic activities have

while society depends on water resources, anthropogenic activities have
compromised the quality of these resources and related environmental systems. For
instance, sea-level rise is threatening groundwater reservoirs (Rotzoll and Fletcher,
2013), and all parts of the water cycle are contaminated by pollutants such as plastic

382 (Liu et al., 2020; van Emmerik and Schwarz, 2020), bilge water (Tiselius and 383 Magnusson, 2017), nutrients (Lintern et al., 2020), pesticides (Payraudeau and 384 Gregoire, 2012), road salt (Szklarek et al., 2022), and oil (Lucas and MacGregor, 2006). 385 Next to affecting water quality, anthropogenic activities such as canalization also 386 interrupt natural hydrological processes affecting water quantity (e.g. Owens et al., 387 2005). For example, ecosystem services such as flood protection and biodiversity are 388 more likely to be lost from river deltas as a result of human activities upstream that 389 interrupt natural sediment transport (Hoitink et al., 2020). Similarly, large-scaled 390 drainage associated with land reclamation projects reduce the buffer function of 391 wetlands and swamps (Nobis et al., 2020). Therefore, recent research has called to 392 account for the dynamic impacts of anthropogenic activities in river transformation 393 (Russell et al., 2021).

394 In the sustainable development goals, the United Nations (2015) recognize that 395 sustainable water resource management is essential to ensure a sustainable future. Still, 396 estimates suggest that water insecurity is threatening about 80% of the world's 397 population (Vörösmarty et al., 2010). Many of these people live in ecologically fragile, 398 conflict-ridden, and violence-affected countries that suffer the most from poorly 399 managed water resources (Anderson et al., 2021; World bank group, 2021). The water-400 peace-security nexus is further impacted by the COVID-19 pandemic (Mukhtarov et al., 401 2022) and recent intensifications of geopolitical rivalry (De Falco and Fiorentino, 402 2022). We believe scientific advances in hydrology could facilitate sustainable water 403 resource management, especially for less resilient societies that are most threatened by 404 water insecurity.

405 Hydrology has supported water resource management by generating and
406 conveying understanding of water resources and hydrological extremes (Savenije and

407	Van der Zaag, 2008). This traditional hydrological support should be broadened to
408	incorporate human-water interactions, to include the spatiotemporal scales of water, and
409	to tackle managerial challenges for transboundary water systems (Blöschl et al., 2019).
410	This involves a holistic management approach, where the entire water cycle is seen as
411	one system (Bakker, 2012; Cao and Warford, 2006; Giupponi and Gain, 2017).
412	Implementation of this holistic approach can be supported by widely adopting the use of
413	"water services" as a concept in hydrology. We suggest four key research questions for
414	the theme "Water services under pressure" to advance the field of hydrology:
415	• How can we assess quantitative and qualitative water availability for sustainable
416	water services?
417	• What hydrological knowledge is missing to provide solutions to support water
418	services?
419	• How can the development of pressures on water services be identified,
420	monitored and predicted?
421	• What are the scales and spatiotemporal distributions of pressures on water
422	services?
423	Current trends in hydrology

424 Next to the themes, we identified four important trends in hydrology. These trends are 425 not included as a theme, since they concern the way of conducting research. We note 426 that these trends have gained traction over the past years, and think that continuing and 427 intensifying their application in the hydrological sciences can help make research more 428 efficient, more reproducible, and easier to apply in practice. That is why we think these 429 trends should be incorporated in the design of the upcoming SD. The following four 430 trends are discussed here:

431	• Big data
432	• Inter-and multidisciplinarity
433	• Bridging science and practice
434	• Open science

#### 435 Big data

455

436 In the early days of hydrology, hydrological data were limited to those collected in the 437 field. Automized sensors greatly improved the availability of in situ data, but they are 438 still characterized by high costs and limited spatial coverage. New technologies such as 439 remote sensing have provided us with better spatiotemporal data coverage, as well as 440 measurements covering a larger part of the hydrological cycle, including for instance 441 precipitation, evapotranspiration, snow, soil moisture, and water storage (Addor et al., 442 2017; Almagro et al., 2021; Arsenault et al., 2016; Cui et al., 2018; Klingler et al., 443 2021). Due to the size of these datasets, big data is a big topic in the environmental 444 sciences including hydrology (Chen and Wang, 2018, Gaffoor, et al. 2020). We 445 recognize the value of big data in improving data-driven science on water resources. 446 With higher data availability, questions arise on how to use this data efficiently and how 447 to extract knowledge from different data sources simultaneously. 448 Big data in hydrology does not only present new opportunities, but also 449 challenges. First of all, data quality and uncertainty are pressing issues, as poor or 450 inconsistent data quality can lead to inaccurate interpretations and unreliable 451 conclusions (Lawton, 2021; McMillan et al., 2018). To create robust big data, they need 452 to be validated against in situ data. Thus, in-situ data collection needs to be incentivized 453 to sustain in-situ validation efforts (Allen and Berghuijs, 2020), while research should 454 also focus on minimizing the spatial mismatch between the scales of in-situ and big data

(Loew et al., 2017). Another challenge is that big data analyses, such as machine

456 learning, are often complex. This complexity makes results difficult to interpret,457 validate and reproduce.

458 Secondly, despite the development of big data, data-sparse regions still exist 459 (Wilby, 2019) and hydrology is often still considered a data-limited science. Data 460 availability is not evenly distributed over the globe and over the layers of the 461 hydrological systems. In particular, data are missing on subsurface variables. We should 462 therefore continue to develop affordable data collection, which can help the growth of 463 citizen-science products that have the potential to increase observations in data-sparse 464 regions (Buytaert et al., 2014). We should also continue performing reanalyses to fill 465 temporal gaps in historical data.

Lastly, storing large datasets is challenging due to limited and/or expensive storage. Historical data is already being rapidly lost (Benito et al., 2015; Talke and Jay, 2013), so besides ensuring that data we collect now will remain available for future generations, we should also focus on conserving the work of previous generations that have not (yet) been digitized.

While big data has the potential to advance our understanding of hydrology, there is a strong need to develop universal data collection protocols to improve the foundations of reproducible data analysis and predictions. We should aim to use the full potential of all available data together, without subjectively selecting and rejecting data sources. We suggest to increase the cooperation between hydrologists and data scientists to jointly tackle the raised challenges defined here.

477 Inter- and multidisciplinarity

478 Seventeen sustainable development goals were posed by the United Nations that all

- 479 ascend beyond boundaries of separate scientific disciplines (United Nations, 2015).
- 480 Thus, to attain the SDGs, scientists need to adopt a more inter- and multidisciplinary

481 approach. They can focus on their own discipline and share knowledge 482 (multidisciplinarity) or combine the disciplines into a coherent whole 483 (interdisciplinarity, Annan-Diab and Molinari, 2017). Hydrology can be more 484 intertwined with closely related fields of research, such as meteorology (Sene, 2010), 485 sedimentology (Waldschläger et al., 2022), and plant sciences (Konkol et al., 2022). 486 The complex themes of past and future SDs require efforts to bridge the divide 487 between the environmental and social sciences (transdisciplinarity). In line with 488 hydrology's collaborative history, the non-solitary research style was also recognized as 489 a key pillar to the success of the Panta Rhei decade (Montanari et al., 2013) and is 490 gaining traction in other scientific disciplines as well (Van Noorden, 2015). Thus, we 491 should critically evaluate what and how scientific expertise outside of hydrology could 492 be integrated in hydrology (Seidl and Barthel, 2017). However, practical difficulties 493 arise when conducting multi-, inter-, or transdisciplinary research (e.g. Brown et al., 494 2015; Lang et al., 2012; Lélé and Norgaard, 2005; Strober, 2006). Such collaborations 495 are often characterized by considerable differences in scientific culture, potentially 496 impeding their success. For example, environmental researchers may experience social 497 sciences as subjective, while it may frustrate social scientists if environmental 498 researchers do not recognize social implications (Brown et al., 2015). Familiarizing 499 oneself with such cultural differences facilitates effective multi-, inter-, and 500 transdisciplinary research. 501 We argue that education on these collaborative approaches as well as on related 502 disciplines will pave the way for more successful collaborations. Funding agencies, 503 educators, institutions, publishers and researchers should continue to promote 504 collaborations between disciplines to incentivize, streamline and disseminate multi-, 505 inter-, and transdisciplinary research to drive global sustainable development.

#### 506 Bridging science and practice

507 One of the research questions posed in Panta Rhei was: "How can we support 508 societies to adapt to changing conditions by considering the uncertainties and feedbacks 509 between natural and human-induced hydrological changes?" (Montanari et al., 2013). 510 This question is part of the attention that has been given to close the gap between 511 science and practice. We distinguish the gap between hydrology and water management 512 and between science and the general public and will start to discuss the first. 513 Stakeholders are increasingly incorporated in research through collaborations between 514 scientists, companies and governments, often stimulated by funding agencies. For 515 example, Cortes Arevalo et al. (2020) use visual storytelling to strengthen the science-516 practice interface. Additionally, working groups that stimulate the bridge between 517 science and practice have also been set up, such as the IAHS CANDHY working group. 518 They aim to "stimulate discussion, sharing of knowledge, information, data, ideas 519 fostering scientific and professional exchange of academic, institutional and citizen communities interested in the "Citizen AND HYdrology" topic". We endorse these 520 521 efforts and see them as the first part of the bridge, but we argue both gaps should be 522 reduced even further. 523 In order to decrease the gap, we should overcome the difficulties that are

encountered when aiming to bridge science and practice. For one, clear communication is impeded by different interpretation of water-related words such as river and dike (Venhuizen et al., 2019). On top of that, stakeholders may hesitate to implement scientific knowledge due to a lack of trust, contradictory findings, or high costs (Raška et al., 2022). Overcoming these challenges would enable the use of state-of-the-art knowledge in decision-making (McMillan et al., 2016) and requires clear and open communication between scientists, stakeholders and policy makers, as well as a

reflection on governance strategies based on scientific output. We acknowledge the debate of the role of science in society (Higgins et al., 2006), but we believe science should benefit society. Therefore, stakeholders and policy makers need to address what knowledge is needed in practice, and scientists need to clearly address the limitations of their research.

536 Science and the general public are brought closer by science communication. 537 Scientists communicate their findings, because they want to be transparent to the 538 general public (Kirchner, 2017), to reduce scepticism (Hamilton et al., 2015), and to 539 inform and educate (Dudo and Besley, 2016). However, science communication is not 540 easy. Scientists sharing their results have to translate their research into intriguing 541 stories with a clear narrative about potentially controversial topics. In doing so, they 542 may run into miscommunication, misinterpretation, and exaggeration (Lutz et al., 2018). 543 We propose to empower the future generation of scientists by incorporating science 544 communication in their curricula.

#### 545 **Open science**

546 Publishing scientific work open access (OA) has become increasingly common, with 547 many funding agencies requiring research to be published OA. However, open science 548 (OS) does not end at publishing OA. OS includes opening all parts of the research 549 process: ideation, data collection and analysis, and dissemination of the results to peers 550 as well as the public. Science can be made more open and reproducible by sharing data 551 on public repositories, using open software, by sharing preprints and negative results, 552 and by having an open-peer review process. OS increases accessibility to fellow 553 scientists and the public, improves reproducibility, transparency, and collaboration, and 554 credits original ideas and work properly (Gil et al., 2016; Hall et al., 2022; van Emmerik 555 et al., 2018). Moreover, OS can bridge the global North-South research divide leading

to increased inclusivity in science practices (Adcock and Fottrell, 2008; Tennant et al.,2016).

Publishers and scientists already widely acknowledge the importance of OS.

Some journals require both data and code to be Findable, Accessible, Interoperable, and

558

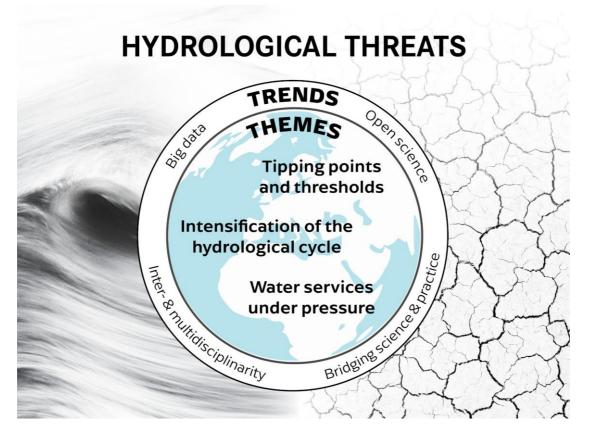
559

560 Reusable (FAIR standards, (Stall et al., 2017; Wilkinson et al., 2016)). In turn, 561 hydrological researchers are raising awareness by sharing guidelines like the "Open 562 Hydrology Practical Guide" (Hall et al., 2022). 563 While science as a whole is becoming increasingly open, some challenges still 564 need to be tackled. First, OS is financially and timewise more expensive for the 565 researchers. Financially, OA involves fees, and storing research data is expensive. 566 Timewise, publishing reproducible code and data is more labour-intensive than storing 567 code and data for personal use (Hall et al., 2022). Moreover, not all observations are 568 quantifiable and transferable (Blume et al., 2018). Publishing code and data requires 569 experience with for example version control, which is often lacking (Hall et al., 2022). 570 A second challenge is that publishing data is sometimes prevented due to privacy, 571 commercial, political, and economic concerns (Zipper et al., 2020). Third, preprints are 572 often criticized for their poor scientific quality due to lacking prior peer review.

573 A fully open and transparent way of doing science can lead to faster advances in 574 hydrology and is therefore, in our opinion, the only way forward. We do believe that the 575 discussed three challenges can and should be tackled to promote OS in hydrological 576 research. On top of that, OS should be included in education and additional efforts to 577 practice OS should be better rewarded in the academic system. Since these efforts 578 cannot stand on their own, it is important that funding agencies also see the value of OS. 579 Additional funding is required to fully incorporate OS in education and to support any 580 additional efforts scientists make to publish their research OS.

#### 581 Synthesis and outlook

582 During the past two IAHS scientific decades, strong advances in the field of hydrology 583 have been made. In the first, PUB (Sivapalan et al., 2003), work has been done on 584 reducing predictive uncertainty in hydrology. During the second, Panta Rhei (Montanari 585 et al., 2013), the interaction between hydrology and society was studied. Thanks to 586 these decades, hydrological models and predictions have since improved, as has our 587 understanding of vital hydrological processes. The gained knowledge and improved 588 hydrological tools allow for us to tackle different problems in hydrology that we 589 previously could not. For the upcoming scientific decade, we therefore propose to use 590 this enhanced toolbox to tackle hydrological threats caused by climate change and 591 population growth. This can be approached from different perspectives. We identified 592 three perspectives that could be the theme for the upcoming IAHS SD: "Tipping points 593 and thresholds in hydrology", "Intensification of the water cycle", and "Water services 594 under pressure" (Figure 3). We also identified four trends that concern the way in which 595 hydrological research is conducted: big data, bridging science and practice, open 596 science, and inter- and multidisciplinarity. If future research is executed according to 597 these guidelines, it could more efficiently benefit the entire hydrological community



599 600

Figure 3: Overview of the themes and trends presented in this paper.

601 The three themes and four trends are presented separately in this paper, but it 602 should be noted that they are highly connected. The themes outline possible pathways 603 of future hydrological research and the trends have the potential to improve the speed, 604 applicability and reproducibility of hydrological research. The connectivity between 605 themes is seen by for instance the co-occurrence of tipping points with the intensification of the hydrological cycle. Impact identification, mitigation strategies and 606 607 reliable implementation in hydrological models are overlapping focal points in the 608 themes. Connectivity between trends is visible in for instance using big data in 609 combination with open science could lead to quicker advances in the field, as well as a 610 more inclusive research community. If this is further combined with effective science 611 communication, the knowledge can be directly applied by policy makers and the public 612 to alleviate some of the threats we are currently facing as a society.

613 We offered an ECS perspective in the discussion on the theme of the new IAHS 614 scientific decade. We synthesized the outcome of six discussion sessions in western 615 Europe in the spring of 2022. Along with the themes, we highlighted a number of 616 research questions that, in our view, should be addressed in the next scientific decade. 617 We acknowledge that the logistical limitations of our initiative have led to a spatial bias. 618 This may have caused certain topics that are vital to the future in hydrology, especially 619 in regions not represented by the authors, to be overlooked. To overcome the limitations 620 posed by this bias, we encourage ECS across the world to share their opinion, get 621 involved in the IAHS SD discussions, and organize their own ECS discussion sessions. 622 These sessions could be organized according to the guidelines provided in the 623 supporting information, which are also available online with the possibility to post 624 comments (https://github.com/tvhat/ECSdiscussion-IAHSSD). By targeting currently 625 underrepresented groups with this type of sessions, inclusivity is actively pursued, 626 which we deem necessary as a passive open invitation will not automatically lead to 627 diversity. We hope to see a lively discussion as a result of this opinion paper and are 628 confident that the presented themes, research questions, and trends will feed into the 629 larger debate on the next IAHS SD.

#### 630 Acknowledgements

This project was funded by the Hydrology and Quantitative Water management group,

the Wageningen Institute for Environment and Climate Research and the LEB

633 Foundation. We want to thank all participants of the discussion sessions for their input.

634 We also want to thank Danyka Byrnes, Moctar Dembélé, Nilay Dogulu, Pankaj Kumar,

635 Daniel Myers, Albert Nkwasa, Bertil Nlend, Lina Stein, Anatoly Tsyplenkov and

636 Florentine Weber for their feedback that helped improve this manuscript and our vision

637 on the continuation of including more diversity.

### 638 **References**

639	Abram, N.J., Henley, B.J., Sen Gupta, A., Lippmann, T.J.R., Clarke, H., Dowdy, A.J.,
640	Sharples, J.J., Nolan, R.H., Zhang, T., Wooster, M.J., Wurtzel, J.B., Meissner,
641	K.J., Pitman, A.J., Ukkola, A.M., Murphy, B.P., Tapper, N.J., Boer, M.M.,
642	2021. Connections of climate change and variability to large and extreme forest
643	fires in southeast Australia. Commun. Earth Environ. 2, 1–17.
644	https://doi.org/10.1038/s43247-020-00065-8
645	Adcock, J., Fottrell, E., 2008. The North-South information highway: case studies of
646	publication access among health researchers in resource-poor countries. Glob.
647	Health Action 1, 10.3402/gha.v1i0.1865. https://doi.org/10.3402/gha.v1i0.1865
648	Addo, K.A., Adeyemi, M., 2013. Assessing the impact of sea-level rise on a vulnerable
649	coastal community in Accra, Ghana. Jàmbá J. Disaster Risk Stud. 5, 8.
650	https://doi.org/10.4102/jamba.v5i1.60
651	Addor, N., Newman, A.J., Mizukami, N., Clark, M.P., 2017. The CAMELS data set:
652	catchment attributes and meteorology for large-sample studies. Hydrol. Earth
653	Syst. Sci. 21, 5293-5313. https://doi.org/10.5194/hess-21-5293-2017
654	Alfieri, L., Burek, P., Feyen, L., Forzieri, G., 2015. Global warming increases the
655	frequency of river floods in Europe. Hydrol. Earth Syst. Sci. 19, 2247–2260.
656	https://doi.org/10.5194/hess-19-2247-2015
657	Allan, R.P., 2014. Dichotomy of drought and deluge. Nat. Geosci. 7, 700–701.
658	https://doi.org/10.1038/ngeo2243
659	Allen, S.T., Berghuijs, W.R., 2020. A need for incentivizing field hydrology, especially
660	in an era of open data: discussion of "The role of experimental work in
661	hydrological sciences – insights from a community survey"*. Hydrol. Sci. J. 65,
662	1262-1265. https://doi.org/10.1080/02626667.2018.1495837
663	Almagro, A., Oliveira, P.T.S., Meira Neto, A.A., Roy, T., Troch, P., 2021. CABra: a
664	novel large-sample dataset for Brazilian catchments. Hydrol. Earth Syst. Sci. 25,
665	3105-3135. https://doi.org/10.5194/hess-25-3105-2021
666	Amigo, I., 2020. When will the Amazon hit a tipping point? Nature 578, 505–507.
667	https://doi.org/10.1038/d41586-020-00508-4
668	Anderson, W., Taylor, C., McDermid, S., Ilboudo-Nébié, E., Seager, R., Schlenker, W.,
669	Cottier, F., de Sherbinin, A., Mendeloff, D., Markey, K., 2021. Violent conflict
670	exacerbated drought-related food insecurity between 2009 and 2019 in sub-

671 Saharan Africa. Nat. Food 2, 603-615. https://doi.org/10.1038/s43016-021-672 00327-4 673 Annan-Diab, F., Molinari, C., 2017. Interdisciplinarity: Practical approach to advancing 674 education for sustainability and for the Sustainable Development Goals. Int. J. 675 Manag. Educ., Principles for Responsible Management Education 15, 73-83. 676 https://doi.org/10.1016/j.ijme.2017.03.006 677 Ansah, S.O., Ahiataku, M.A., Yorke, C.K., Otu-Larbi, F., Yahaya, B., Lamptey, P.N.L., 678 Tanu, M., 2020. Meteorological Analysis of Floods in Ghana. Adv. Meteorol. 679 2020, e4230627. https://doi.org/10.1155/2020/4230627 680 Arsenault, R., Bazile, R., Ouellet Dallaire, C., Brissette, F., 2016. CANOPEX: A 681 Canadian hydrometeorological watershed database. Hydrol. Process. 30, 2734-682 2736. https://doi.org/10.1002/hyp.10880 683 Bailey, R.M., 2011. Spatial and temporal signatures of fragility and threshold proximity 684 in modelled semi-arid vegetation. Proc. R. Soc. B Biol. Sci. 278, 1064-1071. 685 https://doi.org/10.1098/rspb.2010.1750 686 Bakker, K., 2012. Water Security: Research Challenges and Opportunities. Science 337, 687 914-915. https://doi.org/10.1126/science.1226337 688 Barneveld, H., Frings, R., Hoitink, T., 2022. Massive morphological changes during the 689 2021 summer flood in the River Meuse (No. EGU22-11253). Presented at the 690 EGU22, Copernicus Meetings. https://doi.org/10.5194/egusphere-egu22-11253 691 Barron, O., Froend, R., Hodgson, G., Ali, R., Dawes, W., Davies, P., MacFarlane, D., 692 2013. Projected risks to groundwater-dependent terrestrial vegetation caused by 693 changing climate and groundwater abstraction in the Central Perth Basin, 694 Western Australia. Res. Outputs 2013. https://doi.org/10.1002/hyp.10014 695 Beniston, M., Stoffel, M., 2014. Assessing the impacts of climatic change on mountain 696 water resources. Sci. Total Environ. 493, 1129–1137. 697 https://doi.org/10.1016/j.scitotenv.2013.11.122 698 Benito, G., Brázdil, R., Herget, J., Machado, M.J., 2015. Quantitative historical 699 hydrology in Europe. Hydrol. Earth Syst. Sci. 19, 3517–3539. 700 https://doi.org/10.5194/hess-19-3517-2015 701 Bernardino, P.N., De Keersmaecker, W., Fensholt, R., Verbesselt, J., Somers, B., 702 Horion, S., 2020. Global-scale characterization of turning points in arid and

703 semi-arid ecosystem functioning. Glob. Ecol. Biogeogr. 29, 1230-1245. 704 https://doi.org/10.1111/geb.13099 705 Bertola, M., Viglione, A., Lun, D., Hall, J., Blöschl, G., 2020. Flood trends in Europe: 706 are changes in small and big floods different? Hydrol. Earth Syst. Sci. 24, 1805– 707 1822. https://doi.org/10.5194/hess-24-1805-2020 708 Blöschl, G., Bierkens, M.F.P., Chambel, A., Cudennec, C., Destouni, G., Fiori, A., 709 Kirchner, J.W., McDonnell, J.J., Savenije, H.H.G., Sivapalan, M., Stumpp, C., 710 Toth, E., Volpi, E., Carr, G., Lupton, C., Salinas, J., Széles, B., Viglione, A., 711 Aksoy, H., Allen, S.T., Amin, A., Andréassian, V., Arheimer, B., Aryal, S.K., 712 Baker, V., Bardsley, E., Barendrecht, M.H., Bartosova, A., Batelaan, O., 713 Berghuijs, W.R., Beven, K., Blume, T., Bogaard, T., Borges de Amorim, P., 714 Böttcher, M.E., Boulet, G., Breinl, K., Brilly, M., Brocca, L., Buytaert, W., 715 Castellarin, A., Castelletti, A., Chen, X., Chen, Yangbo, Chen, Yuanfang, 716 Chifflard, P., Claps, P., Clark, M.P., Collins, A.L., Croke, B., Dathe, A., David, 717 P.C., de Barros, F.P.J., de Rooij, G., Di Baldassarre, G., Driscoll, J.M., 718 Duethmann, D., Dwivedi, R., Eris, E., Farmer, W.H., Feiccabrino, J., Ferguson, 719 G., Ferrari, E., Ferraris, S., Fersch, B., Finger, D., Foglia, L., Fowler, K., 720 Gartsman, B., Gascoin, S., Gaume, E., Gelfan, A., Geris, J., Gharari, S., 721 Gleeson, T., Glendell, M., Gonzalez Bevacqua, A., González-Dugo, M.P., 722 Grimaldi, S., Gupta, A.B., Guse, B., Han, D., Hannah, D., Harpold, A., Haun, 723 S., Heal, K., Helfricht, K., Herrnegger, M., Hipsey, M., Hlaváčiková, H., 724 Hohmann, C., Holko, L., Hopkinson, C., Hrachowitz, M., Illangasekare, T.H., 725 Inam, A., Innocente, C., Istanbulluoglu, E., Jarihani, B., Kalantari, Z., Kalvans, 726 A., Khanal, S., Khatami, S., Kiesel, J., Kirkby, M., Knoben, W., Kochanek, K., 727 Kohnová, S., Kolechkina, A., Krause, S., Kreamer, D., Kreibich, H., 728 Kunstmann, H., Lange, H., Liberato, M.L.R., Lindquist, E., Link, T., Liu, J., 729 Loucks, D.P., Luce, C., Mahé, G., Makarieva, O., Malard, J., Mashtayeva, S., 730 Maskey, S., Mas-Pla, J., Mavrova-Guirguinova, M., Mazzoleni, M., Mernild, S., 731 Misstear, B.D., Montanari, A., Müller-Thomy, H., Nabizadeh, A., Nardi, F., 732 Neale, C., Nesterova, N., Nurtaev, B., Odongo, V.O., Panda, S., Pande, S., Pang, 733 Z., Papacharalampous, G., Perrin, C., Pfister, L., Pimentel, R., Polo, M.J., Post, 734 D., Prieto Sierra, C., Ramos, M.-H., Renner, M., Reynolds, J.E., Ridolfi, E., Rigon, R., Riva, M., Robertson, D.E., Rosso, R., Roy, T., Sá, J.H.M., Salvadori, 735

736	G., Sandells, M., Schaefli, B., Schumann, A., Scolobig, A., Seibert, J., Servat,
737	E., Shafiei, M., Sharma, A., Sidibe, M., Sidle, R.C., Skaugen, T., Smith, H.,
738	Spiessl, S.M., Stein, L., Steinsland, I., Strasser, U., Su, B., Szolgay, J., Tarboton,
739	D., Tauro, F., Thirel, G., Tian, F., Tong, R., Tussupova, K., Tyralis, H.,
740	Uijlenhoet, R., van Beek, R., van der Ent, R.J., van der Ploeg, M., Van Loon,
741	A.F., van Meerveld, I., van Nooijen, R., van Oel, P.R., Vidal, JP., von
742	Freyberg, J., Vorogushyn, S., Wachniew, P., Wade, A.J., Ward, P., Westerberg,
743	I.K., White, C., Wood, E.F., Woods, R., Xu, Z., Yilmaz, K.K., Zhang, Y., 2019.
744	Twenty-three unsolved problems in hydrology (UPH) – a community
745	perspective. Hydrol. Sci. J. 64, 1141–1158.
746	https://doi.org/10.1080/02626667.2019.1620507
747	Blume, T., van Meerveld, I., Weiler, M., 2018. Incentives for field hydrology and data
748	sharing: collaboration and compensation: reply to "A need for incentivizing field
749	hydrology, especially in an era of open data"*. Hydrol. Sci. J. 63, 1266–1268.
750	https://doi.org/10.1080/02626667.2018.1495839
751	Brown, R.R., Deletic, A., Wong, T.H.F., 2015. Interdisciplinarity: How to catalyse
752	collaboration. Nature 525, 315–317. https://doi.org/10.1038/525315a
753	Buitink, J., Swank, A.M., van der Ploeg, M., Smith, N.E., Benninga, HJ.F., van der
754	Bolt, F., Carranza, C.D.U., Koren, G., van der Velde, R., Teuling, A.J., 2020.
755	Anatomy of the 2018 agricultural drought in The Netherlands using in situ soil
756	moisture and satellite vegetation indices. Hydrol. Earth Syst. Sci. Discuss. 1–17.
757	https://doi.org/10.5194/hess-2020-358
758	Buitink, J., van Hateren, T.C., Teuling, A.J., 2021. Hydrological System Complexity
759	Induces a Drought Frequency Paradox. Front. Water 3.
760	https://doi.org/10.3389/frwa.2021.640976
761	Buras, A., Rammig, A., Zang, C.S., 2020. Quantifying impacts of the 2018 drought on
762	European ecosystems in comparison to 2003. Biogeosciences 17, 1655–1672.
763	https://doi.org/10.5194/bg-17-1655-2020
764	Buytaert, W., Zulkafli, Z., Grainger, S., Acosta, L., Alemie, T.C., Bastiaensen, J., De
765	Bièvre, B., Bhusal, J., Clark, J., Dewulf, A., Foggin, M., Hannah, D.M.,
766	Hergarten, C., Isaeva, A., Karpouzoglou, T., Pandeya, B., Paudel, D., Sharma,
767	K., Steenhuis, T., Tilahun, S., Van Hecken, G., Zhumanova, M., 2014. Citizen
768	science in hydrology and water resources: opportunities for knowledge

769	generation, ecosystem service management, and sustainable development. Front.
770	Earth Sci. 2.
771	Cao, Y.S., Warford, J., 2006. Evolution of integrated approaches to water resource
772	management in Europe and the United States: some lessons from experience.
773	Carvalho-Santos, C., Monteiro, A.T., Azevedo, J.C., Honrado, J.P., Nunes, J.P., 2017.
774	Climate Change Impacts on Water Resources and Reservoir Management:
775	Uncertainty and Adaptation for a Mountain Catchment in Northeast Portugal.
776	Water Resour. Manag. 31, 3355-3370. https://doi.org/10.1007/s11269-017-
777	1672-z
778	Christidis, N., Stott, P.A., 2021. The influence of anthropogenic climate change on wet
779	and dry summers in Europe. Sci. Bull. 66, 813–823.
780	https://doi.org/10.1016/j.scib.2021.01.020
781	Cortes Arevalo, V.J., Verbrugge, L.N.H., Sools, A., Brugnach, M., Wolterink, R., van
782	Denderen, R.P., Candel, J.H.J., Hulscher, S.J.M.H., 2020. Storylines for
783	practice: a visual storytelling approach to strengthen the science-practice
784	interface. Sustain. Sci. 15, 1013-1032. https://doi.org/10.1007/s11625-020-
785	00793-у
786	Couasnon, A., Eilander, D., Muis, S., Veldkamp, T.I.E., Haigh, I.D., Wahl, T.,
787	Winsemius, H.C., Ward, P.J., 2020. Measuring compound flood potential from
788	river discharge and storm surge extremes at the global scale. Nat. Hazards Earth
789	Syst. Sci. 20, 489–504. https://doi.org/10.5194/nhess-20-489-2020
790	Cui, Y., Chen, X., Gao, J., Yan, B., Tang, G., Hong, Y., 2018. Global water cycle and
791	remote sensing big data: overview, challenge, and opportunities. Big Earth Data
792	2, 282–297. https://doi.org/10.1080/20964471.2018.1548052
793	Cutter, S.L., Emrich, C.T., Gall, M., Reeves, R., 2018. Flash Flood Risk and the
794	Paradox of Urban Development. Nat. Hazards Rev. 19.
795	https://doi.org/10.1061/(ASCE)NH.1527-6996.0000268
796	Dai, L., Wörner, R., van Rijswick, H.F.M.W., 2018. Rainproof cities in the Netherlands:
797	approaches in Dutch water governance to climate-adaptive urban planning. Int.
798	J. Water Resour. Dev. 34, 652–674.
799	https://doi.org/10.1080/07900627.2017.1372273
800	Daily, G.C., 1997. Introduction: What are ecosystem services?, in: Nature's Services:
801	Societal Dependence on Natural Ecosystems. Island Press.

802	Dakos, V., Matthews, B., Hendry, A.P., Levine, J., Loeuille, N., Norberg, J., Nosil, P.,
803	Scheffer, M., De Meester, L., 2019. Ecosystem tipping points in an evolving
804	world. Nat. Ecol. Evol. 3, 355-362. https://doi.org/10.1038/s41559-019-0797-2
805	De Falco, S., Fiorentino, G., 2022. The GERD dam in the water dispute between
806	Ethiopia, Sudan and Egypt. A scenario analysis in an ecosystem approach
807	between physical and geopolitical geography. AIMS Geosci. 8, 233–253.
808	https://doi.org/10.3934/geosci.2022014
809	De Luca, P., Messori, G., Wilby, R.L., Mazzoleni, M., Di Baldassarre, G., 2020.
810	Concurrent wet and dry hydrological extremes at the global scale. Earth Syst.
811	Dyn. 11, 251–266. https://doi.org/10.5194/esd-11-251-2020
812	Denissen, J.M.C., Teuling, A.J., Reichstein, M., Orth, R., 2020. Critical Soil Moisture
813	Derived From Satellite Observations Over Europe. J. Geophys. Res.
814	Atmospheres 125. https://doi.org/10.1029/2019JD031672
815	Devoie, É.G., Craig, J.R., Connon, R.F., Quinton, W.L., 2019. Taliks: A Tipping Point
816	in Discontinuous Permafrost Degradation in Peatlands. Water Resour. Res. 55,
817	9838–9857. https://doi.org/10.1029/2018WR024488
818	Di Baldassarre, G., Wanders, N., AghaKouchak, A., Kuil, L., Rangecroft, S.,
819	Veldkamp, T.I.E., Garcia, M., van Oel, P.R., Breinl, K., Van Loon, A.F., 2018.
820	Water shortages worsened by reservoir effects. Nat. Sustain. 1, 617-622.
821	https://doi.org/10.1038/s41893-018-0159-0
822	Dijkstra, Y.M., Schuttelaars, Henk.M., Schramkowski, G.P., 2019. A Regime Shift
823	From Low to High Sediment Concentrations in a Tide-Dominated Estuary.
824	Geophys. Res. Lett. 46, 4338-4345. https://doi.org/10.1029/2019GL082302
825	Drijfhout, S., Bathiany, S., Beaulieu, C., Brovkin, V., Claussen, M., Huntingford, C.,
826	Scheffer, M., Sgubin, G., Swingedouw, D., 2015. Catalogue of abrupt shifts in
827	Intergovernmental Panel on Climate Change climate models. Proc. Natl. Acad.
828	Sci. 112, E5777–E5786. https://doi.org/10.1073/pnas.1511451112
829	Duan, W., He, B., Takara, K., Luo, P., Nover, D., Yamashiki, Y., Huang, W., 2014.
830	Anomalous atmospheric events leading to Kyushu's flash floods, July 11-14,
831	2012. Nat. Hazards 73, 1255-1267. https://doi.org/10.1007/s11069-014-1134-3
832	Dudo, A., Besley, J.C., 2016. Scientists' Prioritization of Communication Objectives for
833	Public Engagement. PLOS ONE 11, e0148867.
834	https://doi.org/10.1371/journal.pone.0148867

835 Dunne, T., Black, R.D., 1970a. An Experimental Investigation of Runoff Production in 836 Permeable Soils. Water Resour. Res. 6, 478–490. 837 https://doi.org/10.1029/WR006i002p00478 838 Dunne, T., Black, R.D., 1970b. Partial Area Contributions to Storm Runoff in a Small 839 New England Watershed. Water Resour. Res. 6, 1296–1311. 840 https://doi.org/10.1029/WR006i005p01296 841 Ehret, U., Gupta, H.V., Sivapalan, M., Weijs, S.V., Schymanski, S.J., Blöschl, G., 842 Gelfan, A.N., Harman, C., Kleidon, A., Bogaard, T.A., Wang, D., Wagener, T., 843 Scherer, U., Zehe, E., Bierkens, M.F.P., Di Baldassarre, G., Parajka, J., van Beek, L.P.H., van Griensven, A., Westhoff, M.C., Winsemius, H.C., 2014. 844 845 Advancing catchment hydrology to deal with predictions under change. Hydrol. 846 Earth Syst. Sci. 18, 649-671. https://doi.org/10.5194/hess-18-649-2014 847 Emerton, R.E., Stephens, E.M., Pappenberger, F., Pagano, T.C., Weerts, A.H., Wood, 848 A.W., Salamon, P., Brown, J.D., Hjerdt, N., Donnelly, C., Baugh, C.A., Cloke, 849 H.L., 2016. Continental and global scale flood forecasting systems. WIREs 850 Water 3, 391-418. https://doi.org/10.1002/wat2.1137 851 Figura, S., Livingstone, D.M., Hoehn, E., Kipfer, R., 2011. Regime shift in groundwater 852 temperature triggered by the Arctic Oscillation. Geophys. Res. Lett. 38. 853 https://doi.org/10.1029/2011GL049749 854 Gams, I., Gabrovec, M., 1999. Land use and human impact in the Dinaric karst. Int. J. 855 Speleol. 28, 55-70. https://doi.org/10.5038/1827-806X.28.1.4 856 Gil, Y., David, C.H., Demir, I., Essawy, B.T., Fulweiler, R.W., Goodall, J.L., 857 Karlstrom, L., Lee, H., Mills, H.J., Oh, J., Pierce, S.A., Pope, A., Tzeng, M.W., 858 Villamizar, S.R., Yu, X., 2016. Toward the Geoscience Paper of the Future: Best 859 practices for documenting and sharing research from data to software to 860 provenance. Earth Space Sci. 3, 388–415. 861 https://doi.org/10.1002/2015EA000136 862 Giupponi, C., Gain, A.K., 2017. Integrated water resources management (IWRM) for 863 climate change adaptation. Reg. Environ. Change 17, 1865–1867. 864 https://doi.org/10.1007/s10113-017-1173-x 865 Gloor, M., Brienen, R.J.W., Galbraith, D., Feldpausch, T.R., Schöngart, J., Guyot, J.-L., Espinoza, J.C., Lloyd, J., Phillips, O.L., 2013. Intensification of the Amazon 866

867 hydrological cycle over the last two decades. Geophys. Res. Lett. 40, 1729-868 1733. https://doi.org/10.1002/grl.50377 869 Greve, P., Orlowsky, B., Mueller, B., Sheffield, J., Reichstein, M., Seneviratne, S.I., 870 2014. Global assessment of trends in wetting and drying over land. Nat. Geosci. 871 7, 716–721. https://doi.org/10.1038/ngeo2247 872 Hall, C.A., Saia, S.M., Popp, A.L., Dogulu, N., Schymanski, S.J., Drost, N., van 873 Emmerik, T., Hut, R., 2022. A hydrologist's guide to open science. Hydrol. 874 Earth Syst. Sci. 26, 647-664. https://doi.org/10.5194/hess-26-647-2022 875 Hamilton, L.C., Hartter, J., Saito, K., 2015. Trust in Scientists on Climate Change and 876 Vaccines. SAGE Open 5, 2158244015602752. 877 https://doi.org/10.1177/2158244015602752 878 Held, I.M., Soden, B.J., 2006. Robust Responses of the Hydrological Cycle to Global 879 Warming. J. Clim. 19, 5686–5699. https://doi.org/10.1175/JCLI3990.1 880 Higgins, P.A.T., Chan, K.M.A., Porder, S., 2006. Bridge over a philosophical divide. 881 Evid. Policy 2, 249–255. https://doi.org/10.1332/174426406777068920 882 Hirota, M., Holmgren, M., Van Nes, E.H., Scheffer, M., 2011. Global Resilience of 883 Tropical Forest and Savanna to Critical Transitions. Science 334, 232–235. 884 https://doi.org/10.1126/science.1210657 885 Hoitink, A.J.F., Nittrouer, J.A., Passalacqua, P., Shaw, J.B., Langendoen, E.J., 886 Huismans, Y., van Maren, D.S., 2020. Resilience of River Deltas in the 887 Anthropocene. J. Geophys. Res. Earth Surf. 125, e2019JF005201. 888 https://doi.org/10.1029/2019JF005201 889 Horton, R.E., 1945. Erosional development of streams and their drainage basins; 890 hydrophysical approach to quantitative morphology. Geol. Soc. Am. Bull. 56, 891 275. https://doi.org/10.1130/0016-7606(1945)56[275:EDOSAT]2.0.CO;2 892 Hrachowitz, M., Savenije, H.H.G., Blöschl, G., McDonnell, J.J., Sivapalan, M., 893 Pomeroy, J.W., Arheimer, B., Blume, T., Clark, M.P., Ehret, U., Fenicia, F., 894 Freer, J.E., Gelfan, A., Gupta, H.V., Hughes, D.A., Hut, R.W., Montanari, A., 895 Pande, S., Tetzlaff, D., Troch, P.A., Uhlenbrook, S., Wagener, T., Winsemius, 896 H.C., Woods, R.A., Zehe, E., Cudennec, C., 2013. A decade of Predictions in 897 Ungauged Basins (PUB)—a review. Hydrol. Sci. J. 58, 1198–1255. 898 https://doi.org/10.1080/02626667.2013.803183

899 Huntington, T.G., 2006. Evidence for intensification of the global water cycle: Review 900 and synthesis. J. Hydrol. 319, 83–95. 901 https://doi.org/10.1016/j.jhydrol.2005.07.003 902 IPCC, 2021. Climate change 2021: the physical science basis. Contribution of Working 903 Group I to the Sixth Assessment Report of the Intergovernmental Panel on 904 Climate Change. Cambridge University Press. 905 Keefer, D.K., Wilson, R.C., Mark, R.K., Brabb, E.E., Brown, W.M., Ellen, S.D., Harp, 906 E.L., Wieczorek, G.F., Alger, C.S., Zatkin, R.S., 1987. Real-time landslide 907 warning during heavy rainfall. Science 238, 921–925. 908 https://doi.org/10.1126/science.238.4829.921 909 Kennedy, D., Parker, T., Woollings, T., Harvey, B., Shaffrey, L., 2016. The response of 910 high-impact blocking weather systems to climate change. Geophys. Res. Lett. 911 43, 7250–7258. https://doi.org/10.1002/2016GL069725 912 Kirchner, J.W., 2017. Science, politics, and rationality in a partisan era. Water Resour. 913 Res. 53, 3545–3549. https://doi.org/10.1002/2017WR020882 914 Kirwan, M.L., Megonigal, J.P., 2013. Tidal wetland stability in the face of human 915 impacts and sea-level rise. Nature 504, 53-60. 916 https://doi.org/10.1038/nature12856 917 Kitoh, A., Endo, H., Krishna Kumar, K., Cavalcanti, I.F.A., Goswami, P., Zhou, T., 918 2013. Monsoons in a changing world: A regional perspective in a global context. 919 J. Geophys. Res. Atmospheres 118, 3053–3065. 920 https://doi.org/10.1002/jgrd.50258 921 Klingler, C., Schulz, K., Herrnegger, M., 2021. LamaH-CE: LArge-SaMple DAta for 922 Hydrology and Environmental Sciences for Central Europe. Earth Syst. Sci. 923 Data 13, 4529-4565. https://doi.org/10.5194/essd-13-4529-2021 924 Konkol, A., Schwenk, J., Katifori, E., Shaw, J.B., 2022. Interplay of River and Tidal 925 Forcings Promotes Loops in Coastal Channel Networks. Geophys. Res. Lett. 49, 926 e2022GL098284. https://doi.org/10.1029/2022GL098284 927 Kreibich, H., Krueger, T., Van Loon, A., Mejia, A., Liu, J., McMillan, H., Castellarin, 928 A., 2017. Scientific debate of Panta Rhei research - how to advance our 929 knowledge of changes in hydrology and society? Hydrol. Sci. J. 62, 331-333. 930 https://doi.org/10.1080/02626667.2016.1209929

931	Kreienkamp, F., Philip, S.Y., Tradowsky, J.S., Kew, S.F., Lorenz, P., Arrighi, J.,
932	Belleflamme, A., Bettmann, T., Caluwaerts, S., Chan, S.C., Ciavarella, A., De
933	Cruz, L., de Vries, H., Demuth, N., Ferrone, A., Fischer, E.M., Fowler, H.J.,
934	Goergen, K., Heinrich, D., Henrichs, Y., Lenderink, G., Kaspar, F., Nilson, E.,
935	Otto, F.E.L., Ragone, F., Seneviratne, S.I., Singh, R.K., Skalevag, A., Termonia,
936	P., Thalheimer, L., van Aalst, M., Van den Bergh, J., Van de Vyver, H.,
937	Vannitsem, S., van Oldenborgh, G.J., Van Schaeybroeck, B., Vautard, R., Vonk,
938	D., Wanders, N., 2021. Rapid attribution of heavy rainfall events leading to the
939	severe flooding in Western Europe during July 2021. World Weather
940	Attribution.
941	Krishnamurthy R, P.K., Fisher, J.B., Schimel, D.S., Kareiva, P.M., 2020. Applying
942	Tipping Point Theory to Remote Sensing Science to Improve Early Warning
943	Drought Signals for Food Security. Earths Future 8, e2019EF001456.
944	https://doi.org/10.1029/2019EF001456
945	Krol, M.S., Jaeger, AK., Bronstert, A., 2003. Integrated Modeling of Climate Change
946	Impacts in Northeastern Brazil, in: Gaiser, T., Krol, M., Frischkorn, H., de
947	Araújo, J.C. (Eds.), Global Change and Regional Impacts: Water Availability
948	and Vulnerability of Ecosystems and Society in the Semiarid Northeast of
949	Brazil. Springer, Berlin, Heidelberg, pp. 43–56. https://doi.org/10.1007/978-3-
950	642-55659-3_3
951	Kumar, S., Allan, R.P., Zwiers, F., Lawrence, D.M., Dirmeyer, P.A., 2015. Revisiting
952	trends in wetness and dryness in the presence of internal climate variability and
953	water limitations over land. Geophys. Res. Lett. 42, 10,867-10,875.
954	https://doi.org/10.1002/2015GL066858
955	Kundzewicz, Z., 2008. Climate change impacts on the hydrological cycle. Ecohydrol.
956	Hydrobiol. 8, 195–203. https://doi.org/10.2478/v10104-009-0015-y
957	Kupec, P., Deutscher, J., Futter, M., 2021. Longer Growing Seasons Cause
958	Hydrological Regime Shifts in Central European Forests. Forests 12, 1656.
959	https://doi.org/10.3390/f12121656
960	Lang, D., Wiek, A., Bergmann, M., Stauffacher, M., Martens, P., Moll, P., Swilling, M.,
961	Thomas, C., 2012. Lang DJ, Wiek A, Bergmann M, Stauffacher M, Martens P,
962	Moll P, Swilling M, Thomas CJ. Transdisciplinary research in sustainability

963 science: Practice, principles, and challenges. Sustainability Science. Sustain. Sci. 964 7. https://doi.org/10.1007/s11625-011-0149-x 965 Lawton, G., 2021. Data quality for big data: Why it's a must and how to improve it. 966 URL https://www.techtarget.com/searchdatamanagement/feature/Data-quality-967 for-big-data-Why-its-a-must-and-how-to-improve-it (accessed 5.11.22). 968 Lele, S., 2009. Watershed services of tropical forests: from hydrology to economic 969 valuation to integrated analysis. Curr. Opin. Environ. Sustain. 1, 148–155. 970 https://doi.org/10.1016/j.cosust.2009.10.007 971 Lélé, S., Norgaard, R.B., 2005. Practicing Interdisciplinarity. BioScience 55, 967–975. 972 https://doi.org/10.1641/0006-3568(2005)055[0967:PI]2.0.CO;2 973 Lenderink, G., Barbero, R., Loriaux, J.M., Fowler, H.J., 2017. Super-Clausius-974 Clapeyron Scaling of Extreme Hourly Convective Precipitation and Its Relation 975 to Large-Scale Atmospheric Conditions. J. Clim. 30, 6037–6052. 976 https://doi.org/10.1175/JCLI-D-16-0808.1 977 Lenderink, G., van Meijgaard, E., 2008. Increase in hourly precipitation extremes 978 beyond expectations from temperature changes. Nat. Geosci. 1, 511–514. 979 https://doi.org/10.1038/ngeo262 980 Lenton, T.M., Rockström, J., Gaffney, O., Rahmstorf, S., Richardson, K., Steffen, W., 981 Schellnhuber, H.J., 2019. Climate tipping points — too risky to bet against. 982 Nature 575, 592–595. https://doi.org/10.1038/d41586-019-03595-0 983 Lintern, A., McPhillips, L., Winfrey, B., Duncan, J., Grady, C., 2020. Best Management 984 Practices for Diffuse Nutrient Pollution: Wicked Problems Across Urban and 985 Agricultural Watersheds. Environ. Sci. Technol. 54, 9159–9174. 986 https://doi.org/10.1021/acs.est.9b07511 987 Linton, J., Budds, J., 2014. The hydrosocial cycle: Defining and mobilizing a relational-988 dialectical approach to water. Geoforum 57, 170–180. 989 https://doi.org/10.1016/j.geoforum.2013.10.008 990 Liu, K., Courtene-Jones, W., Wang, X., Song, Z., Wei, N., Li, D., 2020. Elucidating the 991 vertical transport of microplastics in the water column: A review of sampling 992 methodologies and distributions. Water Res. 186, 116403. 993 https://doi.org/10.1016/j.watres.2020.116403 994 Liu, Y., Tian, F., Hu, H., Sivapalan, M., 2014. Socio-hydrologic perspectives of the co-995 evolution of humans and water in the Tarim River basin, Western China: the

- 996
   Taiji–Tire model. Hydrol. Earth Syst. Sci. 18, 1289–1303.

   997
   https://doi.org/10.5194/hess-18-1289-2014
- 998 Loew, A., Bell, W., Brocca, L., Bulgin, C.E., Burdanowitz, J., Calbet, X., Donner, R.V.,

Ghent, D., Gruber, A., Kaminski, T., Kinzel, J., Klepp, C., Lambert, J.-C.,

- 1000 Schaepman-Strub, G., Schröder, M., Verhoelst, T., 2017. Validation practices
- 1001 for satellite-based Earth observation data across communities. Rev. Geophys.

1002 55, 779–817. https://doi.org/10.1002/2017RG000562

- Lovejoy, T.E., Nobre, C., 2018. Amazon Tipping Point. Sci. Adv. 4, eaat2340.
  https://doi.org/10.1126/sciadv.aat2340
- Loverde-Oliveira, S.M., Huszar, V.L.M., Mazzeo, N., Scheffer, M., 2009. HydrologyDriven Regime Shifts in a Shallow Tropical Lake. Ecosystems 12, 807.

Lucas, Z., MacGregor, C., 2006. Characterization and source of oil contamination on
the beaches and seabird corpses, Sable Island, Nova Scotia, 1996–2005. Mar.
Pollut. Bull. 52, 778–789. https://doi.org/10.1016/j.marpolbul.2005.11.023

- 1010 Lutz, S.R., Popp, A., van Emmerik, T., Gleeson, T., Kalaugher, L., Möbius, K., Mudde,
- 1011 T., Walton, B., Hut, R., Savenije, H., Slater, L.J., Solcerova, A., Stoof, C.R.,
- 1012 Zink, M., 2018. HESS Opinions: Science in today's media landscape –
- 1013 challenges and lessons from hydrologists and journalists. Hydrol. Earth Syst.
- 1014 Sci. 22, 3589–3599. https://doi.org/10.5194/hess-22-3589-2018
- 1015 Madakumbura, G.D., Kim, H., Utsumi, N., Shiogama, H., Fischer, E.M., Seland, Ø.,
- Scinocca, J.F., Mitchell, D.M., Hirabayashi, Y., Oki, T., 2019. Event-to-event
  intensification of the hydrologic cycle from 1.5 °C to a 2 °C warmer world. Sci.
  Rep. 9, 3483. https://doi.org/10.1038/s41598-019-39936-2
- Marty, C., 2008. Regime shift of snow days in Switzerland. Geophys. Res. Lett. 35.
  https://doi.org/10.1029/2008GL033998

1021 Mayor, A.G., Bautista, S., Rodriguez, F., Kéfi, S., 2019. Connectivity-Mediated

- Ecohydrological Feedbacks and Regime Shifts in Drylands. Ecosystems 22,
  1497–1511. https://doi.org/10.1007/s10021-019-00366-w
- McCluney, K.E., Belnap, J., Collins, S.L., González, A.L., Hagen, E.M., Nathaniel
  Holland, J., Kotler, B.P., Maestre, F.T., Smith, S.D., Wolf, B.O., 2012. Shifting
  species interactions in terrestrial dryland ecosystems under altered water
- 1027 availability and climate change. Biol. Rev. 87, 563–582.
- 1028 https://doi.org/10.1111/j.1469-185X.2011.00209.x

1029 McMillan, H., Montanari, A., Cudennec, C., Savenije, H., Kreibich, H., Krueger, T., 1030 Liu, J., Mejia, A., Van Loon, A., Aksoy, H., Di Baldassarre, G., Huang, Y., 1031 Mazvimavi, D., Rogger, M., Sivakumar, B., Bibikova, T., Castellarin, A., Chen, 1032 Y., Finger, D., Gelfan, A., Hannah, D.M., Hoekstra, A.Y., Li, H., Maskey, S., 1033 Mathevet, T., Mijic, A., Pedrozo Acuña, A., Polo, M.J., Rosales, V., Smith, P., 1034 Viglione, A., Srinivasan, V., Toth, E., van Nooven, R., Xia, J., 2016. Panta Rhei 1035 2013–2015: global perspectives on hydrology, society and change. Hydrol. Sci. J. 61, 1174–1191. https://doi.org/10.1080/02626667.2016.1159308 1036 1037 McMillan, H.K., Westerberg, I.K., Krueger, T., 2018. Hydrological data uncertainty and its implications. WIREs Water 5, e1319. https://doi.org/10.1002/wat2.1319 1038 1039 Meyer, J., Neuper, M., Mathias, L., Zehe, E., Pfister, L., 2021. More frequent flash 1040 flood events and extreme precipitation favouring atmospheric conditions in 1041 temperate regions of Europe. Hydrol. Earth Syst. Sci. Discuss. 1–28. 1042 https://doi.org/10.5194/hess-2021-628 1043 Milly, P.C.D., Betancourt, J., Falkenmark, M., Hirsch, R.M., Kundzewicz, Z.W., 1044 Lettenmaier, D.P., Stouffer, R.J., 2008. Stationarity Is Dead: Whither Water 1045 Management? Science 319, 573–574. https://doi.org/10.1126/science.1151915 1046 Montanari, A., Young, G., Savenije, H.H.G., Hughes, D., Wagener, T., Ren, L.L., 1047 Koutsoyiannis, D., Cudennec, C., Toth, E., Grimaldi, S., Blöschl, G., Sivapalan, 1048 M., Beven, K., Gupta, H., Hipsey, M., Schaefli, B., Arheimer, B., Boegh, E., 1049 Schymanski, S.J., Di Baldassarre, G., Yu, B., Hubert, P., Huang, Y., Schumann, A., Post, D.A., Srinivasan, V., Harman, C., Thompson, S., Rogger, M., Viglione, 1050 A., McMillan, H., Characklis, G., Pang, Z., Belyaev, V., 2013. "Panta Rhei-1051 Everything Flows": Change in hydrology and society—The IAHS Scientific 1052 1053 Decade 2013–2022. Hydrol. Sci. J. 58, 1256–1275. 1054 https://doi.org/10.1080/02626667.2013.809088 1055 Mukhtarov, F., Papyrakis, E., Rieger, M., 2022. Covid-19 and WaterWater, in: 1056 Papyrakis, E. (Ed.), COVID-19 and International Development. Springer 1057 International Publishing, Cham, pp. 157–173. https://doi.org/10.1007/978-3-1058 030-82339-9\_12 1059 Nace, R.L., 1965. Status of the International Hydrological Decade. J. AWWA 57, 819-1060 823. https://doi.org/10.1002/j.1551-8833.1965.tb01468.x

1061	Nijp, J.J., Temme, A.J.A.M., van Voorn, G.A.K., Kooistra, L., Hengeveld, G.M.,
1062	Soons, M.B., Teuling, A.J., Wallinga, J., 2019. Spatial early warning signals for
1063	impending regime shifts: A practical framework for application in real-world
1064	landscapes. Glob. Change Biol. 25, 1905–1921.
1065	https://doi.org/10.1111/gcb.14591
1066	Nilson, E., 2014. Auswirkungen des Klimawandels auf das Abflussgeschehen und die
1067	Binnenschifffahrt in Deutschland : Schlussbericht KLIWAS-Projekt 4.01,
1068	KLIWAS-Schriftenreihe / BfG – KLIWAS-43/2014. Bundesanstalt für
1069	Gewässerkunde, Koblenz. https://doi.org/10.5675/KLIWAS_43/2014_4.01
1070	Nobis, K., Schumann, M., Lehmann, B., Linke, HJ., 2020. Die Anwendung der
1071	ländlichen Bodenordnung bei der Renaturierung und naturnahen Entwicklung
1072	von Fließgewässern, 1. Aufl. 2020 edition. ed. Springer Spektrum, Wiesbaden
1073	Heidelberg.
1074	Oberle, B., Bringezu, S., Hatfield-Dodds, S., Hellweg, S., Schandl, H., Clement, J.,
1075	2019. Global Resources Outlook: 2019. International Resource Panel, United
1076	Nations Envio, Paris, France.
1077	Ojea, E., Martin-Ortega, J., Chiabai, A., 2012. Defining and classifying ecosystem
1078	services for economic valuation: the case of forest water services. Environ. Sci.
1079	Policy 19-20, 1-15. https://doi.org/10.1016/j.envsci.2012.02.002
1080	Oki, T., Kanae, S., 2006. Global Hydrological Cycles and World Water Resources.
1081	Science 313, 1068–1072. https://doi.org/10.1126/science.1128845
1082	Otto, F.E.L., Wolski, P., Lehner, F., Tebaldi, C., van Oldenborgh, G.J., Hogesteeger, S.,
1083	Singh, R., Holden, P., Fučkar, N.S., Odoulami, R.C., New, M., 2018.
1084	Anthropogenic influence on the drivers of the Western Cape drought 2015-
1085	2017. Environ. Res. Lett. 13, 124010. https://doi.org/10.1088/1748-9326/aae9f9
1086	Otto, I.M., Donges, J.F., Cremades, R., Bhowmik, A., Hewitt, R.J., Lucht, W.,
1087	Rockström, J., Allerberger, F., McCaffrey, M., Doe, S.S.P., Lenferna, A.,
1088	Morán, N., van Vuuren, D.P., Schellnhuber, H.J., 2020. Social tipping dynamics
1089	for stabilizing Earth's climate by 2050. Proc. Natl. Acad. Sci. 117, 2354–2365.
1090	https://doi.org/10.1073/pnas.1900577117
1091	Owens, P.N., Batalla, R.J., Collins, A.J., Gomez, B., Hicks, D.M., Horowitz, A.J.,
1092	Kondolf, G.M., Marden, M., Page, M.J., Peacock, D.H., Petticrew, E.L.,
1093	Salomons, W., Trustrum, N.A., 2005. Fine-grained sediment in river systems:

1094 environmental significance and management issues. River Res. Appl. 21, 693-1095 717. https://doi.org/10.1002/rra.878 1096 Pappenberger, F., Cloke, H.L., Parker, D.J., Wetterhall, F., Richardson, D.S., Thielen, 1097 J., 2015. The monetary benefit of early flood warnings in Europe. Environ. Sci. 1098 Policy 51, 278–291. https://doi.org/10.1016/j.envsci.2015.04.016 1099 Paprotny, D., Sebastian, A., Morales-Nápoles, O., Jonkman, S.N., 2018. Trends in flood 1100 losses in Europe over the past 150 years. Nat. Commun. 9, 1985. https://doi.org/10.1038/s41467-018-04253-1 1101 1102 Payraudeau, Gregoire, 2012. Modelling pesticides transfer to surface water at the 1103 catchment scale: a multi-criteria analysis. Agron. Sustain. Dev. 32, 479-500. 1104 https://doi.org/10.1007/s13593-011-0023-3 1105 Peleg, N., Marra, F., Fatichi, S., Molnar, P., Morin, E., Sharma, A., Burlando, P., 2018. 1106 Intensification of Convective Rain Cells at Warmer Temperatures Observed from High-Resolution Weather Radar Data. J. Hydrometeorol. 19, 715–726. 1107 1108 https://doi.org/10.1175/JHM-D-17-0158.1 1109 Pendergrass, A.G., Knutti, R., Lehner, F., Deser, C., Sanderson, B.M., 2017. 1110 Precipitation variability increases in a warmer climate. Sci. Rep. 7, 17966. 1111 https://doi.org/10.1038/s41598-017-17966-y 1112 Pijl, A., Brauer, C.C., Sofia, G., Teuling, A.J., Tarolli, P., 2018. Hydrologic impacts of changing land use and climate in the Veneto lowlands of Italy. Anthropocene 1113 1114 22, 20-30. https://doi.org/10.1016/j.ancene.2018.04.001 1115 Piper, D., Kunz, M., Ehmele, F., Mohr, S., Mühr, B., Kron, A., Daniell, J., 2016. Exceptional sequence of severe thunderstorms and related flash floods in May 1116 1117 and June 2016 in Germany – Part 1: Meteorological background. Nat. Hazards 1118 Earth Syst. Sci. 16, 2835–2850. https://doi.org/10.5194/nhess-16-2835-2016 1119 Popp, A.L., Lutz, S.R., Khatami, S., van Emmerik, T.H.M., Knoben, W.J.M., 2019. A 1120 Global Survey on the Perceptions and Impacts of Gender Inequality in the Earth 1121 and Space Sciences. Earth Space Sci. 6, 1460–1468. https://doi.org/10.1029/2019EA000706 1122 1123 Prasad, N., 2006. Privatisation Results: Private Sector Participation in Water Services 1124 After 15 Years. Dev. Policy Rev. 24, 669–692. https://doi.org/10.1111/j.1467-1125 7679.2006.00353.x

1126	Raška, P., Bezak, N., Ferreira, C.S.S., Kalantari, Z., Banasik, K., Bertola, M., Bourke,
1127	M., Cerdà, A., Davids, P., Madruga de Brito, M., Evans, R., Finger, D.C.,
1128	Halbac-Cotoara-Zamfir, R., Housh, M., Hysa, A., Jakubínský, J., Solomun,
1129	M.K., Kaufmann, M., Keesstra, S., Keles, E., Kohnová, S., Pezzagno, M.,
1130	Potočki, K., Rufat, S., Seifollahi-Aghmiuni, S., Schindelegger, A., Šraj, M.,
1131	Stankunavicius, G., Stolte, J., Stričević, R., Szolgay, J., Zupanc, V., Slavíková,
1132	L., Hartmann, T., 2022. Identifying barriers for nature-based solutions in flood
1133	risk management: An interdisciplinary overview using expert community
1134	approach. J. Environ. Manage. 310, 114725.
1135	https://doi.org/10.1016/j.jenvman.2022.114725
1136	Rockström, J., Steffen, W., Noone, K., Persson, Å., Chapin, F.S.I., Lambin, E., Lenton,
1137	T.M., Scheffer, M., Folke, C., Schellnhuber, H.J., Nykvist, B., de Wit, C.A.,
1138	Hughes, T., van der Leeuw, S., Rodhe, H., Sörlin, S., Snyder, P.K., Costanza,
1139	R., Svedin, U., Falkenmark, M., Karlberg, L., Corell, R.W., Fabry, V.J., Hansen,
1140	J., Walker, B., Liverman, D., Richardson, K., Crutzen, P., Foley, J., 2009.
1141	Planetary Boundaries: Exploring the Safe Operating Space for Humanity. Ecol.
1142	Soc. 14, art32. https://doi.org/10.5751/ES-03180-140232
1143	Rosier, S.H.R., Reese, R., Donges, J.F., De Rydt, J., Gudmundsson, G.H., Winkelmann,
1144	R., 2021. The tipping points and early warning indicators for Pine Island
1145	Glacier, West Antarctica. The Cryosphere 15, 1501–1516.
1146	https://doi.org/10.5194/tc-15-1501-2021
1147	Rotzoll, K., Fletcher, C.H., 2013. Assessment of groundwater inundation as a
1148	consequence of sea-level rise. Nat. Clim. Change 3, 477–481.
1149	https://doi.org/10.1038/nclimate1725
1150	Russell, C., Waters, C.N., Himson, S., Holmes, R., Burns, A., Zalasiewicz, J., Williams,
1151	M., 2021. Geological evolution of the Mississippi River into the Anthropocene.
1152	Anthr. Rev. 8, 115–140. https://doi.org/10.1177/20530196211045527
1153	Savenije, H.H.G., Van der Zaag, P., 2008. Integrated water resources management:
1154	Concepts and issues. Phys. Chem. Earth Parts ABC, Integrated Water Resources
1155	Management in a Changing World 33, 290–297.
1156	https://doi.org/10.1016/j.pce.2008.02.003

1157	Scheffer, M., Bascompte, J., Brock, W.A., Brovkin, V., Carpenter, S.R., Dakos, V.,
1158	Held, H., van Nes, E.H., Rietkerk, M., Sugihara, G., 2009. Early-warning signals
1159	for critical transitions. Nature 461, 53–59. https://doi.org/10.1038/nature08227
1160	Scheffer, M., Carpenter, S.R., Lenton, T.M., Bascompte, J., Brock, W., Dakos, V., van
1161	de Koppel, J., van de Leemput, I.A., Levin, S.A., van Nes, E.H., Pascual, M.,
1162	Vandermeer, J., 2012. Anticipating critical transitions. Science 338, 344–348.
1163	https://doi.org/10.1126/science.1225244
1164	Scott, C.A., Vicuña, S., Blanco-Gutiérrez, I., Meza, F., Varela-Ortega, C., 2014.
1165	Irrigation efficiency and water-policy implications for river basin resilience.
1166	Hydrol. Earth Syst. Sci. 18, 1339–1348. https://doi.org/10.5194/hess-18-1339-
1167	2014
1168	Seidl, R., Barthel, R., 2017. Linking scientific disciplines: Hydrology and social
1169	sciences. J. Hydrol. 550, 441-452. https://doi.org/10.1016/j.jhydrol.2017.05.008
1170	Sene, K., 2010. Hydrometeorology.
1171	Seneviratne, S.I., Corti, T., Davin, E.L., Hirschi, M., Jaeger, E.B., Lehner, I., Orlowsky,
1172	B., Teuling, A.J., 2010. Investigating soil moisture-climate interactions in a
1173	changing climate: A review. Earth-Sci. Rev. 99, 125–161.
1174	https://doi.org/10.1016/j.earscirev.2010.02.004
1175	Serajuddin, U., Fantom, N. J., Fu, H., Purdie, E., Pirlea, A. F., Khokhar, T. A., &
1176	Whitby, A. M. (2017). Atlas of sustainable development goals 2017: world
1177	development indicators. Disclosure.
1178	Sivapalan, M., Takeuchi, K., Franks, S.W., Gupta, V.K., Karambiri, H., Lakshmi, V.,
1179	Liang, X., McDonnell, J.J., Mendiondo, E.M., O'Connell, P.E., Oki, T.,
1180	Pomeroy, J.W., Schertzer, D., Uhlenbrook, S., Zehe, E., 2003. IAHS Decade on
1181	Predictions in Ungauged Basins (PUB), 2003–2012: Shaping an exciting future
1182	for the hydrological sciences. Hydrol. Sci. J. 48, 857–880.
1183	https://doi.org/10.1623/hysj.48.6.857.51421
1184	Sorensen, J.H., 2000. Hazard Warning Systems: Review of 20 Years of Progress. Nat.
1185	Hazards Rev. 1, 119–125. https://doi.org/10.1061/(ASCE)1527-
1186	6988(2000)1:2(119)
1187	Stall, S., Robinson, E., Wyborn, L., Yarmey, L., Parsons, M., Lehnert, K., Cutcher-
1188	Gershenfeld, J., Nosek, B., Hanson, B., 2017. Enabling FAIR Data Across the
1189	Earth and Space Sciences. Eos. https://doi.org/10.1029/2017EO088425

1190	Steffen, W., Richardson, K., Rockström, J., Cornell, S.E., Fetzer, I., Bennett, E.M.,
1191	Biggs, R., Carpenter, S.R., de Vries, W., de Wit, C.A., Folke, C., Gerten, D.,
1192	Heinke, J., Mace, G.M., Persson, L.M., Ramanathan, V., Reyers, B., Sörlin, S.,
1193	2015. Planetary boundaries: Guiding human development on a changing planet.
1194	Science 347, 1259855. https://doi.org/10.1126/science.1259855
1195	Steffen, W., Rockström, J., Richardson, K., Lenton, T.M., Folke, C., Liverman, D.,
1196	Summerhayes, C.P., Barnosky, A.D., Cornell, S.E., Crucifix, M., Donges, J.F.,
1197	Fetzer, I., Lade, S.J., Scheffer, M., Winkelmann, R., Schellnhuber, H.J., 2018.
1198	Trajectories of the Earth System in the Anthropocene. Proc. Natl. Acad. Sci.
1199	115, 8252-8259. https://doi.org/10.1073/pnas.1810141115
1200	Strober, M.H., 2006. Habits of the Mind: Challenges for Multidisciplinary Engagement.
1201	Soc. Epistemol. 20, 315-331. https://doi.org/10.1080/02691720600847324
1202	Sutanto, S.J., van der Weert, M., Wanders, N., Blauhut, V., Van Lanen, H.A.J., 2019.
1203	Moving from drought hazard to impact forecasts. Nat. Commun. 10, 4945.
1204	https://doi.org/10.1038/s41467-019-12840-z
1205	Sutanto, S.J., Wetterhall, F., Lanen, H.A.J.V., 2020. Hydrological drought forecasts
1206	outperform meteorological drought forecasts. Environ. Res. Lett. 15, 084010.
1207	https://doi.org/10.1088/1748-9326/ab8b13
1208	Szklarek, S., Górecka, A., Wojtal-Frankiewicz, A., 2022. The effects of road salt on
1209	freshwater ecosystems and solutions for mitigating chloride pollution - A
1210	review. Sci. Total Environ. 805, 150289.
1211	https://doi.org/10.1016/j.scitotenv.2021.150289
1212	Talke, S.A., Jay, D.A., 2013. Nineteenth Century North American and Pacific Tidal
1213	Data: Lost or Just Forgotten? J. Coast. Res. 29, 118–127.
1214	https://doi.org/10.2112/JCOASTRES-D-12-00181.1
1215	Task Force Fact-finding hoogwater 2021, 2021. Hoogwater 2021; Feiten en Duiding.
1216	Expertisenetwerk waterveiligheid.
1217	Tennant, J.P., Waldner, F., Jacques, D.C., Masuzzo, P., Collister, L.B., Hartgerink,
1218	Chris.H.J., 2016. The academic, economic and societal impacts of Open Access:
1219	an evidence-based review. F1000Research 5, 632.
1220	https://doi.org/10.12688/f1000research.8460.3

1221	Tiselius, P., Magnusson, K., 2017. Toxicity of treated bilge water: The need for revised
1222	regulatory control. Mar. Pollut. Bull. 114, 860–866.
1223	https://doi.org/10.1016/j.marpolbul.2016.11.010
1224	Underwood, E.C., Hollander, A.D., Flint, L.E., Flint, A.L., Safford, H.D., 2018. Climate
1225	Change Impacts on Hydrological Services in Southern California.
1226	Environmental Research Letters 13, no. 12: 124019.
1227	https://doi.org/10.1088/1748-9326/aaeb59.
1228	United Nations, 2015. Transforming our world: The 2030 agenda for sustainable
1229	development.
1230	van de Vijsel, R.C., van Belzen, J., Bouma, T.J., van der Wal, D., van de Koppel, J.,
1231	2021. Algal-Induced Biogeomorphic Feedbacks Lay the Groundwork for
1232	Coastal Wetland Development. J. Geophys. Res. Biogeosciences 126,
1233	e2021JG006515. https://doi.org/10.1029/2021JG006515
1234	van der Velde, Y., Temme, A.J.A.M., Nijp, J.J., Braakhekke, M.C., van Voorn, G.A.K.,
1235	Dekker, S.C., Dolman, A.J., Wallinga, J., Devito, K.J., Kettridge, N., Mendoza,
1236	C.A., Kooistra, L., Soons, M.B., Teuling, A.J., 2021. Emerging forest-peatland
1237	bistability and resilience of European peatland carbon stores. Proc. Natl. Acad.
1238	Sci. U. S. A. 118, e2101742118. https://doi.org/10.1073/pnas.2101742118
1239	van Emmerik, T., Popp, A., Solcerova, A., Müller, H., Hut, R., 2018. Reporting
1240	negative results to stimulate experimental hydrology: discussion of "The role of
1241	experimental work in hydrological sciences – insights from a community
1242	survey." Hydrol. Sci. J. 63, 1269–1272.
1243	https://doi.org/10.1080/02626667.2018.1493203
1244	van Emmerik, T., Schwarz, A., 2020. Plastic debris in rivers. WIREs Water 7, e1398.
1245	https://doi.org/10.1002/wat2.1398
1246	van Loon, A.F., 2015. Hydrological drought explained. WIREs Water 2, 359-392.
1247	https://doi.org/10.1002/wat2.1085
1248	Van Noorden, R., 2015. Interdisciplinary research by the numbers. Nat. News 525, 306.
1249	https://doi.org/10.1038/525306a
1250	Venhuizen, G.J., Hut, R., Albers, C., Stoof, C.R., Smeets, I., 2019. Flooded by jargon:
1251	how the interpretation of water-related terms differs between hydrology experts
1252	and the general audience. Hydrol. Earth Syst. Sci. 23, 393–403.
1253	https://doi.org/10.5194/hess-23-393-2019

1254 Verbesselt, J., Umlauf, N., Hirota, M., Holmgren, M., Nes, E.H. van, Herold, M., 1255 Zeileis, A., Scheffer, M., 2016. Remotely sensed resilience of tropical forests. 1256 Nat. Clim. Change 6, 1028–1031. 1257 Vicente-Serrano, S.M., Domínguez-Castro, F., McVicar, T.R., Tomas-Burguera, M., 1258 Peña-Gallardo, M., Noguera, I., López-Moreno, J.I., Peña, D., El Kenawy, A., 1259 2020. Global characterization of hydrological and meteorological droughts under future climate change: The importance of timescales, vegetation-CO2 1260 feedbacks and changes to distribution functions. Int. J. Climatol. 40, 2557–2567. 1261 1262 https://doi.org/10.1002/joc.6350 1263 Vörösmarty, C.J., McIntyre, P.B., Gessner, M.O., Dudgeon, D., Prusevich, A., Green, 1264 P., Glidden, S., Bunn, S.E., Sullivan, C.A., Liermann, C.R., Davies, P.M., 2010. 1265 Global threats to human water security and river biodiversity. Nature 467, 555– 1266 561. https://doi.org/10.1038/nature09440 1267 Vörösmarty, C.J., Sahagian, D., 2000. Anthropogenic Disturbance of the Terrestrial 1268 Water Cycle. BioScience 50, 753-765. https://doi.org/10.1641/0006-1269 3568(2000)050[0753:ADOTTW]2.0.CO;2 1270 Wahl, T., Jain, S., Bender, J., Meyers, S.D., Luther, M.E., 2015. Increasing risk of 1271 compound flooding from storm surge and rainfall for major US cities. Nat. Clim. 1272 Change 5, 1093–1097. https://doi.org/10.1038/nclimate2736 1273 Waldschläger, K., Brückner, M.Z.M., Carney Almroth, B., Hackney, C.R., Adyel, T.M., 1274 Alimi, O.S., Belontz, S.L., Cowger, W., Doyle, D., Gray, A., Kane, I., Kooi, M., 1275 Kramer, M., Lechthaler, S., Michie, L., Nordam, T., Pohl, F., Russell, C., Thit, 1276 A., Umar, W., Valero, D., Varrani, A., Warrier, A.K., Woodall, L.C., Wu, N., 1277 2022. Learning from natural sediments to tackle microplastics challenges: A 1278 multidisciplinary perspective. Earth-Sci. Rev. 228, 104021. 1279 https://doi.org/10.1016/j.earscirev.2022.104021 1280 Ward, P.J., Couasnon, A., Eilander, D., Haigh, I.D., Hendry, A., Muis, S., Veldkamp, 1281 T.I.E., Winsemius, H.C., Wahl, T., 2018. Dependence between high sea-level 1282 and high river discharge increases flood hazard in global deltas and estuaries. 1283 Environ. Res. Lett. 13, 084012. https://doi.org/10.1088/1748-9326/aad400 1284 Wasko, C., Shao, Y., Vogel, E., Wilson, L., Wang, Q.J., Frost, A., Donnelly, C., 2021. 1285 Understanding trends in hydrologic extremes across Australia. J. Hydrol. 593, 1286 125877. https://doi.org/10.1016/j.jhydrol.2020.125877

1287 Webster, J.R., Knoepp, J., Swank, W., Miniat, C., 2016. Evidence for a regime shift in 1288 nitrogen export from a forested watershed. Ecosystems 19, 881-895. 1289 https://doi.org/10.1007/s10021-016-9974-1 1290 West, H., Quinn, N., Horswell, M., 2019. Remote sensing for drought monitoring & 1291 impact assessment: Progress, past challenges and future opportunities. Remote 1292 Sens. Environ. 232, 111291. https://doi.org/10.1016/j.rse.2019.111291 1293 Wilby, R.L., 2019. A global hydrology research agenda fit for the 2030s. Hydrol. Res. 50, 1464-1480. https://doi.org/10.2166/nh.2019.100 1294 1295 Wilkinson, M.D., Dumontier, M., Aalbersberg, Ij.J., Appleton, G., Axton, M., Baak, A., 1296 Blomberg, N., Boiten, J.-W., da Silva Santos, L.B., Bourne, P.E., Bouwman, J., 1297 Brookes, A.J., Clark, T., Crosas, M., Dillo, I., Dumon, O., Edmunds, S., Evelo, 1298 C.T., Finkers, R., Gonzalez-Beltran, A., Gray, A.J.G., Groth, P., Goble, C., 1299 Grethe, J.S., Heringa, J., 't Hoen, P.A.C., Hooft, R., Kuhn, T., Kok, R., Kok, J., 1300 Lusher, S.J., Martone, M.E., Mons, A., Packer, A.L., Persson, B., Rocca-Serra, 1301 P., Roos, M., van Schaik, R., Sansone, S.-A., Schultes, E., Sengstag, T., Slater, 1302 T., Strawn, G., Swertz, M.A., Thompson, M., van der Lei, J., van Mulligen, E., 1303 Velterop, J., Waagmeester, A., Wittenburg, P., Wolstencroft, K., Zhao, J., Mons, 1304 B., 2016. The FAIR Guiding Principles for scientific data management and stewardship. Sci. Data 3, 160018. https://doi.org/10.1038/sdata.2016.18 1305 1306 World bank group, 2021. Global Water Security and Sanitation Partnership Annual 1307 Report 2021. Ziegler, A.D., Sheffield, J., Maurer, E.P., Nijssen, B., Wood, E.F., Lettenmaier, D.P., 1308 1309 2003. Detection of Intensification in Global- and Continental-Scale 1310 Hydrological Cycles: Temporal Scale of Evaluation. J. Clim. 16, 535–547. 1311 https://doi.org/10.1175/1520-0442(2003)016<0535:DOIIGA>2.0.CO;2 1312 Zipper, S.C., Jaramillo, F., Wang-Erlandsson, L., Cornell, S.E., Gleeson, T., Porkka, 1313 M., Häyhä, T., Crépin, A.-S., Fetzer, I., Gerten, D., Hoff, H., Matthews, N., 1314 Ricaurte-Villota, C., Kummu, M., Wada, Y., Gordon, L., 2020. Integrating the 1315 Water Planetary Boundary With Water Management From Local to Global 1316 Scales. Earths Future 8, e2019EF001377. 1317 https://doi.org/10.1029/2019EF001377 1318 Zscheischler, J., Westra, S., van den Hurk, B.J.J.M., Seneviratne, S.I., Ward, P.J., Pitman, A., AghaKouchak, A., Bresch, D.N., Leonard, M., Wahl, T., Zhang, X., 1319

- 1320 2018. Future climate risk from compound events. Nat. Clim. Change 8, 469–
- 1321 477. https://doi.org/10.1038/s41558-018-0156-3
- 1322
- 1323

## 1324 Supporting information

1325 We invite other ECS to continue the discussion on the IAHS SD. Here we provide a

- 1326 guideline based on the discussion sessions for this initiative. Depending on the session,
- 1327 we deviated slightly from the schedule below responding to the course of the
- 1328 discussion. The schedule describes a one-hour session with 20-40 people, which could
- 1329 be extended to accommodate for more interaction. After the schedule, we list the
- 1330 questions that served as input for the discussion. The questions evolved over the course
- 1331 of the six discussion sessions. To provide insight in this evolution, the questions are
- 1332 presented below per session. These questions were discussed in small groups, after
- 1333 which answers were shared in a plenary round and discussed together.
- 1334 Session schedule
- 1335 Introduction (5 min)

1336	•	History of the decades
1337	•	Aim of the initiative

- Planning of the session
- Questions
- 1340 Break-out groups (25 min)
- Discussing the questions
- 1342 4-5 people
- As diverse as possible (institute, sub-discipline)
- 1344 Plenary explanation (10 min)
- Summarizing outcome of break-out groups

1346	• 1-2 min per group
1347	
1348	Plenary discussion (20 min)
1349	• Reacting to other groups
1350	• Answering the prepared questions
1351	Questions per session
1352	Session 1 to 3 (Wageningen University and Research, Technische Universiteit
1353	Delft, Luxembourg Institute of Science and Technology)
1354	• What is a paper all members of your group could collaborate on?
1355	• What is the bigger theme around this paper? Is this suitable as a theme for a
1356	hydrological decade?
1357	• What do you expect to be key words for hydrology in the near future?
1358	• What should be the focus of the next hydrological decade?
1359	Session 4 (Karlsruhe Institute of Technology)
1360	• What do you expect to be key words for hydrology in the near future?
1361	• What should be the focus of the next hydrological decade?
1362	• Which of these themes do you think are relevant for the next decade?
1363	1. Modelling for food security
1364	2. Adaptation to the intensification of the hydrological cycle
1365	3. Tipping points in hydrology
1366	4. Integration of diverse data into models
1367	5. Interdisciplinary solutions for deltas under stress

1368	6. Multi/transdisciplinarity in hydrology: Enhancing the connection
1369	between science and engineering
1370	• What do you think is missing from this list?
1371	Session 5 (University of Zürich)
1372	• Which themes could you form within these categories?
1373	1. Climate change – Extremes – Droughts – Floods – Intensified water
1374	cycle – Tipping points
1375	2. Machine learning – AI – Big data – Citizen science – Open science –
1376	Remote sensing
1377	3. Inter/multidisciplinarity – Science+engineering
1378	4. Impacts – Water-Food-Energy – Nature-based solutions
1379	5. Vulnerable areas – Scaling – Human impact
1380	• Feel free to add or mix & match!
1381	Session 6 (University of Freiburg)
1382	• Themes
1383	1. Tipping points and thresholds in hydrology
1384	2. Intensification of the hydrological cycle
1385	3. Water, food, and energy security
1386	• Trends
1387	1. Big data
1388	2. Bridging science and practice
1389	3. Open science
1390	4. Inter- and multidisciplinarity
1391	• Do you agree with the themes and trends?

• What would be the research questions tackled in the proposed themes?