1	Onsite Sanitation Systems and Contamination of
2	Groundwater: A Systematic Review of the Evidence for
3	Risk using the Source-Pathway-Receptor Model
4	
5	Maureen Mbae ^a , Paul Hansen ^b , Celia Way ^a , Freya Mills ^b , Juliet Willetts ^b Tim Foster
6	^b , Barbara Evans ^a
7	^a School of Civil Engineering, University of Leeds, UK
8	^b Institute for Sustainable Futures, University of Technology Sydney, Australia
9	
10	Keywords
11	Pit Latrines
12	Septic Tanks
13	Faecal Pathogens
14	Nitrogen
15	Groundwater
16	Source-Pathway-Receptor
17	
18	Abstract

The level of risk that onsite sanitation systems (OSS) pose to groundwater quality remains uncertain. The link between contamination and OSS can only be proved if the source, pathway, and receptor (SPR) are investigated and confirmed when assessing contamination. The literature on the connection between OSS and groundwater contamination has been reviewed several times. However, previous reviews have made limited assessments of the extent to which the literature confirms that the source of contamination is an OSS, that a

pathway has been identified, and that the receptor is groundwater, mainly due to uncertainties
or insufficiencies in reported methodologies.

A systematic review was conducted on published studies with the aim of establishing the state of knowledge of groundwater contamination from onsite sanitation systems that infiltrate wastewater into ground, such as pit latrines and septic tank systems. The quality of the methods used to establish the source, pathway and receptor was assessed. The review focussed on three main contaminants: bacteria, viruses, and nitrates.

Scopus, PubMed, and Web of Science databases were searched, screening criterion developed and applied, and 60 eligible papers were identified. 35 of these were rated as having a "*strong methodology*". The selected studies were assessed to identify areas of knowledge regarding the interaction of OSS with groundwater where there is strong supportive evidence and where there are knowledge gaps.

The review supports previous work that has concluded that the removal and transport of contaminants from OSS to groundwater is complex and varies significantly according to local conditions, including the nature of the ground materials, groundwater levels, ground moisture and other factors. This variability means simple siting guidelines based on horizontal separation are not reliable.

Though not always recognised in the literature, formation of a biological layer is important for removal of microbial pathogens. This layer takes months to form which impacts the performance of OSS that are new or subject to highly variable loading or sudden increases in hydraulic load.

46 Under ideal conditions of an unsaturated zone comprising fine material (sands, silts, loams 47 with some clay content, Faecal indicator bacteria can be reduced to detection limits within 10 48 metres distance. However, ideal conditions are very often not present. Multiple studies showed 49 the presence of viruses in the absence of faecal indicator bacteria. Contamination can also 50 occur via localised pathways, but these have not been thoroughly investigated. Contribution

51 of the ingress of contaminated surface water into faulty boreholes/wells and contamination of 52 wells through the spigot or spout from users are both often significant yet not adequately 53 covered in the included literature.

The review established that it is extremely difficult to eliminate the risk of groundwater contamination when OSS effluent is discharged into the subsurface. Generally, it seems unsafe to assume that contamination can be prevented in areas where OSS occur with any frequency.

58 1. Introduction

59 Over the last twenty years the number of people in the world using onsite sanitation systems 60 (OSS) has been growing at a rate of 4% per year (1). It was estimated that as of 2020, 61 improved onsite sanitation was more common than offsite sewer connections (2). At the same 62 time, the use of groundwater for drinking water is on an upward trend. This is sometimes 63 fuelled by increasing water scarcity due to climatic factors and the high levels of surface water 64 contamination (3) and is exacerbated by the failure of urban water service operators to extend 65 piped water to rapidly growing low income settlements. Half of the world's population relies on groundwater sources, and treatment prior to drinking may be limited. It is often therefore 66 67 posited that public health maybe at increasing risk due to the rising combination of onsite 68 sanitation systems and extraction of groundwater for drinking (4)

69 The term OSS has been used in literature to cover a very broad range of systems. In this 70 paper, we mean systems that contain, store and/or partially treat human excreta and 71 wastewater on the same premises they are produced, and intentionally allow the liquid portion 72 of the waste to leach into the ground. These are commonly in the form of pit latrines (including dry pits and wet pits such as pour flush or flush latrines) and septic tanks connected to an 73 74 infiltrating system such as soak pits. Systems that allow the liquid fraction to be removed from 75 the site through methods other than ground infiltration (such as a septic tank connected to a 76 sewer or open drain) are also common but were not considered in this review.

77 The literature covering the connection between OSS and groundwater contamination has 78 been reviewed several times. An early review was conducted in 1982 with the aim of 79 understanding the state of knowledge around movement of microorganisms and nitrates through both unsaturated and saturated zones surrounding pit latrines (5). The review covered 80 81 literature on field investigations, laboratory studies, case histories of groundwater pollution 82 and studies on the capacity of soils to remove bacteria and viruses. It aimed to use this 83 information to assess the risks to groundwater from OSS in "developing countries" (5). More 84 recently, Graham and Polizzotto (6) conducted a systematic review of empirical studies of the 85 impacts of pit latrines on groundwater guality. They found twenty-four studies that either 86 directly assessed the transport of contaminants or used statistical methods to estimate the 87 risk associated with the presence of pit latrines.

88 Both these reviews highlighted some common understanding of contaminant transport from 89 an OSS to groundwater. They showed evidence that a biological layer (variously referred to 90 as a 'biofilm', 'clogging layer', 'scum mat' or 'biomat') progressively develops around a pit 91 latrine after the initial period of use and is crucial for removal of microbial contaminants, (5, 6). 92 Further reduction in pathogens occurred when effluent passed through an unsaturated zone. 93 The presence of more than 2m of unsaturated fine soil and a hydraulic loading less than 50 94 mm/d was found to reduce microbial contaminants to minimal levels (5). Saturated conditions 95 or fissured bedrocks over a shallow soil layer resulted in greater horizontal travel distances of 96 up to 25m for bacteria, 50m for viruses and 26m for chemicals (6). Some bacterial and viral 97 species adsorbed to various ground media may be desorbed during heavy rainfall which can 98 rapidly increase concentrations and risk of groundwater contamination (5).

99 Both reviews highlighted nitrate as the chemical contaminant of most concern. Organic 100 nitrogen in waste converts to ammonia as it breaks down in a pit or septic tank. The 101 unsaturated zone was typically aerobic, and hence this ammonia was rapidly oxidised to 102 nitrate. No evidence was found in the reviews to indicate appreciable accumulation of 103 ammonia in groundwater, though this is theoretically possible if sub-surface conditions remain

104 anaerobic (6). Nitrate may be removed through denitrification in either the unsaturated zone 105 or the aquifer given a low or zero oxygen environment and the presence of an electron donor, 106 which though often organic carbon, could be inorganic compounds such as reduced iron or 107 sulphur (5) (7). Nitrate concentrations may also be reduced by dilution in the aguifer, with the 108 amount of reduction depending on the recharge rate of the aquifer compared to the load from 109 OSS. However, denitrification does not always occur, and dilution may be limited. 110 Concentrations of nitrate in groundwater above drinking water standards have been regularly 111 found and attributed to OSS (6).

The reviews also concluded that it is exceedingly difficult to rely on simple siting guidelines such as a horizontal distance between an OSS and a well or bore due to the high variability in contaminant removal in different ground conditions and the limited understanding of the mechanisms and conditions that affect contaminant removal. They concluded there is a need to empirically test current siting guidelines (5); (6).

117 Another review conducted by Pang (8) reviewed the available literature on microbial removal 118 rates in different ground conditions and compiled 87 datasets covering both bacteria and virus removal. Removal rates were calculated and expressed as log₁₀ organisms removed per 119 120 metre in order to provide a dataset that could be used to estimate safe setback distances from 121 an OSS. The data was split into removal rates for soils (defined as the first 1m of ground 122 comprising the biologically active layer), vadose zone (defined as the unsaturated zone from 123 the end of the soil to the groundwater table) and aguifers. The data show microbial removal 124 rates in the biologically active soils between 0.1 to 10 \log_{10} removal per metre, 0.1 to 1 \log_{10} 125 per metre in the vadose zone and aquifer removal rates varying from 10⁻⁴ per metre for karst 126 limestone to 1 \log_{10} per metre for sand aquifers (8). Such high variability of removal rates with 127 different sub-surface conditions explains how in one set of sub-surface conditions 128 investigators can find faecal indicator bacteria (FIB) are reduced to minimal levels with 2m of 129 unsaturated zone (5), while in different sub-surface conditions, groundwater contamination is 130 measured up to 50m from pit latrines (6).

131 These three previous reviews considered the different categories of pathogens: protozoa, 132 helminths, bacteria, and viruses but came to differing conclusions about their removal rates. 133 Lewis, Foster (5) assumed the large size of helminths and protozoa would ensure they are 134 effectively strained out in a short distance and found only sparse information on viruses, so 135 primarily focussed on FIB. Graham and Polizzotto (6) found no studies assessing protozoa or 136 helminths and only one study on viruses that met their systematic review criteria. They 137 concluded that there is a greater travel distance for viruses than FIB (6). However, Pang (8), 138 who used a much broader data set, concluded that virus removal rates were of the same order 139 of magnitude as bacteria, and did not report any data on helminths and limited data on 140 protozoa.

141 In 2014, a general review of groundwater contamination covering all potential sources was 142 conducted in USA and Canada. Forty-five studies were identified where the presence of 143 pathogens in groundwater was attributed to septic tanks. However, the review did not explore 144 the validity of the attribution reported (9).

145 Most of studies included in previous reviews fail to rule out indirect/localised pathways of contamination seen in the aquifer. This is important as contamination could have multiple other 146 147 pathways such as animal or human waste entering through defects in well or bore 148 construction, or contamination of hand pumps and tube wells at the point of collection. It has 149 been argued that these are the more significant source of contamination, at least in some 150 circumstances (10). This study therefore sets out to update previous reviews but expand on 151 them by using a "source-pathway-receptor" (SPR) approach (11). The SPR is used both to 152 structure the literature search and to assess the quality of evidence in the literature. It requires 153 that a study clearly identifies OSS as a source; shows a viable pathway for contaminants to 154 be transported to the receptor; and has evidence of contamination at the receptor.

The review is also broader in scope than previous reviews by including all OSS discharging
effluent into the ground such as septic tank systems, soak pits, cess pools and pit latrines.
Mechanisms for contaminant transport and removal from OSS to groundwater are likely to be

the same regardless of the type of OSS and including these may bring in evidence from studiesnot picked up by Graham and Polizzotto (6), who focused on pit latrines only.

Finally, improvements in technology since 2013 have enabled more studies to look at viruses and use microbial source trackers, potentially addressing one of the findings of Graham and Polizzotto (6), that the quality of experimental techniques and chosen indicators was highly variable. Hence, increasing use of these novel techniques may have since generated new evidence on the transport of contaminants from OSS to groundwater.

165 2. Methodology

166 2.1 Source Pathway Receptor (SPR) Model

Using the SPR model, the source is the point of origin of the contaminant; in this case, the
OSS. A wide range of terms are used to describe the various OSS and the terminology is often
inconsistent. For the purposes of this study, we have grouped OSS into:

1) <u>Separated function OSS</u> (Store/treat structures separated from infiltrate structures): These are systems composed of a watertight container that receives excreta, flushing water and/or occasionally greywater, allows for some level of primary treatment before discharging the supernatant into a separate structure where infiltration into the subsurface occurs. Typically, these systems are referred to as septic tanks with soak pits or leach fields.

2) <u>Combined function OSS</u> (store/treat/infiltrate in same structure): These are systems composed of a lined/unlined pit that receives human excreta, flushing water, cleansing materials and/or grey water and allows direct infiltration into the subsurface. This covers systems such as pit latrines, VIP latrines, pour flush latrines, aqua privy. In some papers these systems that receive flushing water are also referred to as septic tanks.

Our reason for using these two categories is that there might be a difference in how they interact with groundwater on the basis that separated function systems should in theory provide some greater level of treatment prior to effluent being infiltrated and would usually handle a higher volume of water as they include flushing water and/or grey water (12).

- 184 The pathway is the route through which the pollutant travels. Pathways are broadly
- 185 categorized into two as follows (11) and as shown in Figure 1:
- Aquifer pathway Direct movement of contaminants from the OSS into the groundwater
- 187 through the pores in the soil/rock structure
- Localised pathway Indirect movement of contaminants from the OSS into groundwater
- as a result of failures in the design and/or construction of the groundwater supply system
- 190 (e.g., well, borehole, spring etc.).
- 191
- 192 The receptor is the groundwater located within a borehole or a well.
- 193 Figure 1 Conceptual diagram of OSS, pathways and receptors
- 194 Insert Figure 1

195 2.2 Literature search strategy

The search terms were grouped according to the source-pathway-receptor model as shown in Table 1. Words used interchangeably to mean "latrine," "septic tank" and "soak pit" were used to describe the source of the contaminants. The pathway and receptor were described using variations of the terms, "groundwater", "borehole" and "well". Words that were associated with non-human contamination sources such as animals, mines and fertilizers were used to exclude articles.

202 Table 1 Search terms using the SPR model

Source - Onsite containment in the ground

1 "Pit latrine*" OR pit-latrine* OR latrine* OR toilet* OR "septic tank*" OR "soak* tank*"
 OR "soak* pit" OR "leach pit*" OR "cess pit" OR cesspit OR "cess pool" OR cesspool

- 2 (onsite OR on-site OR "onsite") W/3 sanitation
- 3 Fecal OR faecal OR Feces OR Faeces OR excret*
- Pathway/Receptor Passage mechanism for pathogens

4	Groundwater	OR "ground water"	OR "ground-water"	OR aquifer
---	-------------	-------------------	-------------------	------------

5 "Shallow well*" OR "shallow borehole*" OR borehole* OR hydro-geologic* OR "hydro

geologic*" OR underground OR hydrogeochemical

- 6 Well OR Wells W/5 Water
- 7 Contamin* OR pollut*

Exclusion terms - non-human source

8 animal OR bird OR manure OR irrigat* OR "surface water" OR river OR marine OR

landfill OR "land fill" OR "solid waste" OR oil OR gas OR mining OR agriculture

Combined Searches

9 (1 OR 2 OR 3) AND (4 OR 5 OR 6) AND 7 AND NOT 8

203

Searches were made using Scopus, PubMed, and Web of Science databases covering the period 1900 to April 2022. The search was done in two phases, one covering 1900 to June 206 2020 by the lead author followed by an update covering 2020 to April 2022. Key word strings 207 are presented in Table 2.

208 Table 2 Search Key word strings

Database	Search string
Scopus	(TITLE-ABS-KEY ("Pit latrine*" OR pit-latrine* OR latrine* OR toilet* OR
	"septic tank*" OR "soak* tank*" OR "soak* pit" OR "leach pit*" OR "cess
	pit" OR cesspit OR "cess pool" OR cesspool OR fecal OR faecal OR
	feces OR faeces OR excret*) OR TITLE-ABS-KEY ((onsite OR on-site
	OR "onsite") W/3 sanitation) AND TITLE-ABS-KEY (groundwater OR
	"ground water" OR "ground-water" OR aquifer OR "shallow well*" OR
	"shallow borehole*" OR borehole* OR hydro-geologic* OR "hydro
	geologic*" OR underground OR hydrogeochemical OR ((well OR wells
) W/5 water)) AND TITLE-ABS-KEY (contamin* OR pollut*) AND NOT

	TITLE-ABS-KEY (animal OR bird OR manure OR irrigat* OR "surface
	water" OR river OR marine OR landfill OR "land fill" OR "solid waste"
	OR oil OR gas OR mining OR arsenic OR agriculture))
Web of	("Pit latrine*" OR pit-latrine* OR latrine* OR toilet* OR "septic tank*" OR
Science	"soak* tank*" OR "soak* pit" OR "leach pit*" OR "cess pit" OR cesspit OR
	"cess pool" OR cesspool OR Fecal OR faecal OR Feces OR Faeces OR
	excret* OR (onsite OR on-site OR "onsite") NEAR/3 sanitation) AND
	TS=(Groundwater OR "ground water" OR "ground-water" OR aquifer OR
	"shallow well*" OR "shallow borehole*" OR borehole* OR hydro-geologic*
	OR "hydro geologic*" OR underground OR hydrogeochemical OR ((Well OR
	Wells) NEAR/5 Water)) AND TS=(contamin* OR pollut*) NOT TS=(animal
	OR bird OR manure OR irrigat* OR "surface water" OR river OR marine OR
	landfill OR "land fill" OR "solid waste" OR oil OR gas OR mining OR
	agriculture)
PubMed	(((("Pit latrine*" OR pit-latrine* OR latrine* OR toilet* OR "septic tank*" OR
	soak* tank*" OR "soak* pit" OR "leach pit*" OR "cess pit" OR cesspit OR
	"cess pool" OR cesspool OR Fecal OR faecal OR Feces OR Faeces OR
	excret* OR ((onsite OR on-site OR "onsite") N/3 sanitation))) AND
	(Groundwater OR "ground water" OR "ground-water" OR aquifer OR "shallow
	well*" OR "shallow borehole*" OR borehole* OR hydro-geologic* OR "hydro
	geologic*" OR underground OR hydrogeochemical OR ((Well OR Wells) N/5
	Water))) AND (contamin* OR pollut*)) NOT (animal OR bird OR manure OR
	irrigat* OR "surface water" OR river OR marine OR landfill OR "land fill" OR
	"solid waste" OR oil OR gas OR mining OR agriculture)

210 2.3 Eligibility and Review

211 2.3.1 Title & Abstract Screen

- 212 The Preferred Reporting Items for Systematic Review and Meta-Analysis (PRISMA) protocol
- 213 was used to conduct the systematic review (13). Articles were screened on title and abstract
- by two reviewers using Rayyan software (14) and based on the criteria presented in Table 3.
- 215 Table 3 Title and Abstract Screening Criteria

Item	Inclusion Criteria	Exclusion Criteria
Article type	Published – lab, field,	Unpublished documents and modelling
	and observational	papers that had no real-world data
	papers	
Language	English	Non-English
Source	Human faeces and urine	Animal faecal or urine containment
	contained underground	Human excreta in off-site systems e.g.,
	in a structure termed as	sewage
	or similar to a "pit latrine,	Note: Mixed sources with both animal and
	septic tank or soakaway"	human excreta were included at this stage.
Pathway	Aquifer and localized	Pathway not linked to OSS
	pathways by	Note: This assessment was often minimal as
	confirmation or indication	insufficient information on pathways was
		presented in the abstract
Receptor	Groundwater	Surface water, coastal/marine, recreational
		water bodies with no groundwater data
Contaminants	Microbial and nitrogen	No contaminants tested, or exclusively
		tested pharmaceutical products, and
		contaminants of emerging concern e.g.,

ltem	Inclusion Criteria	Exclusion Criteria	
		nicotine, caffeine surfactants & industrial	
		additives.	

216

217 2.3.2 Full Text Screen

218 The screening was done against the criteria in Table 4. Criteria 'C4', 'C5', and 'C6' represent

219 the application of the source-pathway-receptor model to screen out papers that did not track

220 contaminants from an OSS via a pathway into the receptor.

221 Table 4 Full Text Screening Criteria

Criteria	Explanation / Reason to exclude papers
C1. Does the	Field or laboratory trials of the performance of different OSS. While
scope of the paper	these provide useful information on performance, they were not aimed
extend beyond	at showing an OSS-groundwater contamination link.
testing of OSS	
modifications?	
C2. Is the full text	Full text could not be obtained.
paper accessible?	
C3. Is specific data	Abstract & title review may not have been clear that the paper did not
on microorganisms	have data and so this was screened again at full text review.
(pathogens) and/or	
nitrogen included?	
C4. Is the	Did not provide any information on ground conditions / aquifer or other
contaminant	information to show it is possible for contaminants to move from OSS
tracked through a	to receptor. For example, paper looked at data from wells and tried to
pathway?	correlate with OSS (location, density). Although a statistical correlation

	may be shown, paper did not provide a plausible pathway or any other
	evidence to show causation.
C5. Is the	No data on groundwater at a point of extraction. For example, may
contaminant	have sampled soils around an OSS but not sampled
tracked at the	groundwater/aquifer.
receptor?	
C6. Were other	Conducted in locations with multiple potential sources (e.g., livestock,
sources of the	open defecation) and did not have any means to exclude other sources
contaminant	or quantify OSS contribution compared to other sources.
excluded?	Did not clearly establish the presence of OSS systems (e.g., might
	have been assessing well water quality and mentioned OSS as likely
	source without any data confirming they are present.)

222

223 2.4 Quality Assessment

224 Papers that passed through the full text screening were then given a quality rating by 225 assessing against the criteria illustrated in Figure 3 and explained in Table 5 and Table 6. 226 Studies were rated "weak methodology" if they answered "No" to any of the questions (1-4) 227 and "strong methodology" if they answered "Yes" in all guestions presented in the flow diagram 228 in Figure 3. The purpose of this quality assessment is to provide a set of papers we consider 229 to have strong evidence that we can rely on as the primary source for drawing conclusions. 230 The process worked as a series of decision points, with a paper categorised as weak once it 231 failed one decision point, hence we did not assess all papers against all quality criteria. A full 232 list of papers, strong and weak, is provided in the supplementary information.

233 Table 5 Quality Assessment Criteria

Question Examples of studies answering		Examples of studies answering	
	"Yes"	"No"	

1) Is it a	•	Field studies of existing OSS in	•	A laboratory experiment in	
plausible real-		use		columns;	
life situation?	•	Constructed test sites that used	•	Constructed test sites with	
		realistic household excreta loads		artificial wastewater and/or	
		and patterns		dosing regimens.	
2) Is the	•	Used a tracer for pathway –	•	Statistical correlation of density	
methodology		dyes, SF6, Li, etc. The tracer		of OSS with concentration of	
strong in		may have been injected as part		contaminants without	
determining the		of a test or may have been a		information on the nature of the	
pathway?		substance unique to OSS and		soils, ground conditions,	
		tracked to receptor.		groundwater levels, movement	
	•	Had multiple sampling points		and direction.	
		that tracked contaminants along	ng		
		the pathway from source to	e to		
		receptor			
	•	Developed a groundwater flow			
		model to track contaminant			
		pathways and the model was			
		calibrated with real world			
		measurements			
	•	Contained information on the			
		nature of the soils, ground			
		conditions, groundwater levels,			
		movement and direction			
3) Is the	•	Purpose-built sampling wells or	•	Looked at fecal indicator	
methodology		piezometers and which		bacteria and used samples from	
strong in				groundwater sources but did not	

tracking the	described methods used to	provide a method to ensure that
receptor?	prevent cross contamination.	the samples were representative
	Groundwater sources if study	of groundwater quality and not
	used some means to ensure	affected by contamination from
	samples represented	sources such as birds, prior use
	groundwater quality and were	of contaminated buckets, ropes,
	not cross contaminated in	etc.
	sampling.	
4) Is the	Refer table 6	Refer table 6
methodology		
strong in		
excluding other		
sources?		

234

For criteria 4, there is a wide range of techniques that studies have used to exclude other potential sources of groundwater contamination. These techniques were analysed and rated as presented in Table 6.

238 Table 6 Methods used for Excluding Other Sources of Contamination

Method for	Method	Explanation	Examples of
excluding other	Rating		studies that
sources or			used this
demonstrating			method
contamination is			
human source.			
Statistical	Weak	Statistical correlation alone leaves	(15)
correlation		open many other possible sources of	

between distance		contamination and does not show a	
to OSS or density		pathway. Studies that solely relied	
of OSS's and well		on this method were considered	
FIB and NO_3		weak.	
Network of bores	Strong	Provided it is clear other sources are	(16) (17); (18);
or sampling points		excluded within the network & that	(19)
surrounding the		upstream groundwater is not	
OSS being studied.		contaminated.	
CI:Br ratio	Weak	Basis is that anthropogenic sources	(20)
		have more NaCl and so higher Cl:Br	
		ratio but doesn't easily differentiate	
		between human/animal and whether	
		human is OSS or other source.	
Stable isotopes -	Weak	Based on some data that sources of	(22, 23)
^{15}N and ^{18}O in NO_3		nitrate (e.g., chemical fertilizer,	
		sewage) have different ratios of	
		these isotopes. However method	
		has challenges when multiple	
		sources are present (21).	
Microbial Source	Strong-	A range of substances are used that	(24);
Trackers		are intended to solve the problem of	(25)
		E Coli, F Coli or NO3 not being	
		unique to human sources.	
		- HF183 (qPCR test for the	
		16S rRNA gene of human	
		associated bacteroid)	

		 qPCR used to match virus 	
		samples of source and	
		receptor	
Pepper Mild Mottle	Weak	Pepper mild mottle virus is a virus of	(26)
Virus		plants such as pepper which has	
		been detected in human excreta in	
		many countries. It is proposed as a	
		viral indicator in much the same way	
		as E Coli is a bacterial indicator of	
		possible human contamination.	
		However, its presence is not unique	
		to human excreta, so detection	
		doesn't exclude other sources.	
Other chemicals	Strong if	Some of the chemicals used were:	(27); (28)
likely to be human	<u>the</u>	Pharmaceutical products	
specific	<u>chemical</u>	Aspartame	
	<u>is human</u>	Caffeine	
	specific.	Acesulfame & Sucrose	
		(artificial sweeteners)	
DNA analysis to	Weak	The argument is that if waste from	(29)
characterize		an OSS is the source, the	
bacterial		community of bacteria in impacted	
community		wells will be different to wells without	
		OSS influence.	

240 **3. Results and discussion**

241 3.1 Results

A total of 2,956 results were identified from the search in Scopus (1,576), Web of Science (1,062) and PubMed (318). A further 22 articles were added through citation searches. 1,918 articles remained on removal of duplicates. 242 papers remained after assessment of the titles and abstract. Further review by content screening resulted in 60 papers that met the eligibility criteria. There were three studies where two separate papers were published covering different aspects of the same study. The results of the PRISMA screening criteria are shown in Figure 2 (13).

- 249 Figure 2 Prisma Diagram
- 250 Insert Figure 2
- 251 3.2 Classification of included papers

58% (35 Nos.) of the 60 included studies were rated "strong methodology" while the remaining
42% (25 Nos.) were rated as having a "weak methodology" on analysis using the quality
assessment flow diagram (Figure 3).

- 255 Figure 3 Quality Assessment Results
- 256 Insert Figure 3

257 Eight studies were rated weak because they did not pass the plausible real-world situation 258 test, typically they involved experimental setups with artificial dosing regimens. Six papers 259 were rated weak because they provided limited information on the pathways that contaminants 260 moved along. Six papers were rated weak in tracking the receptor, commonly because they 261 used data from wells or bores where other potential contamination sources such as animals 262 and dirty collection buckets/ropes could not be ruled out. Of the studies that made it through 263 to the fourth test, a further five were assessed as having a weak method of excluding other 264 sources.

265 Strong studies included in our review are summarised in Table 7.

266 Table 7 Summary of Strong Studies

Authors	Country	OSS Type	Contam inants	Subsurface Conditions	Distance to groundwater	Findings
Caldwell & Parr, 1937	United States	P	FIB, N	Unconsolidated fine gravel to clayey soils with impervious stratum underlaying the latrine bore and flow	Latrine extended to groundwater	After 3 months biofilm formed, and FIB retreated so that by 7 months FIB was only detected practically at the latrine wall.
Caldwell, 1938	United States	Р	FIB	Fine gravel to clayey unconsolidated soils over rock formation	0.6m	3 log FIB removal at 0.3m. No FIB detected at horizontal distance of 1.2m from latrine.
Dyer, 1941	India	P	FIB	Alakaine soils with between 12% and 23% clay content	Latrine extended to groundwater	Pollution initially extended beyond 5 foot, then retreated to between 2.5 to 5 foot horizontally.
Reneau, 1977	United States	S	N	Sandy loam	water table mounds around drainpipes	Tracked Nitrogen transformations and showed nitrification and denitrification
Viraraghava n, 1978	Canada	s	FIB	Sandy clay & Clay	0 to 0.15m	3 log FIB removal after 15m horizontal travel
Starr and Sawhney, 1979	United States	S	N	Coarse Sandy well drained soils	0.9m max depth measured, groundwater probably lower	Complete nitrification in a dry year, but no nitrification in a wet year when subsurface seems to have been saturated
Lewis et al., 1980	Botswana	Р	FIB, N	Saturated and unsaturated clayey soils to weathered granite	3m	High nitrate > 500 mg/L in some locations. E Coli detected 5m horizontal. Observed cracks in clay
Stewart and Reneau, 1981	United States	s	FIB	Poorly drained fine to coarse loamy soils	Level of water table varied with seasons	In dry season FIB not detected at 10m horizontal, 5 orgs/100mL at 5m. In wet season FIB >10,000 orgs/100mL
Vaughn et al., 1983	United States	s	Virus, FIB, N	Sandy soils - shallow aquifer distance between static GW level and bottom of leaching pool was 0.6m	3.6m	Detected virus in a well 18m deep, 67m horizontal from septic, but FIB rarely detected beyond 1.5m

Authors	Country	OSS Type	Contam inants	Subsurface Conditions	Distance to groundwater	Findings
Reddy and Dunn, 1984	United States	S	N	Fine sandy loams	Not stated	Nitrate reduced with depth
Chen, 1987	United States	S	FIB, N	Sandy loams, Silty Loams, Loamy sands and gravelly silty loams	n/a	The depth to the ground water from ground surface and the distance of the ground water from the discharge point of the sewage system are main factors influencing pattern and severity of ground water contamination
Alhajjar et al, 1988	United States	S	FIB, Virus	Sands, loamy sands and sandy loams	About 2m	Limited (1 log) reduction in virus at 6m horizontal, FIB largely below detection by 0.3m horizontal
Cogger et al, 1988	United States	S	FIB, N, virus	Sandy soils	0.3 - 0.6m	0.6m unsaturated zone provides effective FIB removal (4 log) and 3 log virus removal. Saturated conditions resulted in significantly worse performance
Postma et al., 1992	United States	S	FIB, N	Coarse grained beach soils- well sorted medium sands	1.6 - 1.7m	4 log FIB reduction at 2m horizontal, 5 to 6 log removal by 6m horizontal. Seasonally used septics, found biological layer to be absent
Gondwe et al., 1997	Tanzania	U	FIB, N	Silty sands underlain by hard clay and clayey sand layers	Pits below groundwater level	10 ⁵ to 10 ⁶ F coli in all shallow bores
DeBorde et al., 1988	United States	S	Virus	Sand and gravel medium sand in vadose zone- Unconfined sand & gravel aquifer	2.8m from leach pipe to groundwater	Dosed coliphages reduced 6 Logs to below detection level by 38m horizontal
Smith et al., 1999	Indonesia	U	FIB, N	Porous volcanic soils	0.38m	Nitrate over drinking water standard attributed to OSS
Chen et al., 2001	Taiwan	U	FIB	Not indicated	Not specified	Disease outbreak attributed to OSS 10m horizontal from well. Submersible pump whose outlet pierced the lining of the well near

	_	OSS	Contam		Distance to	
Authors	Country	Туре	inants	Subsurface Conditions	groundwater	Findings
						the ground allowing entry route for contaminants.
Geary, 2004	Australia	S	N	Sandy soils	0.4 - 0.8m	Ammonia converted rapidly to nitrate, nitrate lost through denitrification and plan uptake
Geary, 2005	Australia	S	N	Sandy soils	0.4 - 0.8m	As above
Alexander et al., 2008	United States	S	FIB, Virus	fine sandy loam over fractured bedrock (Karst)	Not stated	New septic system identified as cause of waterborne illness in restaurant. A leak prior to leach pits possible cause, but leach pit also shown to be hydraulically connected to water supply.
Harden et al., 2008	United States	S	FIB, N	Sandy soils, underlying karst aquifer	1.3 - 4.5m	0.4–4 m thick sandy surficial soils and underlying karst aquifer allow rapid contaminant transport and limit the ability to attenuate NO ₃
Katz et al., 2010	United States	S	FIB, virus, N	Thin sands and clays overlying a karst aquifer	2.6 - 4.4m	Indicator bacteria and human enteric viruses were only intermittently in groundwater. Contaminant movement to groundwater beneath each septic tank system also was related to water use and differences in lithology at each site.
Banerjee, 2010	India	Ρ	FIB	Clayey silty soils & Sandy gravel soils	varied - 0.5 - 5m, some pits saturated	Maximum horizontal travel of FIB was 6m, a clay barrier effectively stopped FIB transport
Sonbul et al., 2011	Saudi Arabia	S	FIB, N	Coarse sand to gravel soils with traces of silt and clay	7 - 12m	FIB not detected in receptor wells, but nitrate up to 193 mg/L
Borchardt et al, 2011	USA	S	FIB, virus	sandy loam topsoil, sandy clay to 0.76m. Glacial till with large cobbles to at least 3m depth then fractured dolomite, often with dissolution having	35m	Virus attributed to septic source detected at well 85m deep and 188m horizontal distance from septic

Authors	Country	OSS Type	Contam inants	Subsurface Conditions	Distance to groundwater	Findings
Keegan et al, 2014	Ireland	S	FIB, N	enlarged fracture opening and pores 6 sites covering low permeability clay/bedrock to high permeability sandstone till	not specified	Performance varies greatly with permeability and composition of subsoil, with high permeability sites presenting a risk to groundwater
Islam et al., 2016	Banglades h	U	FIB	Sandy Loams, Loam, Loamy sands, Clayey Loams	7 - 20m	the safe distance from the tube well to the pit latrine varied from site to site depending on the horizontal and vertical distances of the tube well as well as hydrogeological conditions of a particular area.
Van Ryneveld et al., 2016	South Africa	Ρ	FIB	1m silty sand, dense gravel and stiff sandy clay soil (residual granite)	15m	At horizontal distances of 3 m from the soak away, levels of the FIB and nitrogen had dropped to values consistent with the background levels
Ravenscroft et al., 2017	Banglades h	Ρ	FIB	2 sites - on sandy, more permeable sediments, deep water tables and 2 sites - on river, fine sediment, internal sedimentary structures & shallow water tables - All sites have 3-5m thick aquitards where latrines were constructed/Jaijira-silt & clay	Up to 30m	leakage from pit latrines is a minor contributor to faecal contamination of drinking water in alluvial-deltaic terrains
Higgins et al., 2020	USA	S	FIB, N	glacial fluvial sand & gravel	4.5m	Highly likely that domestic wells have elevated nitrate arising from local septic leach fields, not farm fertiliser. FIB not detected in wells.
Murphy et al, 2020	United States	s	FIB, virus	Not indicated	Unclear	Evidence of human faecal contamination in the private wells located 9 to 54m horizontal from household septic systems.

Authors	Country	OSS Type	Contam inants	Subsurface Conditions	Distance to groundwater	Findings
						Evidence that rainfall events play a key role in transport.
Sabina, et al., 2020	Canada	S	N	fine sand	not stated	Tracks nitrogen plume through groundwater and shows nitrogen removal at groundwater-lake interface
Mattioli et al, 2021	USA	S	FIB, virus	Fine sand, silt, clay on surface overlying sandstone \ siltstone \ shale bedrock, slopes towards well	unknown	An overloaded septic system was the likely source of human faecal and norovirus contamination in a well
Wiegner et al., 2021	USA	М	FIB, N, virus	Fractured basalt with unconfined aquifer, little soil	Not specified	Sewage is entering the groundwater at Puako and the underlying geology, rather than OSS type, primarily controls the speed at which sewage reaches the shoreline

Notes: OSS type: P = pit or "combined function OSS"; S = septic or "separated function OSS"; U = unknown; M =
 Mixed of separated and combined function OSS. Contaminants: FIB = Faecal Indicator Bacteria, N = nitrogen
 compounds, at least nitrate

Papers were grouped by the income status of the country as of 2022 using World Bank definitions (Table 8). Most of the included studies were undertaken in HICs. Studies from HIC or UMIC were more likely to be rated "strong methodology" presumably because more resources are available in these countries to use more advanced techniques to investigate the sources, pathways and receptors.

275 Table 8 Country income, technology characteristics and method of studies included in the review

High	Upper	Lower	Low	Total
income	middle	middle	income	
	income	income		
Nº(%)	Nº(%)	Nº(%)	Nº(%)	N⁰(%)

2 (3%)	3 (5%)	7 (12%)	0 (0%)	12 (20%)
2 (370)	3 (370)	7 (1270)	0 (0 /0)	12 (2070)
22 (520/)	1 (20/)	0 (09()	0 (09/)	22 (550/)
32 (53%)	T (2%)	0(0%)	0 (0%)	33 (55%)
2 (3%)	1 (2%)	6 (10%)	2 (3%)	11 (18%)
1 (20/)	0 (00/)	2 (50/)	0 (0%)	4 (79/)
Γ (276)	0 (0 %)	3 (3 %)	0 (0 %)	4 (7%)
26 (43%)	4 (7%)	5 (8%)	0	35 (58%)
11 (18%)	1 (2%)	11 (18%)	2 (3%)	25 (42%)
	5 (8%)	16 (27%)	2 (3%)	60 (100%)
	1 (2%) 26 (43%)	32 (53%) 1 (2%) 2 (3%) 1 (2%) 1 (2%) 0 (0%) 26 (43%) 4 (7%)	32 (53%) 1 (2%) 0 (0%) 2 (3%) 1 (2%) 6 (10%) 1 (2%) 0 (0%) 3 (5%) 26 (43%) 4 (7%) 5 (8%)	32 (53%) 1 (2%) 0 (0%) 0 (0%) 2 (3%) 1 (2%) 6 (10%) 2 (3%) 1 (2%) 0 (0%) 3 (5%) 0 (0%) 26 (43%) 4 (7%) 5 (8%) 0

Table 8 also shows the split of technology types in the included papers according to the income status of the country where the study was located. Many papers provided only a minimal description of the type of technology used and so for 11 of the included papers we were not able to be confident which of the two broad categories we developed was being used in the study. Separated function structures are the most used OSS technology in HICs and therefore formed most of the studies (32Nos.) in the category. The majority of combine function structures studies (6Nos.) were in LMICs.

The included papers are presented by year of publication in Figure 4. The number of papers that were considered suitable for inclusion has increased in the last ten years with a maximum of 11 papers included between 2017-2021. This may reflect both increased interest in this topic and/or improved approaches resulting in less papers being excluded in more recent years.

289 Figure 4 Papers by year of publication (in 5-year blocks, year is first year of block)

290 Insert Figure 4

Table 9 shows aspects of the included studies. Studies were either cross-sectional which meant that they looked at a situation at a particular point in time or longitudinal meaning that they looked at the variability over time, often with the aim of looking for seasonal impacts. Any study that covered at least a whole year of data was classified as longitudinal and nearly half of studies did this as shown in Table 9. A total of seven papers also looked at the impact of rainfall events, usually by recording daily rainfall and measuring contaminants with sufficient frequency to allow some conclusions to be drawn about the impact of rainfall events.

298 Table 9 Characteristics of studies included in the review with strength of method

	Strong	Weak	Total
	studies	studies	
	N°(%)	Nº(%)	Nº(%)
Type of Study			
Cross Sectional	20 (33%)	13 (22%)	32 (55%)
Longitudinal	15 (25%)	12 (20%)	27 (45%)
Pathways considered			
Aquifer only	33 (5%)	18 (30%)	51 (85%)
Aquifer and	2 (3%)	7 (12%)	9 (15%)
localised			
Contaminant observed			
Faecal indicator	27	17	44
bacteria			
Viruses	9	4	13
Nitrogen	18	13	31

299

Most papers (51) only looked at the aquifer pathway and of the few (9) that considered localised pathways, most (7) had a weak methodology. Faecal indicator bacteria were most widely used (44) studied, followed by nitrogen (31). Viruses were the least investigated (13) although they are receiving increasing attention as analytical methods improve.

304 3.3 Discussion

Of the studies we reviewed, those with strong methodologies in particular provide some new insights into the interaction between OSS and groundwater. Processes of pathogen removal have been quite well described. The formation of the biological layer is important and variable depending on conditions. Pathogen removal processes are influenced by ground conditions; in special cases pathogens have been detected at relatively long distances from OSS. The relationships between bacteria removal compared to virus removal and nitrate removal are complex.

These points are expanded below. We refer primarily to the papers rated as strong. When we draw on evidence from weak or not included studies this is stated in the text.

314 Biological layer

315 Although previous reviews stated the importance of the biological layer, it is only mentioned 316 in seven of the strong studies (16, 17, 30-34), though its existence has been confirmed in 317 several studies outside the scope of this review, such as a recent paper by Knappe, Somlai 318 (35) and is discussed by Beal, Gardner (36) in their review of soil absorption systems. None 319 of the studies attempted to directly measure pathogen reduction across the biological layer, 320 although several authors provided indirect evidence that it is important. Caldwell (16) observed 321 increased pathogen removal after a period of seven months operation and attributed that to 322 development of the biological layer, and similarly Dyer (30) observed contamination extending 323 several metres form a new latrine then retreating after some months and attributed this to

324 biological layer formation / soil clogging. In a case where septic tanks were only used 325 seasonally, elevated faecal indicator bacteria (FIB) was detected in groundwater. Upon 326 digging up the leach field no biological layer could be observed, and the authors concluded 327 that seasonal use meant a biological layer did not adequately form and the lack of this layer 328 reduced pathogen removal compared to what should have been expected given 1.7m of 329 unsaturated sand and gravel (32). The data compiled by Pang (8) shows higher removal rates 330 in the soil layer which was defined as the biologically active ground layer so might support the 331 importance of the biological layer. In 2008 and 2011, disease outbreaks affecting hundreds of 332 people were reported in the United States following the use of newly constructed septic 333 systems (37, 38). The possibility that the biological layer may not have had adequate time to 334 form was not considered in these studies but is a plausible explanation.

335 Conditions for effective pathogen removal

336 We examined the strong papers to understand the conditions where effective pathogen 337 removal was achieved. An unsaturated zone of varying depths and soil characteristics caused 338 attenuation of microbial organisms to negligible quantities in most of the strong studies. Soil 339 conditions where this was achieved were described in ten of the strong studies as: fine gravel 340 to clayey unconsolidated soils over rock formation (16); fine to coarse loamy soils (34); sandy 341 soils, loamy sands and sandy loams (31, 39); thin sands and clays overlying a karst aquifer 342 (22); clayey silty and sandy gravel soils (40); coarse sand to gravel soils with traces of silt and 343 clay (41); silty sand, dense gravel and stiff sandy clay soil (residual granite) (42); sandy 344 permeable sediments and fine river sediments (10, 16, 22, 31, 34, 39-42). The strong papers 345 do not use a standard method of reporting soil structure. Most studies describe the structure 346 using the relative content of clay, sand, silt and loam with little or no data provided on other 347 soil properties that affect contaminant movement such as hydraulic conductivity, permeability 348 and porosity. These studies all report reduction of FIB to below or near detection limits after 349 travel distances ranging from as little as 1.2m to 10m (16, 30, 34, 40).

350 Two strong studies seemed to suggest longer travel distances in an unsaturated vadose zone 351 than reported in the majority of the strong studies. The two studies were conducted in soils 352 described as coarse-grained beach soils with well sorted medium sands (32) and sandy 353 loams, silty loams, loamy sands and gravelly silty loams (43). Chen (43) found high FIB 354 concentrations were detected at 30.5m horizontal distance in 4 of 17 boreholes while 355 investigating septic tank disposal systems, although limited data was provided on ground 356 conditions. Postma, Gold (32) found a travel distance of about 6m in a seasonally used septic 357 absorption system but as discussed above, attributed this to a lack of a biological layer due to 358 seasonal use.

359 Conditions that impaired pathogen removal

360 Groundwater levels near, at or above the bottom of the pit or leach field were shown to 361 increase the horizontal travel distances of pathogens when compared to unsaturated 362 conditions in seven studies (16, 17, 34, 39, 40, 44, 45). The effect of saturated conditions was 363 mainly examined by sampling contaminants over wet and dry seasons and/or sampling at 364 locations with varying groundwater levels. Cogger, Hajjar (39) reported high bacterial counts 365 while the water table was within 0.3m of a septic system and low counts during the dry season 366 when the water table was 0.9m deep. There were cases where faecal indicator bacteria were 367 only detected during the periods when the water table was high (34) indicating impairment of 368 the OSS performance under these conditions. This observation was further emphasized by 369 another study conducted on very shallow aguifers where the groundwater guality was found 370 to be similar to soak pit effluent quality (44).

Water contained in the pores of saturated soils appears to be the medium for travel of soluble contaminants resulting in greater travel velocities and distances. Movement occurs in the direction of the groundwater flow which is likely to follow the gradient of the land surface in high water table areas (17). The occurrence of a very thin vadose layer (<0.5m) under septic systems resulted in a lower vertical movement of bacteria compared to lateral movement. A study conducted over a 0.15m thick vadose zone in sandy clay soils reported lateral bacteria

travel distances of 15.25m in the direction of the water gradient (45). Where there is no water
gradient, vertical percolation dominates (34). Maximum travel velocity of 0.7m/d for
contaminants was reported during the monsoon season in sandy silty soils where the ground
was completely saturated (40).

Varying ground conditions caused by seasonal weather changes directly impact removal of contaminants. Frequently, though not always, authors reported increased concentrations of pathogens in groundwater receptors during wet seasons. The possible reasons for this include:

Raised groundwater table reducing (or eliminating) the thickness of the unsaturated zone
 Increased water volumes flowing through the ground material causing flushing of
 pathogens from ground material and/or higher velocities leading to longer travel distances
 before complete pathogen die off.

Of the five strong papers that looked more specifically at rainfall events rather than seasonal 389 390 variation, three showed a correlation between events and increased pathogen levels in 391 monitoring bores, whereas two found no such correlation. One stated rainfall had caused a 392 temporary increase in FIB but did not provide data (39). Keegan, Kilroy (33) found in one site 393 rainfall increased pathogens while in their other site it decreased pathogens, though only in 394 nearby sampling sites and no effect was seen in more distant groundwater bores. They 395 suggested that the site where pathogens increased was one with a higher proportion of clay 396 particles and rainfall may have washed out some pathogens that were attached to the clay. 397 The other site was gravel with very little silt/clay and so may have had little pathogen removal 398 occurring due to adsorption and so dilution from rainfall events was a bigger factor. This 399 highlights the complexity of pathogen removal in differing ground conditions making it very 400 difficult to be definitive about the impact of rainfall events in any given location.

401 Where the soils are highly permeable (such as in coarse sands and gravels), bedrocks are 402 fractured or karst formations, pathogen transportation occurs over much longer distances as 403 shown in seven strong papers. Evidence of flow in karst aquifers was found to be complex. It

404 can be through the conduits in karst formation, or through unconsolidated sediments also 405 known as matrix flow. Flow appeared to bypass one well in close proximity to the OSS while 406 tracer was found in a well further down showing that there are possibilities of arrival at a well 407 through multiple pathways (46). There are cases where attenuation to negligible levels was 408 achieved in a karst aquifer but in this case the karst was overlain by 2-3m of clayey loam soil 409 which likely was enough of a barrier to pathogen transport (22). Another study found that a 410 fractured karst bedrock under a layer of sandy loam allowed bacterial travel velocity of more 411 than 8.2m/d to a 60m deep well (37). Greater travel distances have been reported in a study 412 done on fractured dolomite subsurface where a tracer injected into a septic system was 413 observed to travel at a velocity of 31m/d (38). In another study in fractured bedrock underlying 414 clayey soils movement of about 30m/d was reported in saturated conditions (19). The 415 orientation of the bedrock also was also reported to affect the movement of contaminants. The 416 existence of viral contamination in a well was attributed to a steep dip of bedrock beneath a 417 septic leach field sloping towards the well under unsaturated conditions (25).

The occurrence of pure clay soils presents a unique situation. In wet conditions it acts as an aquitard meaning it will hold moisture and restrain movement, which can lead to overland flow of effluent (33). In dry conditions, the clay shrinks and forms cracks which increase the risk of contamination (5). Banerjee (40) tested two pits with a 0.5m clay envelope (51% clay, 44% silt, 5% sand) and found this prevented faecal coliform transmission. Across 12 sites, Banerjee (40) found increasing clay content in a sand/silt/clay soil decreased the horizontal travel distance of faecal coliforms.

425 Localised Pathways

426 Quantifying the significance of localised pathways is challenging and this remains a major gap 427 in the literature. Only two studies comment on localised pathways at all. Ravenscroft, Mahmud 428 (10) observed lower levels of bacterial contamination in purposely-constructed monitoring 429 wells constructed between and downstream of the OSS, when compared to the levels found 430 on the spouts of an in-use hand pump. They argued that this showed that contamination was

arising at the pump spout due to localised pathways. Ravenscroft, Mahmud (10) estimated
that the localised pathways were a more significant source of disease burden than the aquifer
pathway. The only other strong paper to discuss localised pathways was Keegan, Kilroy (33)
who simply observed effluent from a soakaway running across the surface during heavy
rainfall and potentially entering a bore or well through gaps in the apron or pump.

436 Impact of OSS technology type

437 The type of OSS studied may have an impact on levels of contamination especially for 438 microbial contaminants. The biological layer forms in response to organic matter in the 439 effluent. Therefore, improving removal of organics through, for example, a more effective 440 septic tank design or using an aerobic treatment stage before the leach field, likely reduces 441 formation of the biological layer and this has been shown to be the case in a study not included 442 in this review (35). However, none of the included studies set out to establish microbial and 443 nitrogen removal between different types of OSS under similar conditions and there is too 444 much variability in the conditions of the various studies for us to be able to discern any 445 difference due to technology type.

446 OSS density

447 It can be argued that an increase in OSS density increases the risks of groundwater 448 contamination, even if ground conditions are near ideal such as a thick unsaturated zone and 449 fine ground material. However, the correlation between OSS density and level of microbial 450 contamination has not been strongly established in the strong studies included in this review. 451 While several papers do suggest a correlation, causality cannot be inferred as there is an 452 absence of information on the active pathways, and other sources were not excluded. The 453 most that can be said is, given the large pathogen concentrations in OSS effluent, a small 454 percentage of failing systems in dense areas are likely to result in contamination of 455 groundwater above safe drinking water standards.

Higher density OSS is also likely to occur in areas of higher density housing, and often in
conjunction with other, non-sanitation related, sources of contamination to shallow aquifers,
via rainwater runoff and leaching both of which may be carrying industrial and urban
contaminants.

460 Hydraulic load fluctuations

461 None of the studies supported the idea that a sudden increase in hydraulic load might force effluent flows beyond the biofilm later resulting in increased pathogen concentrations in the 462 463 groundwater. Mattioli, Benedict (25) investigated a norovirus outbreak affecting 179 people at a camp whose toilets were discharging effluent to a nearby leach field. The drinking water well 464 465 they were using tested positive for norovirus and human microbial source tracking (MST) 466 genetic marker. Fluctuations in hydraulic loading before and during the camping events could 467 have influenced contaminant movement but the idea was not considered in the study. One 468 study attempted to look at the impact of different sustained hydraulic loading rates by 469 comparing two septic leach fields, but was ultimately inconclusive as other site factors 470 confounded the results (39).

In 1938, Caldwell conducted another study where the moisture content in pit latrines was
varied by the addition of water. The result was an increase in the distance of travel of bacteria
to 2m compared to a dry pit distance of 0.3m (16, 17).

474 FIB versus Virus transport

Given that the review by Pang (8) suggested virus and bacteria removal rates were similar, we examined the included studies to see if there was evidence of good correlation between FIB and virus transport and detection. Nine strong studies included virus data and the consensus is that there is no correlation between occurrence of viruses and FIB (22, 24, 31, 47, 48). Viruses are smaller in size compared to FIB and this is assumed to be the reason they can pass more easily through the biological layer (31) and achieve greater distances in sub-surface material (48) (47).

482 Nitrate

The included papers are consistent with the view that, provided aerobic conditions in the subsurface, ammonia will rapidly oxidise to nitrate. Nitrogen transformations were examined in 32 of the included papers, 19 of which were considered to have a strong methodology. Only one strong paper (49) had an example where nitrification did not occur and the authors attributed this to very wet conditions beneath the leach field resulting in inadequate aeration. Groundwater nitrate concentrations exceeded WHO drinking water standards (11.3 mg/L as N or 50 mg/L as NO₃) in twelve of the 19 strong papers studying nitrogen.

490 We sought to assess the included literature for evidence that denitrification was the most 491 significant cause of nitrate removal and thus whether it can be relied upon to eventually reduce 492 groundwater nitrate concentrations. However, resolving whether observed reductions in 493 nitrate as effluent moves away from an OSS are due to dilution in surrounding groundwater, 494 denitrification or potentially uptake by surface vegetation is not straightforward and most 495 papers did not attempt to do this. Only five of the strong papers made a clear case that they 496 have observed nitrate removal through denitrification, while two strong papers showed nitrate 497 persisting in groundwater with no observable removal by denitrification or any other means.

Even where the source of nitrate inputs is reduced or ceased, if the aquifer has a long residence time and does not have the conditions to enable denitrification, nitrates may persist at high levels. For example, one study outside the scope of our review looked at data spanning over 20 years for nitrates in the aquifers beneath Urânia, Brazil and developed a calibrated model which predicted it will take 30 to 40 years for nitrate concentrations in the aquifer to fall to drinking water standards in a situation where cesspits have now largely been replaced by sewers (50).

505 4. Significance and Limitations

506 This is an update to previous reviews but the first to use the source-pathway-receptor (SPR) 507 method. This robust search methodology provides a new systematic understanding of the

508 current state of the literature. Some studies which provide useful contributions to our 509 understanding but whose methods preclude the confirmation of the SPR are excluded (for 510 example Knappe, Somlai (35) and Beal, Gardner (36)). Some research on this topic may be 511 outside of the academic sphere (for example in technical reports and feasibility studies) and 512 there may be some published in languages other than English.

513 5. Conclusions

514 The source-receptor-pathway model is important in understanding the dynamics of 515 contaminant movement from OSS to groundwater. It enables a more precise understanding 516 of the contamination that arises directly from OSS as compared to contamination that may be 517 associated with other sources and pathways. The dynamics of contaminant travel are 518 complex and highly context specific. Ground conditions including soil structure, moisture, 519 porosity, permeability, tortuosity and continuity, groundwater level, velocity and direction, 520 excreta/wastewater hydraulic loading rate and composition, are some of the factors that affect 521 movement of effluent in the subsurface (5, 39). This variability means simple siting guidelines 522 based on horizontal separation are not reliable.

523 Though not always recognised in the literature, formation of a biological layer is important for 524 removal of microbial pathogens. This layer takes months to form which impacts the 525 performance of OSS that are new or subject to highly variable loading or sudden increases in 526 hydraulic load.

527 Under ideal conditions of an unsaturated zone comprising fine material (sands, silts, loams 528 with some clay content) with effluent moving along the aguifer pathway, and an OSS greater 529 than around 6 months old with a consistent hydraulic load, FIB can be reduced to detection 530 limits within under 10 metres distance. However, ideal conditions are very often not present. 531 If the groundwater level is close to the OSS, certainly under 1m, FIB can be expected to travel 532 in the direction of the groundwater movement for greater distances, though it is hard to predict 533 how far. Fissured rocks and karst formations can allow FIB to travel much further with 534 distances of 60m or more recorded.

535 Contamination can occur via localised pathways, but these were not well investigated. 536 Contribution of the ingress of contaminated surface water into faulty boreholes/wells is 537 significant yet not adequately covered in the included literature. There is a need more research 538 on localised pathways as it has been argued they cause more diarrhoeal disease burden 539 compared to aquifer pathways (10).

540 The use of FIB to detect viral contamination remains risky as achieving FIB below detection 541 level doesn't mean viruses are reduced to "safe" levels. Multiple studies showed the presence 542 of viruses in the absence of FIB.

The review established that it is extremely difficult to eliminate the risk of groundwater contamination when OSS effluent is discharged into the subsurface. Generally, it seems unsafe to assume that contamination can be prevented in areas where OSS occur with any frequency. In such cases, it would seem prudent to consider a shift to sanitation technologies with significantly lower risks of contaminating groundwater coupled with the provision of viable and convenient alternatives to the use of shallow groundwater for drinking.

549 **Reflections on systematic reviews**

The extraction of data on a specific topic from existing published literature through a detailed screening and eligibility process allows creation of a detailed summary on what is known about the topic. Further, by critically examining the collected evidence, gaps in literature are easily identified and presented to researchers for further investigation. Although systematic reviews are extensively used in the medical discipline, they are very useful tools in building the body of knowledge in all academic disciplines including the engineering and environmental sciences as presented in this paper.

557 Declaration of competing interests

558 The authors declare that they do not have any competing financial or personal interest with 559 people or organizations that could create a bias in their work.

560 Acknowledgements

- 561 We are indebted to Dr Peter Ravenscroft who provided access to an early paper which was
- not available in the general search.

563 Supporting Information

564 A Prisma Checklist is included in supporting information.

565 **References**

- 566 1. WHO, UNICEF. Joint Monitoting Program Household Data: World Health Organisation and
 567 UNICEF; 2022 [Available from: <u>https://washdata.org/data/household#!/</u>.
- WHO U. PROGRESS ON HOUSEHOLD DRINKING WATER, SANITATION AND HYGIENE 2000 2020: five years into the SDGs. Geneva: World Health Organization (WHO) and the United Nations
 Children's Fund (UNICEF); 2021.
- 571 3. Lapworth DJ, Stuart ME, Pedley S, Nkhuwa DCW, Tijani MN. A review of urban groundwater 572 use and water quality challenges in Sub-Saharan Africa. 2017. Contract No.: OR/17/056.
- 573 4. United Nations. The United Nations World Water Development Report 2022: groundwater:
 574 making the invisible visible. Paris: UNESCO; 2022.
- 575 5. Lewis WJ, Foster SSD, Drasar BS. THE RISK OF GROUNDWATER POLLUTION BY ON-SITE
 576 SANITATION IN DEVELOPING COUNTRIES. International Reference Centre for Wastes Disposal.; 1982.
 577 Report No.: 01/82.
- 578 6. Graham JP, Polizzotto ML. Pit latrines and their impacts on groundwater quality: a systematic 579 review. Environ Health Perspect. 2013;121(5):521-30.
- 580 7. Korom SF. Natural denitrification in the saturated zone: A review. Water resources research.581 1992;28(6):1657-68.
- 5828.Pang L. Microbial Removal Rates in Subsurface Media Estimated From Published Studies of583Field Experiments and Large Intact Soil Cores. Journal of Environmental Quality. 2009;38(4):1531-59.
- 584 9. Hynds PD, Thomas MK, Pintar KDM. Contamination of Groundwater Systems in the US and
 585 Canada by Enteric Pathogens, 1990–2013: A Review and Pooled-Analysis. PLOS ONE.
 586 2014;9(5):e93301.
- 58710.Ravenscroft P, Mahmud ZH, Islam MS, Hossain A, Zahid A, Saha GC, et al. The public health588significance of latrines discharging to groundwater used for drinking. Water Res. 2017;124:192-201.
- 58911.Lawrence AR, Macdonald DMJ, Howard AG, Barrett MH, Pedley S, Ahmed KM, et al. Guidelines
- for Assessing the Risk to Groundwater from On-Site Sanitation. BRITISH GEOLOGICAL SURVEY; 2001.
 Contract No.: CR/01/142.
- Tilley E, Ulrich L, Luethi C, Reymond P, Zurbruegg C. Compendium of Sanitation Systems and
 Technologies 2nd Revised Edition. Switzerland: Swiss Federal Institute of Aquatic Science and
 Technology; 2014.
- 595 13. Page MJ, McKenzie JE, Bossuyt PM, Boutron I, Hoffmann TC, Mulrow CD, et al. The PRISMA
 596 2020 statement: an updated guideline for reporting systematic reviews. BMJ. 2021;372:n71.
- 597 14. Ouzzani M, Hammady H, Fedorowicz Z, Elmagarmid A. Rayyan—a web and mobile app for 598 systematic reviews. Systematic Reviews. 2016;5(1):210.
- 599 15. Wright JA, Cronin A, Okotto-Okotto J, Yang H, Pedley S, Gundry SW. A spatial analysis of pit
 600 latrine density and groundwater source contamination. Environ Monit Assess. 2013;185(5):4261-72.
- 601 16. Caldwell EL. Studies of Subsoil Pollution in Relation to Possible Contamination of the Ground
 602 Water from Human Excreta Deposited in Experimental Latrines. The Journal of Infectious Diseases.
- 603 1938;62(3 (May June 1938)):272-92.

604 17. Caldwell EL, Parr LW. Ground Water Pollution and the Bored Hole Latrine. The Journal of605 Infectious Diseases. 1937;61(2 (Sep - Oct 1937)):pp 148-83.

R. B. Reneau J. Changes in Inorganic Nitrogenous Compounds from Septic Tank Effluent in a
Soil with a Fluctuating Water Table. Journal of Environmental Quality. 1977;6(2).

Lewis W, Farr J, Foster S. THE POLLUTION HAZARD TO VILLAGE WATER SUPPLIES IN EASTERN
BOTSWANA. Proceedings of the Institution of Civil Engineers. 1980;69(2):281-93.

610 20. Samantara MK, Padhi RK, Satpathy KK, Sowmya M, Kumaran P. Groundwater nitrate 611 contamination and use of Cl/Br ratio for source appointment. Environ Monit Assess. 2015;187(2):50.

Xue D, Botte J, De Baets B, Accoe F, Nestler A, Taylor P, et al. Present limitations and future
prospects of stable isotope methods for nitrate source identification in surface- and groundwater.
Water Research. 2009;43(5):1159-70.

Katz BG, Griffin DW, McMahon PB, Harden HS, Wade E, Hicks RW, et al. Fate of effluent-borne
contaminants beneath septic tank drainfields overlying a Karst aquifer. Journal of Environmental
Quality. 2010;39(4):1181-95.

Wiegner TN, Colbert SL, Abaya LM, Panelo J, Remple K, Nelson CE. Identifying locations of
sewage pollution within a Hawaiian watershed for coastal water quality management actions. Journal
of Hydrology-Regional Studies. 2021;38.

621 24. Murphy HM, McGinnis S, Blunt R, Stokdyk J, Wu J, Cagle A, et al. Septic Systems and Rainfall
622 Influence Human Fecal Marker and Indicator Organism Occurrence in Private Wells in Southeastern
623 Pennsylvania. Environmental science & technology. 2020;54(6):3159-68.

Mattioli MC, Benedict KM, Murphy J, Kahler A, Kline KE, Longenberger A, et al. Identifying
septic pollution exposure routes during a waterborne norovirus outbreak - A new application for
human-associated microbial source tracking qPCR. J Microbiol Methods. 2021;180:106091.

627 26. Otaki Y, Otaki M, Chaminda T, Kishimoto Y, Nakazawa Y, Gimhana K. Hygiene risk of 628 waterborne pathogenic viruses in rural communities using onsite sanitation systems and shallow dug 629 wells. Science of The Total Environment. 2021;752:141775.

630 27. Do QTT, Otaki M, Otaki Y, Tushara C, Sanjeewa IW. Pharmaceutical Contaminants in Shallow
631 Groundwater and Their Implication for Poor Sanitation Facilities in Low-Income Countries. Environ
632 Toxicol Chem. 2022;41(2):266-74.

Rakhimbekova S, O'Carroll DM, Oldfield LE, Ptacek CJ, Robinson CE. Spatiotemporal controls
on septic system derived nutrients in a nearshore aquifer and their discharge to a large lake. Science
of the Total Environment. 2021;752.

Higgins MA, Robbins GA, Maas KR, Binkhorst GK. Use of bacteria community analysis to
distinguish groundwater recharge sources to shallow wells. Journal of Environmental Quality.
2020;49(6):1530-40.

639 30. Dyer BR. Studies of ground water pollution in an alkaline alluvium soil. Ind J Med Res.640 1941;29(4):867-77.

AI Hajjar BJ, Stramer SL, Cliver DO, Halkin JM. Transport Modelling of Biological Tracers fromSeptic Systems. 1988.

643 32. Postma FB, Gold AJ, Loomis GW. Nutrient and Microbial Movement from Seasonally-Used644 Septic Systems. Journal of Environmental Health. 1992.

Keegan M, Kilroy K, Nolan D, Dubber D, Johnston PM, Misstear BDR, et al. Assessment of the
impact of traditional septic tank soakaway systems on water quality in Ireland. Water Sci Technol.
2014;70(4):634-41.

Stewart LW, Reneau RBJ. Spatial and Temporal Variation of Fecal Coliform Movement
Surrounding Septic Tank-Soil Absorption Systems in Two Atlantic Coastal Plain Soils. Journal of
Environmental Quality. 1981;10(4).

65135.Knappe J, Somlai C, Fowler AC, Gill LW. The influence of pre-treatment on biomat652development in soil treatment units. Journal of Contaminant Hydrology. 2020;232:103654.

65336.Beal CD, Gardner EA, Menzies NW. Process, performance, and pollution potential: A review of654septic tanksoil absorption systems. Soil Research. 2005;43(7):781-802.

Alexander SC, Green JA, Alexander JEC, Forest B, Schuster WE, editors. Dye Trace Study of a
New Septic System in Door County, Wisconsin. Sinkholes and the engineering and environmental
impacts of karst; 2008 2008.

Borchardt MA, Bradbury KR, Alexander Jr EC, Kolberg RJ, Alexander SC, Archer JR, et al.
Norovirus Outbreak Caused by a New Septic System in a Dolomite Aquifer. Ground water.
2011;49(1):85-97.

661 39. Cogger CG, Hajjar LM, Moe CL, Sobse. Septic System Performance on a Coastal Barrier Island.
662 Journal of environmental quality. 1988;17(3):401-8.

66340.Banerjee G. Underground pollution travel from leach pits of on-site sanitation facilities: a case664study. Clean technologies and environmental policy. 2010;13(3):489-97.

- Sonbul A, Alyamani M, Sabtan A, Qadhi T. Identification of the Potential Sources of Nitrate in
 Groundwater from Shallow Aquifer in Wadi Qudaid, Western Part of Saudi Arabia. Journal of King
 Abdulaziz University-Earth Sciences. 2011;22:1-16.
- 42. Van Ryneveld M, Fourie A, Palmer I. Movement of contaminants in the unsaturated zone of
 the subsurface from a low flush on-site sanitation system in Ivory Park, Johannesbur. Water SA.
 2016;42(4).
- 671 43. Chen M. Pollution of groundwater by nutrients and fecal coliforms from lakeshore septic tank672 systems. Water, Air, and Soil Pollution. 1987.
- 673 44. Gondwe E, Mwanuzi FL, Mbwette TSA. Septic Tank-Soakpit systems in Dar Es Salaam,
 674 Tanzania. Journal of Environmental Engineering. 1997(Jan 1997).
- 45. Viraraghavan T. Travel of microorganisms from a septic tile. Water, Air, and Soil Pollution.1978;9(3):355-62.
- 46. Harden HS, Roeder E, Hooks M, Chanton JP. Evaluation of onsite sewage treatment and
 disposal systems in shallow karst terrain. Water Research. 2008;42(10-11):2585-97.
- 47. Vaughn JM, Landry EF, Thomas MZ. Entrainment of Viruses from Septic Tank Leach Fields
 Through a Shallow, Sandy Soil Aquifer. APPLIED AND ENVIRONMENTAL MICROBIOLOGY. 1983(May
 1983):1474-80.
- 48. DeBorde DC, Woessner WW, Lauerman B, Ball PN. Virus occurrence and transport in a school
 septic system and unconfined aquifer. Ground water. 1998;36(5):825-34.
- 684 49. Starr JL, Sawhney BL. Movement of nitrogen and carbon from a septic system drainfield.685 Water, air and soil Pollution. 1980;13:10.
- 686 50. Hirata R, Cagnon F, Bernice A, Maldaner CH, Galvão P, Marques C, et al. Nitrate contamination
 687 in brazilian urban aquifers: A tenacious problem. Water (Switzerland). 2020;12(10).
- 688

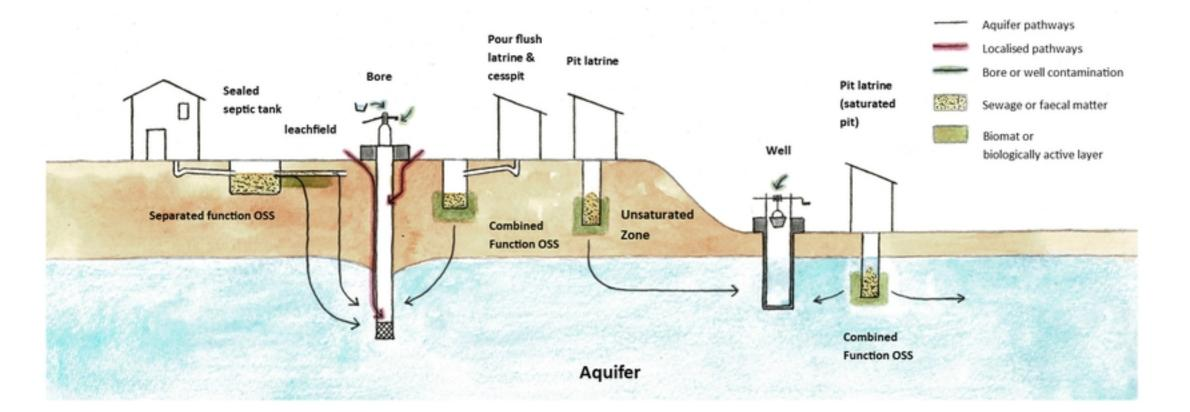


Figure 1

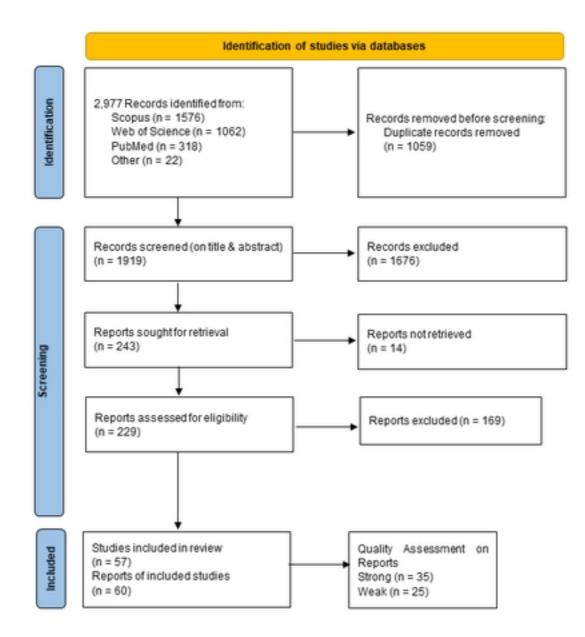


Figure 2 PRISMA diagram

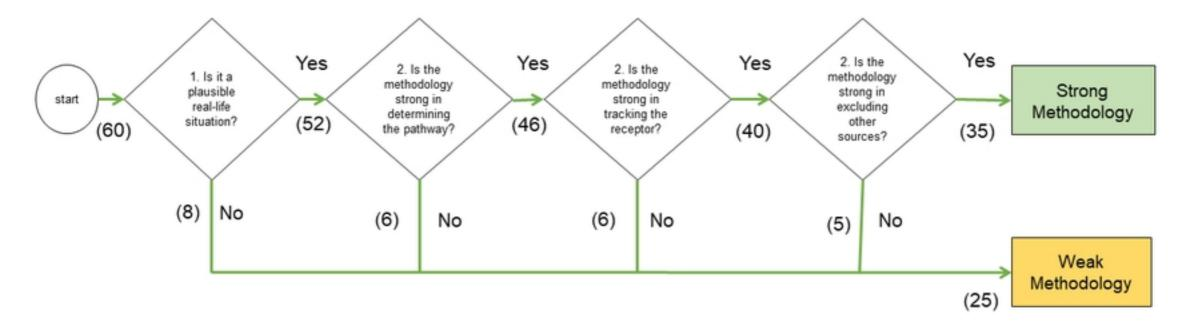


Figure 3

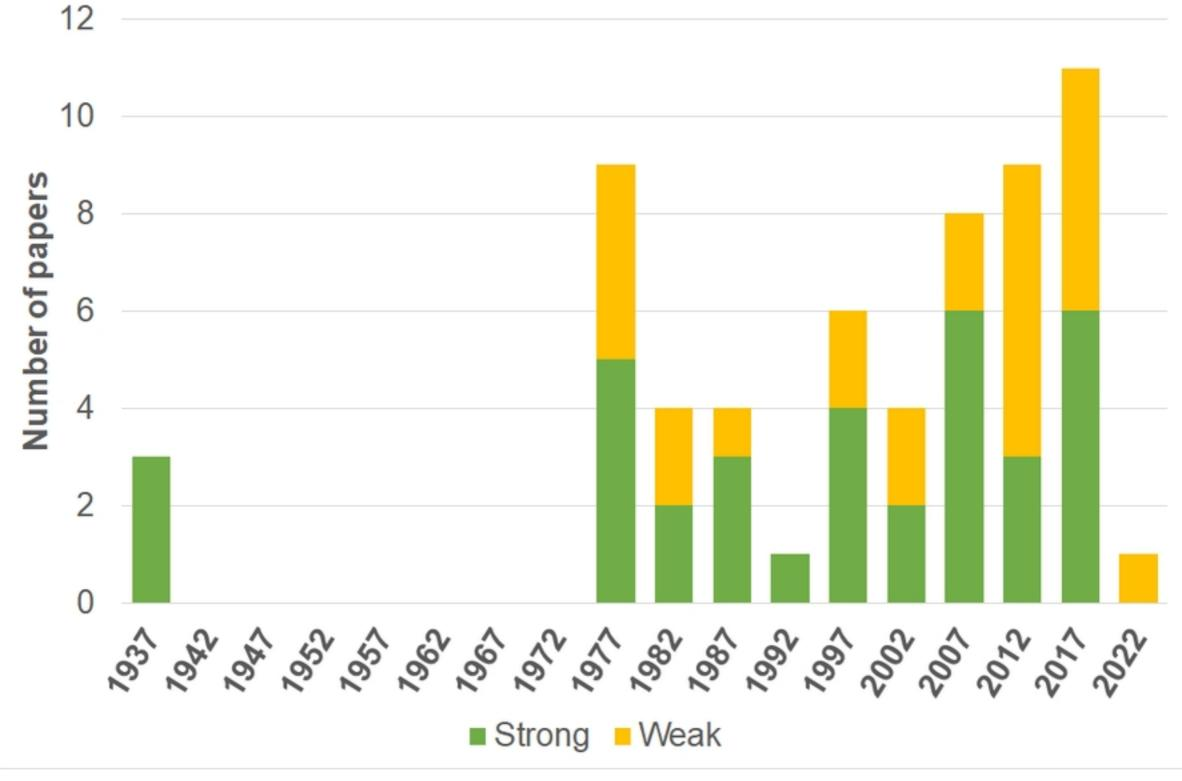


Figure 4