¹ This manuscript has been submitted for review in Seismica. Please note that while this manuscript is undergoing

- ² peer-review, it has not been accepted for publication at the time of submission to EarthArxiv. Subsequent versions
- ³ of the manuscript may have slightly different content. If accepted, the final version of this manuscript will be
- available via the 'Peer-reviewed Publication DOI' link on the EarthArxiv posting page. Please feel free to contact any
- 5

authors with feedback.

6

DASCore: a Python Library for Distributed Fiber Optic Sensing

Derrick Chambers [®] * ¹, Ge Jin [®] ², Ahmad Tourei [®] ², Abdul Hafiz Saeed Issah [®] ⁴, Ariel Lellouch [®] ³, Eileen R. Martin
 ¹⁰ ⁰ ^{2,4}, Donglin Zhu [®] ², Aaron Girard [®] ², Shihao Yuan [®] ², Thomas Cullison [®] ⁶, Tomas Snyder [®] ², Seunghoo Kim [®] ^{2,6},
 ¹² Nicholas Danes [®] ⁷, Nikhil Punithan [®] ², M. Shawn Boltz [®] ¹, Manuel M. Mendoza [®] ⁵

¹³ ¹Spokane Mining Research Division, National Institute for Occupational Safety and Health, Spokane, USA, ²Department of Geophysics,
 ¹⁴ Colorado School of Mines, Golden, USA, ³Geophysics Department, Tel Aviv University, Tel-Aviv Jaffa, Israel, ⁴Department of Applied Math

and Statistics, Colorado School of Mines, Golden, USA, ⁵Cooperative Institute for Research in Environmental Sciences and Department of

¹⁶ Geological Sciences, University of Colorado Boulder, Boulder, CO, USA, ⁶Department of Geophysics, Stanford University, Stanford, USA,

¹⁷ ⁷Cyber Infrastructure and Advanced Research Computing, Colorado School of Mines, Golden, USA

Abstract In the past decade, distributed acoustic sensing (DAS) has enabled many new mon-18 itoring applications in diverse fields including hydrocarbon exploration and extraction; induced, 19 local, regional, and global seismology; infrastructure and urban monitoring; and several others. 20 However, to date, the open-source software ecosystem for handling DAS data is relatively imma-21 ture. Here we introduce DASCore, a Python library for analyzing, visualizing, and managing DAS 22 data. DASCore implements an object-oriented interface for performing common data processing 23 and transformations, reading and writing various DAS file types, creating simple visualizations, and 24 managing file system-based DAS archives. DASCore also integrates with other Python-based tools 25 which enable the processing of massive data sets in cloud environments. DASCore is the founda-26 tional package for the broader DAS data analysis ecosystem (DASDAE), and as such its main goal is 27 to facilitate the development of other DAS libraries and applications. 28

²⁹ 1 Introduction

Over the past decade, off-the-shelf distributed acoustic sensing (DAS) units have become more reliable and economical, resulting in their broad adoption for a wide range of geophysical applications. DAS consists of an interrogator unit (i.e. a collection of opto-electronic components) connected to a fiber-optic cable. The interrogator unit uses rapid laser pulses to measure the average axial strain, strain rate, or effective velocity across different segments of the cable known as channels. DAS tends to be used in scenarios requiring thousands of channels, and for continuous or time-lapse monitoring, and often leads to many-terabyte datasets (Spica et al., 2023). Analysis of DAS data has been

^{*}Corresponding author: derchambers@cdc.gov

³⁶ hindered by lack of free, readily available, easy-to-use software for reading, processing, visualizing, and analyzing
 ³⁷ large-scale DAS data recorded in a wide variety of formats (Lindsey and Martin, 2021).

Here we present DASCore: an open-source Python library for processing, visualizing, and managing DAS data. 38 Although the Python programming language is certainly not the most performant, its open-source license, approach-39 able design, ability to easily interface with more efficient languages, and vibrant community have made it one of the 40 most popular language choices. Today, Python plays an important role in most computation-dependent fields in-41 cluding astronomy, biology, machine learning, etc. In seismology, stalwart Python libraries such as ObsPy (Krischer 42 et al., 2015) and Pyrocko (Heimann et al., 2017) have enticed many researchers, sometimes with initial reservations, to 43 embrace the scientific Python ecosystem. They have also enabled the creation of a variety of impactful applications 44 and libraries for tasks such as template matching for earthquake detection (Chamberlain et al., 2018), complex ray-45 tracing (Bloch and Audet, 2023), seismic signal classification (Bueno et al., 2020), ambient noise correlations (Jiang 46 and Denolle, 2020), seismic utility packages (Chambers et al., 2021) and many others. In this same spirit, DASCore 47 aims to facilitate the rapid development of DAS-based research workflows and provide a robust foundation on which 48 other projects can build. 49

5 2 Library Description

⁵¹ DASCore provides the following high-level features:

- An object-oriented interface to working with DAS data and metadata
- IO support for DAS files and file archives
- Processing and transformation routines
- Static visualizations

56 2.1 Data Structures

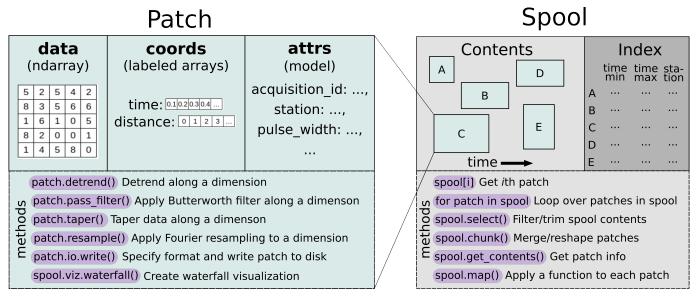
DASCore's application programming interface (API) was inspired by ObsPy and the multi-dimensional array library Xarray (Hoyer and Hamman, 2017). DASCore utilizes Patch and Spool data structures to facilitate data processing and management (Figure 1). For readers familiar with ObsPy, the patch is analogous to ObsPy's Trace and is modeled after Xarray's DataArray. The Spool combines the functionality of ObsPy's Stream and Client and is focused on data querying and retrieval.

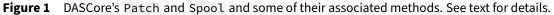
The Patch class has three main attributes: coords which specify the labels and values for each dimension, attrs which stores non-coordinate related metadata, and data which contains an n-dimensional array. The Patch is immutable, to the extent Python allows, so all of its methods return new objects. We chose to make the Patch and its sub-components immutable in order to minimize errors related to data mutation, allow safe sharing of Patch components, and make distributed computing simpler.

Rather than a concrete implementation, the Spool is better thought of as an *interface* which unifies data access across a variety of sources. It enables DASCore code to treat an archive of DAS files in a file system, a single data file, or DAS data loaded into memory, in an identical manner. Additionally, using DASCore's plug-in system, external

3

codes can add support for other file formats and data sources. For example, a separate package currently under 70 development will provide Spool implementations to interact with a number of databases and remote resources. 71 In addition to a unified interface, most Spool implementations lazily plan the selection, chunking, and merging 72 of data sources through the chunk and select methods. A Spool implementation included in DASCore enables 73 the selection and querying of large file archives using a simple HDF5-based index built on the table and in-kernel 74 query features of PyTables (Alted and Fernández-Alonso, 2003). Although it does take some time to create the index, 75 once it exists DASCore can query and retrieve data very efficiently. Currently, DASCore requires one of the Patch 76 dimensions to be named "time" but this restriction may be lifted in future versions. 77





78 2.2 Processing and Transformations

Processing routines and transformations are implemented as Patch methods. These always return new Patch instances, leaving the original unaltered but sharing immutable components where possible. Most methods and transformations can be applied along any, or multiple, dimensions which are specified using Python's keyword arguments.
Although certainly not exhaustive, a few of the commonly used Patch processing and transformation methods are
shown in Figure 1.

⁸⁴ 2.3 Supported File Formats

DASCore provides four types of file support: read - the ability to load the file contents into one or more Patch objects, write - the ability to dump one or more Patch objects to a file or byte stream, scan - a fast extraction of the file's metadata, and get_format - the ability to automatically determine the format (and version) of a file. Table 1 shows DASCore's file support for the current version, 0.1.0, although we anticipate adding support for more formats in the future.

2.4 Visualization

Although visualization is not DASCore's primary focus, it provides two types of matplotlib-based plots; the water-

fall plot and the wiggle plot. The waterfall plot is a simple 2D color image and scale bar that is commonly used to

4

format & version	read	write	scan	get_format
DASDAE v1	\checkmark	\checkmark	\checkmark	\checkmark
DASHDF5 v1	\checkmark		\checkmark	\checkmark
H5SIMPLE v1	\checkmark		\checkmark	\checkmark
PICKLE	\checkmark	\checkmark		\checkmark
PRODML v2.0	\checkmark		\checkmark	\checkmark
PRODML v2.1	\checkmark		\checkmark	\checkmark
RSF		\checkmark		
SEGY v2.0	\checkmark		\checkmark	\checkmark
TDMS v4713	\checkmark		\checkmark	\checkmark
TERRA15 v4	\checkmark		\checkmark	\checkmark
TERRA15 v5	\checkmark		\checkmark	\checkmark
TERRA15 v6	\checkmark		\checkmark	\checkmark
WAV		\checkmark		

Table 1Supported file formats for DASCore.

visualize dense seismic array data, including DAS data. The wiggle plot is more commonly used in small or sparse
seismic networks and displays a selection of channel traces offset along the y-axis and scaled according to some
trace-specific metric, such as absolute value. For example, Figure 2, shows both a waterfall plot (A) and wiggle plot
(B) of a microseismic event detailed in Staněk et al. (2022). The code to generate this figure is found in Listing 2.

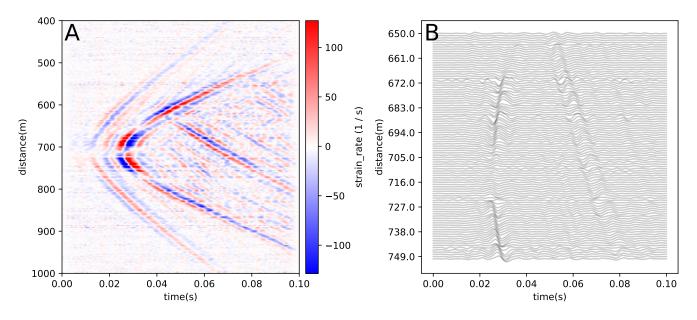


Figure 2 Waterfall (left) and wiggle (right) plots produced by Listing 2.

97 2.5 Software Engineering

⁹⁸ DASCore strives to implement best software engineering practices. It has an extensive test suite which include over ⁹⁹ 1800 automated tests which exercise over 99.5% of the codebase. DASCore also makes use of GitHub's features to ¹⁰⁰ enforce a coding style guide, run the test suite before code can merge into the main branch, organize development ¹⁰¹ planning, code review and issue tracking, and for packaging and automatic releases to the Python package index ¹⁰² and conda-forge. DASCore has comprehensive documentation, which includes tutorials, recipes, API references, and ¹⁰³ notes, hosted at dascore.org. The documentation is built in a somewhat unique way among Python projects because ¹⁰⁴ it uses Quarto (Bauer and Landesvatter, 2023) rather than other popular documentation frameworks such as Sphinx

Listing 1 Example of Patch processing

```
import dascore as dc
patch = (
    # Load data from DASCore's data registry.
    dc.get_example_patch('example_event_1')
    # Taper the ends of the time dimension.
    .taper(time=0.05)
    # Apply a low-pass filter at 300 Hz.
    .pass_filter(time=(..., 300))
)
# Plot the result.
patch.viz.waterfall(show=True, scale=0.2)
```

or MkDocs. Although largely a personal preference, we find Quarto to be more user-friendly, feature complete, and
 easier to customize.

107 3 Additional Examples

3.1 Processing and visualization

DASCore processing (and transformation) methods are typically combined in a chain of method calls. Structuring code in this way provides a unique semantic meaning to each line, leaves room for comments, and avoids creating intermediary variables. Listing 1 provides an example of using DASCore to load, taper, filter, and visualize an example patch.

Visualization functions are found in the patch viz namespace, and since they operate on matplotlib axes, they are highly customizable. For example, Listing 2 shows the code used to produce Figure 2.

115 3.2 Units

Most of DASCore's functionality provides support for units using the Pint library. Units improve the clarity of the code
 intent and can reduce errors. Listing 3 provides an example of importing a few common units such as meter (m),
 foot (ft), and millisecond (ms), filtering the selected desired portion of data, and converting Patch's distance units to
 feet.

120 3.3 Archive management

Listing 4 code shows how to index and query a collection of DAS files in a directory. The Spool.update method ensures any files with timestamps after the last update are appended to the index. With these concepts, DASCore can also process data associated with active acquisitions in near real-time.

124 **3.4** Parallel processing

Since DASCore Spool instances act as a *sequence* of patches, many of the popular multi-process/distributed frameworks can use them to easily implement embarrassingly parallel workflows. For example, Listing 5 provides an example of using the ProcessPoolExecutor from Python's standard library to spread out a processing workflow to multiple processes. This can also be done with libraries like Dask (Rocklin, 2015) which provide an Executor-like interface (an object which has a map method).

```
Listing 2 Example of Patch visualization
import dascore as dc
import matplotlib.pyplot as plt
# Setup matplotlib figure/axis.
_, (ax1, ax2) = plt.subplots(
    1, 2, figsize=(10, 4.5)
)
# Load example patch.
patch = dc.get_example_patch(
    "example_event_2"
)
# Sub-select only center channels.
sub_patch = patch.select(
    distance=(650, 750)
)
# Plot waterfall.
patch.viz.waterfall(ax=ax1, scale=0.5)
# Plot wiggles.
sub_patch.viz.wiggle(ax=ax2, scale=0.5)
# Add subplot labels.
ax1.text(.01, .99, 'A', ha='left', va='top',
transform=ax1.transAxes, size=24)
ax2.text(.01, .99, 'B', ha='left', va='top',
transform=ax2.transAxes, size=24)
plt.tight_layout()
plt.show()
```

Listing 3 Example of using units

```
import dascore as dc
from dascore.units import m, ft, ms
patch = (
    dc.get_example_patch()
    # Trim ten millisecond from patch start and end.
    .select(time=(10*ms, -10*ms), relative=True)
    # Apply spatial filter specifying wavelength.
    .pass_filter(distance=(3*m, 6*m))
    # Convert distance coord to ft.
    .convert_units(distance=ft)
)
```

Listing 4 Example for interacting with directory of DAS files

```
import dascore as dc
from dascore.units import second, minute
spool = dc.spool("data_path").update()
sub_spool = spool.select(
    # Select time range.
    time=("2021-01-01", "2021-01-01T12:00"),
    # Query supports posix style matching.
    tag="experiment_??",
)
# Chunk data into patches with overlap.
sub_chunked_spool = sub_spool.chunk(
    time=10*minute,
    overlap=30*second,
)
# Iterate the spool to get patches.
for patch in sub_chunked_spool:
...
```

Listing 5 Example of parallel processing

```
from concurrent.futures import ProcessPoolExecutor
import dascore as dc
def patch_function(patch):
    """A custom function for processing patches."""
    ...
spool = dc.get_example_spool("random_das")
executor = ProcessPoolExecutor()
results = spool.map(patch_function, client=executor)
...
```

Listing 6 Example of converting a Patch to data formats used by external libraries

```
import dascore as dc
patch = dc.get_example_patch()
# Access raw data and coordinates.
data = patch.data
time_array = patch.coords.get_array('time')
dist_array = patch.coords.get_array('distance')
# Convert a patch to an obspy stream.
stream = patch.io.to_obspy()
# Convert a 2D patch to a pandas DataFrame.
df = patch.io.to_dataframe()
# Convert a patch to an Xarray DataArray.
dar = patch.io.to_xarray()
```

3.5 Escape Hatches

Although DASCore's abstractions are useful for basic processing, users may want to work with DAS data in other ways.
 To that end, DASCore provides several "escape hatches" for accessing raw data directly or converting data contained
 in a Patch to another data structure. Listing 6 shows several such examples. First, this example extracts the data of a
 patch, which is a 2D NumPy array. The two coordinate arrays can also be extracted, resulting in two 1D NumPy arrays.
 Additionally, the to_obspy(), to_pandas(), and to_xarray() methods can be applied to a patch to convert these
 to an ObsPy Stream, a Pandas DataFrame, or an Xarray DataArray, respectively. The latter is particularly useful as
 the Xarray/PanGeo ecosystem (Hamman et al., 2018) is well equipped for large-scale cloud computing.

4 Future Plans and DASDAE

DASCore is the foundational library of a broader initiative known as the distributed acoustic sensing data analysis 139 ecosystem (DASDAE), and is distributed through the DASDAE GitHub organization. Similar to the Astropy project 140 Price-Whelan et al. (2022), DASDAE aims to foster a community of compatible open-source packages for a variety 141 of fiber-optic sensing projects. We aim for DASCore to have a relatively light set of dependencies, to contain tools 142 useful for many DAS projects across application domains, and to maintain high standards of testing and documenta-143 tion. Other DASDAE packages are expected to be compatible with DASCore, but may focus on processing workflows 144 with more dependencies, or may focus on specific applications such as near-surface imaging, low-frequency DAS 145 processing, machine learning, etc. More information can be found at dasdae.org. 146

In addition to expanding the processing and IO support, we plan to implement a class for managing experiment metadata, tentatively called an Inventory. The Inventory will be a Pydantic model hierarchy which extends the metadata included in the Patch. It will be capable of capturing general information about DAS acquisitions including fiber type, splice locations, interrogator configuration, tap-tests, etc. The Inventory will be based on the community-driven DAS meta-data standards developed by the DAS research coordination network (RCN) and the ProdML standard used in the oil and gas industry (Shipley et al., 2008). ¹⁵⁴ Although the information in this paper is correct at the time of submission, the most up-to-date details can be found
 ¹⁵⁵ at DASCore's website (https://dascore.org).

¹⁵⁶ DASCore development efforts are supported in part by the NSF Geoinformatics Program, under grant #2148614,

¹⁵⁷ NSF Earth Science Postdoctoral Fellowship award #2053085, and sponsors of the Center for Wave Phenomena.

The findings and conclusions in this paper are those of the authors and do not necessarily represent the official position of the National Institute for Occupational Safety and Health, Centers for Disease Control and Prevention or

¹⁶⁰ any other affiliated organization of the authors.

Data and code availability

DASCore's documentation is found at https://dascore.org. The code repository, issue tracker, and general development occur on https://github.com/dasdae/dascore. As of the submission of this manuscript, the latest version of

- DASCore is 0.1.0 which was archived on 2024-01-11 with the following DOI: 10.5281/zenodo.10494398.
- 165

Competing interests

¹⁶⁷ The authors declare no competing interests and have fully disclosed all financial support for this project.

168 References

- Alted, F. and Fernández-Alonso, M. PyTables: processing and analyzing extremely large amounts of data in Python. *PyCon2003. April*, pages
 1–9, 2003.
- ¹⁷¹ Bauer, P. C. and Landesvatter, C. Writing a reproducible paper with RStudio and Quarto. 2023.
- Bloch, W. and Audet, P. PyRaysum: Software for Modeling Ray-theoretical Plane Body-wave Propagation in Dipping Anisotropic Media.
 Seismica, 2(1), 2023.
- ¹⁷⁴ Bueno, A., Zuccarello, L., Díaz-Moreno, A., Woollam, J., Titos, M., Benítez, C., Álvarez, I., Prudencio, J., and De Angelis, S. PICOSS: Python ¹⁷⁵ interface for the classification of seismic signals. *Computers & geosciences*, 142:104531, 2020.
- ¹⁷⁶ Chamberlain, C. J., Hopp, C. J., Boese, C. M., Warren-Smith, E., Chambers, D., Chu, S. X., Michailos, K., and Townend, J. EQcorrscan: Re-¹⁷⁷ peating and near-repeating earthquake detection and analysis in Python. *Seismological Research Letters*, 89(1):173–181, 2018.
- ¹⁷⁸ Chambers, D. J., Boltz, M. S., and Chamberlain, C. J. ObsPlus: A Pandas-centric ObsPy expansion pack. *Journal of open source software*, 6
 (60):2696, 2021.
- Hamman, J., Rocklin, M., and Abernathy, R. Pangeo: a big-data ecosystem for scalable earth system science. In EGU General Assembly
 Conference Abstracts, page 12146, 2018.
- Heimann, S., Kriegerowski, M., Isken, M., Cesca, S., Daout, S., Grigoli, F., Juretzek, C., Megies, T., Nooshiri, N., Steinberg, A., et al. Pyrocko-An
 open-source seismology toolbox and library. 2017.
- ¹⁸⁴ Hoyer, S. and Hamman, J. Xarray: ND labeled arrays and datasets in Python. *Journal of Open Research Software*, 5(1), 2017.
- Jiang, C. and Denolle, M. A. NoisePy: A new high-performance python tool for ambient-noise seismology. Seismological Research Letters,
- ¹⁸⁶ 91(3):1853–1866, 2020.
 - 10

- Krischer, L., Megies, T., Barsch, R., Beyreuther, M., Lecocq, T., Caudron, C., and Wassermann, J. ObsPy: A bridge for seismology into the
 scientific Python ecosystem. *Computational Science & Discovery*, 8(1):014003, 2015.
- Lindsey, N. J. and Martin, E. R. Fiber-optic seismology. Annual Review of Earth and Planetary Sciences, 49:309–336, 2021.
- Price-Whelan, A. M., Lim, P. L., Earl, N., Starkman, N., Bradley, L., Shupe, D. L., Patil, A. A., Corrales, L., Brasseur, C., Nöthe, M., et al. The As-
- tropy Project: sustaining and growing a community-oriented open-source project and the latest major release (v5.0) of the core package.
- ¹⁹² The Astrophysical Journal, 935(2):167, 2022.
- Rocklin, M. Dask: Parallel computation with blocked algorithms and task scheduling. In *Proceedings of the 14th python in science conference*,
 volume 130, page 136. SciPy Austin, TX, 2015.
- Shipley, D., Weltevrede, B., Doniger, A., Klumpen, H. E., and Ormerod, L. Production data standards: The PRODML business case and
 evolution. In SPE Intelligent Energy International Conference and Exhibition, pages SPE–112259. SPE, 2008.
- 197 Spica, Z. J., Ajo-Franklin, J., Beroza, G. C., Biondi, B., Cheng, F., Gaite, B., Luo, B., Martin, E., Shen, J., Thurber, C., Viens, L., Wang, H.,
- ¹⁹⁸ Wuestefeld, A., Xiao, H., and Zhu, T. PubDAS: A PUBlic Distributed Acoustic Sensing Datasets Repository for Geosciences. Seismological
- ¹⁹⁹ *Research Letters*, 94:983–998, 2023.
- 200 Staněk, F., Jin, G., and Simmons, J. Fracture imaging using DAS-recorded microseismic events. Frontiers in Earth Science, 10:907749, 2022.