# Early Paleocene Paleoceanography and Export Productivity in the Chicxulub Crater

- 4 Christopher M. Lowery<sup>1</sup>\*, Heather L. Jones<sup>2</sup>, Tim Bralower<sup>2</sup>, Ligia Perez Cruz<sup>3</sup>, Catalina
- 5 Gebhardt<sup>4</sup>, Michael T. Whalen<sup>5</sup>, Elise Chenot<sup>6</sup>, Jan Smit<sup>7</sup>, Marcie Purkey Phillips<sup>1</sup>, Konstantin
- 6 Choumiline<sup>8</sup>, Ignacio Arenillas<sup>9</sup>, Jose A. Arz<sup>9</sup>, Fabien Garcia<sup>10</sup>, Myriam Ferrand<sup>10</sup>, Johanna
- 7 Lofi<sup>6</sup>, Sean P.S. Gulick<sup>1</sup>, Exp. 364 Science Party<sup>11</sup>
- 8 <sup>1</sup>Institute for Geophysics, Jackson School of Geosciences, University of Texas at Austin, USA
- 9 <sup>2</sup>Department of Geosciences, Pennsylvania State University, University Park, USA
- <sup>3</sup>Instituto de Geofísica, Universidad Nacional Autónoma De México, Ciudad de México, México
- <sup>4</sup>Alfred Wegener Institute Helmholtz Centre of Polar and Marine Research, Bremerhaven, Germany
- <sup>5</sup>Department of Geosciences, University of Alaska Fairbanks, USA
- 13 <sup>6</sup>Géosciences Montpellier, Université de Montpellier, France
- <sup>7</sup>Faculty of Earth and Life Sciences (FALW), Vrije Universiteit Amsterdam, Netherlands.
- 15 <sup>8</sup>Department of Earth Sciences, University of California Riverside, USA
- <sup>9</sup>Departamento de Ciencias de la Tierra and Instituto Universitario de Investigación en Ciencias
- 17 Ambientales de Aragón, Universidad de Zaragoza, E-50009, Spain
- 18 <sup>10</sup>Biogéosciences, Université de Bourgogne Franche-Comté, France
- 19 <sup>11</sup>See Appendix 1
- 20 Corresponding author: Christopher Lowery (cmlowery@utexas.edu)
- 21
- 22 Key Points (three, 140 characters each)
- Export productivity in the Chicxulub crater is high for the first 300 kyr after the K-Pg boundary
- Water column stratification is variable for the first ~Myr of the Paleocene; changes in
- 25 stratification associated with nannofossil turnover
- Many other sites show similar changes ~65.7 Ma, suggesting global change in circulation
- 27 possibly linked to the coeval Dan-C2 hyperthermal

#### 28 Abstract

29 The Chicxulub impact caused a crash in export productivity in much of the world's oceans which 30 contributed to the extinction of 75% of marine species. In the immediate aftermath of the extinction, local 31 export productivity was highly variable, with some sites, including the Chicxulub crater, recording 32 elevated export production. The long-term transition back to more stable export productivity regimes has been poorly documented. Here, we present elemental abundances, foraminiferal and calcareous 33 34 nannoplankton assemblage counts, total organic carbon, and stable carbon isotopes from the Chicxulub 35 crater to reconstruct long-term changes of productivity over the first 3 Myr of the Paleocene. We show 36 that export production was high for the first 300 kyr of the Paleocene and then declined for the next 700 37 kyr. This decline is broadly associated with increasing water column stratification. A final decrease in export productivity occurred after ~ 1 Myr. We suggest that increasing upper water column stratification 38 39 reduced the availability of nutrients in the photic zone, which drove an increase in the efficiency of the 40 biological pump. Increased pump efficiency created a positive feedback which drove the further 41 development of oligotrophic conditions; the onset of oligotrophy perturbed the stable disaster nannoplankton assemblage and allowed other taxa to gain a foothold in the ecosystem. The initial decline 42 43 in export productivity 300 kyr after the boundary is observed across the globe and may have been an 44 important driver of turnover in post-extinction communities. We postulate that these changes are related 45 to the Dan-C2 hyperthermal event.

# 46 Plain Language Summary

The end Cretaceous mass extinction was caused by the impact of an asteroid on the modern Yucatán Peninsula, Mexico. The impact ejected aerosols and dust into the air that blocked out the sun, causing a severe decline in photosynthesis and the collapse of marine food webs. However, the change in the amount of food created by photosynthesizing plankton that makes it to the seafloor (export productivity) was not temporally or spatially uniform across the oceans. At some places, including the Chicxulub crater, export productivity was actually high immediately after the impact. We produced an extended ~3 million year record of export productivity in the crater to determine how long it remained high and why it eventually declined. Export production was very high for the first 300,000 years after the impact and remained elevated for the next 700,000 years. It eventually declined due to changes in mixing in the surface ocean which affected how efficiently nutrients were removed from the surface ocean to the deep sea. This decline caused a change in the population of fossilized primary producers from a few species adapted to high nutrient, high productivity conditions to a diverse population better adapted for low nutrient, low productivity conditions.

# Keywords: K-Pg, Chicxulub Crater, Paleoproductivity, Foraminifera, Nannoplankton, Paleocene, DanC2 Hyperthermal

#### 62 **1. Introduction**

At the end of the Cretaceous Period (~66 Ma), the impact of an asteroid on the Yucatán platform 63 64 in the southern Gulf of Mexico caused the extinction of 75% of species on Earth, including ~90% of 65 pelagic calcifiers such as planktic foraminifera and calcareous nannoplankton (Alvarez et al., 1980; Smit 66 et al., 1980; Hildebrand et al., 1991; Jablonski, 1995; Schulte et al., 2010, Fraass et al., 2015; Knoll and 67 Follows, 2016). Dust and sulfate aerosols ejected from the carbonate and evaporite-rich target rock, as well as soot from possibly global wildfires, blocked the sun, resulting in severe short-term cooling 68 (Vellekoop et al., 2014, 2016; Bardeen et al., 2017 Brugger et al., 2017; Artemieva et al., 2017; Gulick et 69 70 al., *in press*) and collapse of the food chain due to a sharp decline in photosynthesis (Zachos et al., 1989; 71 D'Hondt et al., 1998; Kring, 2007). These effects were short-lived, however, as most dust, soot, and 72 aerosols were removed from the atmosphere on the order of years (Brugger et al., 2017), and the oceans 73 quickly became hospitable, even at ground zero in the Chicxulub crater (Lowery et al., 2018).

The recovery of marine primary productivity was a crucial first step in the overall recovery of the
 ocean ecosystem after this apocalypse. Understanding this process has long been a goal of researchers
 interested in the recovery of life after major mass extinctions (e.g., Hsü and McKenzie, 1985). Early

77 records of productivity after the Cretaceous-Paleogene (K-Pg) mass extinction derived from carbon 78 isotopes show that the vertical gradient of  $\delta^{13}$ C, developed by the export of organic carbon from the 79 surface ocean to the seafloor, collapsed in the early Danian for about 1.8 Myr (Hsü and McKenzie, 1985; 80 Zachos et al., 1989; D'Hondt and Zachos, 1998; Coxall et al., 2006; Birch et al., 2016). This was initially 81 interpreted as evidence of complete or nearly complete cessation of surface ocean productivity, an idea 82 which became known as the Strangelove Ocean (Hsü and McKenzie, 1985). Later, D'Hondt et al. (1998) 83 suggested that surface ocean productivity continued but that the disappearance of larger organisms prevented the export of organic matter to the deep sea (known as the Living Ocean hypothesis). The 84 85 observed changes in the carbon isotope gradient can be explained by a small increase in the percentage (e.g., from 90 to 95%) of the organic matter that is remineralized in the upper ocean (D'Hondt et al., 86 87 1998; Alegret et al., 2012).

88 There is a great deal of data indicating continued organic carbon flux to the deep sea in the early 89 Danian. Benthic foraminifera, which are entirely dependent on the flux of organic matter from above for 90 food, did not suffer extinction at the K-Pg boundary (Culver, 2003; Alegret et al., 2012). Biogenic 91 barium, a paleoproductivity proxy which has been shown to correlate with organic matter flux from 92 overlying surface water, i.e., *export* productivity (e.g., Griffith and Paytan, 2007), indicates that export 93 production did not uniformly decline across the oceans, as some sites actually show an increase in export 94 the period after the Chicxulub impact (Hull and Norris, 2011). Broadly, sites in the Gulf of Mexico/North 95 Atlantic/Tethys region record reduced export production in the early Danian (Alegret et al., 2001; 96 Esmery-Senlet et al., 2015; Vellekoop et al., 2017), whereas sites in the central Pacific record increased 97 export production during the same time period (Hull and Norris, 2011). This geographic heterogeneity 98 was proposed to be driven by the uneven distribution of toxic metals in the ocean, related to distance from 99 the Chicxulub crater and the angle of the impact, interpreted to be from south to north (Jiang et al., 2010). 100 However, new modelling based on geophysical datasets and results from recent International Ocean 101 Discovery Program/International Continental Drilling Program (IODP/ICDP) joint Expedition 364, which 102 drilled the peak ring of the Chicxulub crater (Morgan et al., 2017), has found that the angle of impact was 103 steeply inclined and that the direction was towards the southern hemisphere (Collins et al., in review; 104 Lowery et al., 2019). Moreover, cores taken just above the impact-generated rocks show evidence of the 105 rapid establishment of a healthy, high-productivity ecosystem in the crater within 30 kyr of the impact 106 (Lowery et al., 2018). This was an order of magnitude quicker than the recovery of export productivity at 107 other Gulf of Mexico/North Atlantic sites, which suggests that differences in marine productivity were 108 not driven by distance from the crater, impact direction, or linked environmental factors. Rather, it 109 appears that this post-impact heterogeneity must be controlled by more seemingly "random" ecological 110 factors like incumbency and competitive exclusion (Hull et al., 2011; Schueth et al., 2015; Lowery et al., 111 2018).

It is unclear how long high export productivity persisted at ground zero, and how it relates to global patterns of heterogeneous export production in the early Danian. Was this locality oceanographically pre-disposed to high export productivity, or did changing conditions eventually lead to a decline? If so, what conditions shifted to cause lower export production?

116 The answers to these questions, particularly the cause of the shift from heterogeneous post-impact 117 export productivity regimes to whatever succeeded them, also have important bearing on our 118 understanding of the biological recovery after the Chicxulub impact. Perhaps surprisingly, given the rapid recovery of export productivity and the high diversity of planktic foraminifera, the recovery of calcareous 119 120 nannofossil diversity was delayed within the Chicxulub crater. Disaster taxa, including cyst-forming 121 dinoflagellates such as Cervisiella (a genus previously known as Thoracosphaera) and the eutrophic 122 nannoplankton Braarudosphaera, dominated nannofossil assemblages for a million years after the K-Pg 123 boundary (Jones et al., 2019). Ecological experimentation, exemplified by a series of acmes of taxa which rapidly increased then declined in abundance ("boom-bust successions"), began ~ 1 Myr after the impact 124 125 (Jones et al., 2019), well after similar successions at other sites had subsided (e.g., Bown, 2005; Schueth 126 et al., 2015). Jones et al. (2019) attributed the persistence of disaster species within the Chicxulub crater

to high productivity for the first million years of the Paleocene. These disaster taxa were better adapted to
high nutrient conditions, and thus likely outcompeted other calcareous phytoplankton until nutrient
concentrations began to decline, at which point a more diverse ecosystem was slowly established via
boom-bust successions. Export productivity and photic zone nutrient concentrations are thus believed to
be fundamental to ecological recovery (Jones et al., 2019). Understanding the timing and driver(s) of
changes in export productivity is essential to constrain the fundamental controls on the early recovery of
phytoplankton diversity.

134 There are a number of environmental changes which may have influenced changes in export 135 productivity in the early Danian. Deccan volcanism began in the Maastrichtian and continued until 136 approximately 65.6 Ma (Schoene et al., 2019) to 65.4 Ma (Sprain et al., 2019), or 400 kyr to 600 kyr after 137 the boundary. Environmental effects of Deccan volcanism have been proposed as a mechanism to delay the recovery of life following the K-Pg mass extinction (e.g., Gertsch et al., 2011; Renne et al., 2015; 138 139 Punekar et al., 2014a,b), although it is often unclear what is meant by "recovery." Lowery and Fraass 140 (2019) found no relationship between the recovery of planktic foraminifer species diversity and the "main 141 phase" of Deccan volcanism (or its subsequent termination) in the earliest Danian. Perhaps Deccan 142 volcanism instead exerted some influence on the recovery of export productivity. Meanwhile, the first 143 Paleogene hyperthermal event occurred a mere 300 kyr after the K-Pg boundary. The Dan-C2 144 hyperthermal is characterized by two negative carbon isotope excursions coincident with a similar double 145 spike in clay content and Fe content, and decrease in Ca in deep sea cores (Quillévéré et al., 2008; Coccioni et al., 2010). Each excursion lasts ~40 kyr and they are separated by ~100 kyr, which Quillévéré 146 147 et al. (2008) interpreted as evidence of an orbital driver. Whatever the root cause, this event clearly had an effect on marine ecosystems, altering assemblages of foraminifera and calcareous nannoplankton and 148 149 possibly driving eutrophication, shoaling of the lysocline, and deoxygenation (Coccioni et al., 2010). Was 150 the Dan-C2 also responsible for changes in export production?

Here, we examine planktic and benthic foraminifera, calcareous nannoplankton, and major, minor, and trace elements to reconstruct export productivity, water column stratification, terrigenous flux, and phytoplankton population change during the early Paleocene interval (66.0-62.5 Ma) of IODP Site M0077 in the Chicxulub crater (Figure 1). These data are used to determine how long export productivity remained elevated and if its eventual decline is due to changing environmental conditions. We then compare our data from Chicxulub to coeval sites spanning the Paleocene oceans.

#### 157 2. Material and Methods

158 In 2016, IODP/ICDP Expedition 364 drilled the peak ring (e.g., Morgan et al., 2016) of the 159 Chicxulub crater (Morgan et al., 2017), coring over 100 m of post-impact Paleogene sediments with 160 nearly 100% recovery. Ten meters of Paleocene pelagic carbonates were recovered at the base of the post-161 impact section, conformably overlying the top of the impact breccia. The uppermost 40 cm of this interval 162 is cut by four disconformities and spans the middle and late Paleocene; the rest of the section, the focus of 163 this study, spans the earliest to middle Paleocene, and is continuous from 66 to  $\sim$ 62 Ma (Morgan et al., 164 2017). Planktic foraminiferal and calcareous nannofossil samples were taken from identical depths 165 throughout the core and prepared using standard techniques. To obtain elemental abundance data, cores 166 were scanned on the AVAATECH XRF Core Scanner II at the University of Bremen. Total organic carbon (TOC) and bulk rock stable carbon isotopes were also measured using standard techniques. Please 167 168 see supplemental information for full discussion of the analytical techniques employed here.

#### 169 **2.1 Age Model**

The age model used here (Table 1) is a slightly updated version of that produced by the
Expedition 364 Science Party (Gulick et al., 2017). Calcareous nannofossil age determination is based on
the CP zonation scheme of Okada and Bukry (1980) following the taxonomic concepts of Perch-Nielsen
(1985) and Bown (1998). Planktic foraminifer biostratigraphy is based on the P zones of Berggren and
Pearson (2005) as modified by Wade et al. (2011), following the taxonomic concepts of Olsson et al.

175 (1999) and Pearson et al. (2006). Key taxa are illustrated in Figure 2. Calibrated ages assigned to each 176 datum are those reported in Appendix 3 of the Geologic Time Scale 2012 (Gradstein et al., 2012). 177 Because calcareous nannoplankton are poorly preserved at Chicxulub and form diachronous acmes 178 following the K-Pg mass extinction (Jones et al., 2019), zonal markers are either absent or inconsistent 179 with the planktic foraminifer datums. For this reason, we only used the planktic foraminifer biozones to 180 construct the age model (Table 1). Paleomagnetic reversals are not included in the age model because a 181 heterogenous chemical remnant re-magnetization occurred throughout the study interval obscuring the original polarity (Morgan et al., 2017; Gulick et al., in press). 182

#### 183 **3. Results and Discussion**

## 184 3.1 M0077 Sedimentology and Terrigenous Flux

The Paleocene interval at Site M0077 is primarily pelagic carbonate with varying degrees of 185 186 dilution by terrigenous material (Figure 3). We reconstruct terrigenous flux using several elemental 187 proxies and magnetic susceptibility (Figure 3). Iron is generally correlated with terrigenous sediments, 188 while calcium is primarily sourced from marine calcifiers. Both Fe and Ca are often used to infer 189 carbonate dissolution in deep sea cores, particularly during the Paleogene, which was characterized by 190 discrete episodes of CO<sub>2</sub> release, warming, and ocean acidification (Bralower et al., 2002; Edgar et al., 191 2007; Quillévéré et al., 2008; Coccioni et al., 2010). However, we conclude that Fe and Ca variations are 192 driven by changes in dilution rather than dissolution because: (1) Site M0077 is relatively shallow, around 193 700 m water depth in the Paleocene (Lowery et al., 2018), well above the early Paleocene lysocline; and 194 (2), intervals of elevated Fe/depressed Ca do not correspond to intervals of reduced foraminifer 195 preservation (Figure 4). Core material at Site M0077 is strongly lithified, and had to be broken down with 196 a mortar and pestle prior to soaking. An unfortunate side effect of this aggressive disaggregation is the 197 fracturing of some fraction of the foraminifera. We did not distinguish foraminifera broken in this way 198 from fragments of foraminifera which may have experienced partial dissolution on the seafloor due to 199 deposition below the lysocline, a common proxy for ocean acidification ("Foram Fractionation Index;"

200 Thunell 1976). In order to establish some quantitative proxy for foraminifer preservation, we instead 201 report the number of individuals in each counted population that could not be identified to the genus level. 202 These "planktic spp." are excluded from population analysis (other than planktic/benthic ratio) but 203 provide a useful approximation of preservation, with more unidentifiable individuals indicating worse 204 preservation. There is a slight positive correlation between Fe and preservation, and a corresponding 205 negative correlation between Ca and preservation (Figure 4). Enhanced preservation in carbonate-poor 206 intervals is likely due to dilution of the pure pelagic carbonate by clay (marls and organic-poor shales 207 generally contain the best-preserved fossils), and thus increases in Fe are interpreted to represent 208 terrigenous flux.

209 A number of trends in terrigenous flux are evident in the Paleocene interval of Site M0077 (Figure 3). Overall, terrigenous flux was low for the first ~ 1 Myr of the Danian and higher thereafter. 210 211 Numerous shorter peaks are superimposed on this long-term trend. The base rate of terrigenous flux, 212 particularly in Fe, is elevated in the upper part of the record relative to the low points around 615.6 mbsf 213 (65.4 Ma) and the base of the pelagic limestone. It should be noted that the closest land was > 500 km214 away in modern central Mexico (Gulick et al., *in press*), and thus terrigenous material transported to Site 215 M0077 was dominated by clay that only slightly diluted the pelagic carbonate. Increases in the 216 terrigenous component, however, are a useful proxy for changes in continental weathering in the Gulf of 217 Mexico basin and likely indicate increased riverine flux, which we postulate drove changes in 218 stratification.

#### 219 **3.2 M0077 Export Productivity**

Biogenic barium, primarily preserved in marine sediments as barite (BaSO<sub>4</sub>), strongly correlates
with modern export production (Dymond et al., 1992; Francois et al., 1995; Eagle et al., 2003; Paytan and
Griffith, 2007) and is thus a commonly used export productivity indicator (e.g., Payton et al., 1996; Bains
et al., 2000; Griffith and Paytan, 2012), including in the early Paleocene (Hull and Norris, 2011). Barite is
primarily formed in marine environments during the remineralization of sinking organic matter, but it can

225 also be sourced from terrigenous sediments. Therefore, to isolate the biogenic fraction, barium is 226 normalized to the terrestrially-sourced element titanium (Dymond et al., 1992; Paytan and Griffith, 2007). 227 Different continental drainage basins may have differing Ba/Ti ratios, and thus long-term changes in 228 sediment source area or dust vs. riverine flux may bias the data by indicating apparent changes in export 229 productivity (Payton and Griffith, 2007). However, significant changes in the sediment source to the 230 southern Gulf of Mexico did not occur until the Laramide Orogeny, which began in the late Paleocene 231 and therefore would not have influenced early Paleocene sedimentation (Galloway et al., 2000). Because 232 there is also not a major long-term change in sediment type (pelagic carbonate) over the interval studied 233 here, we consider sedimentary source changes to be an unlikely driver of observed trends in biogenic 234 barium. To test this interpretation, we compare the Ba/Ti export productivity proxy to several other 235 productivity proxies, specifically planktic foraminifer assemblage changes and benthic foraminiferal 236 abundance.

Paleocene planktic foraminifera exhibit several adaptations in their trophic strategies, which
allow some groups to thrive in low-nutrient environments. Microperforate and smooth normal perforate
planktic foraminifera (*Guembelitria, Globoconusa, Parvularugoglobigerina, Woodringina,*

240 *Chiloguembelina*, etc.) were grazers, feeding on phytoplankton and any organic detritus that they could 241 catch in their network of rhizopodia. Their food sources did not include most motile zooplankton, which 242 are generally able to free themselves from such unsupported rhizopodal networks (Hemleben et al., 1991). 243 In the early Danian, however, some new genera (*Eoglobigerina* and the Subbotinids) evolved spines, long 244 protrusions of calcite which provide an anchor for the rhizopods and allow them to hold on to motile prey, 245 enabling these groups to adapt a carnivorous lifestyle and open a new food source: other zooplankton 246 (Hemleben et al., 1991; Olsson et al., 1999). Several million years later, another group of planktic 247 foraminifera acquired photosymbionts, beginning with *Praemurica uncinata* and followed by *Acarinina*, Morozovella, and Igorina (Coxall et al., 2006). In the modern ocean, photosymbiont-bearing planktic 248 249 foraminifera tend to dominate in oligotrophic subtropical gyres. Spinose and symbiont-bearing planktic

foraminifera are thus better adapted to food-limited environments, and we expect them to be predominant
in oligotrophic waters. On the other hand, non-spinose, non-symbiont bearing planktics, the grazers, are
best adapted to eutrophic environments, and should be dominant there.

253 Benthic foraminifera are also powerful paleoenvironmental indicators. They are primarily 254 sensitive to changes in dissolved oxygen and food supply, with fewer benthics in dysoxic or oligotrophic 255 environments (Jorissen et al., 1995; Gooday, 2003; Van Hinsbergen et al., 2005). Benthic abundance is also often inversely correlated with water depth (e.g., Murray, 1976; Culver, 1988; Van der Zwaan et al., 256 257 1990; Leckie and Olson, 2003). The seafloor at Site M0077 was clearly well-oxygenated throughout the 258 study interval, as evidenced by abundant ichnofauna (Morgan et al., 2017). Additionally, the site was 259 located in upper/middle bathyal depths (600-700 m; Gulick et al., 2008; Lowery et al., 2018), and low-260 amplitude sea level change throughout the early Paleocene (Kominz et al., 2008) should not have affected the % benthics at this depth. With changes in oxygen and sea level thus ruled out, we are confident that 261 262 food supply to the seafloor (i.e., export production) was the strongest influence on % benthics at Site M0077. 263

264 Export productivity was high overall in the early Danian, and broadly declined from 66.0 to ~64.5 Ma (616.5 to ~613.7 mbsf), based on Ba/Ti, % benthics, and planktic trophic groups (Figure 5). Ba/Ti 265 266 ratios, the highest resolution dataset, show that the interval of highest export productivity terminated 267 sharply around 65.7 Ma (616.2 mbsf). This time interval corresponds to the Dan-C2 hyperthermal 268 (Quillévéré et al., 2008; Coccioni et al., 2010); unfortunately, low sedimentation rates, extensive 269 bioturbation, and diagenetic alteration (expressed as stylolites in the core) mean that the carbon isotope 270 excursion for this hyperthermal is not preserved in our section. The subsequent period of decline is 271 interrupted by a second peak in export production which occurred around 65.2 Ma (615.1 mbsf), after 272 which export production flattens out. The initial ~1 Myr period of high, generally declining productivity 273 is also evident in the foraminifera. Benthic foraminifera, dependent on the flux of organic matter from 274 above, are abundant overall in the lower Danian, as are non-spinose, non-symbiont bearing planktic

foraminifera, which are best suited to eutrophic environments. The rest of the study interval is
characterized by low and stable Ba/Ti ratios (with several small short-lived increases), higher abundances
of oligotrophic planktic foraminifera, fewer benthic foraminifera, and an increasingly diverse calcareous
nannoplankton assemblage.

### 279 3.3 Water Column Structure

280 Planktic foraminiferal paleoecology also provides insight into local hydrography. Planktic 281 for a provide the format of the provided and the provided 282 single-species isotopic analysis (e.g., Aze et al., 2011; Birch et al., 2012). The pervasive foraminiferal 283 recrystallization throughout Site M0077 prevents this kind of geochemical analysis, but fortunately we 284 can use the Paleocene compilation of Aze et al. (2011) to assign the species to depth habitats (Table 2). Here, we use the relative proportion of mixed layer, thermocline, and sub thermocline taxa to reconstruct 285 286 the degree to which the water column was stratified. Dominance of mixed layer taxa indicates the lack of 287 suitable habitat for thermocline/subthermocline species, suggesting weak stratification with the mixed 288 layer habitat extending through much of the photic zone. Higher abundances of thermocline and 289 subthermocline taxa indicate a more stable habitat for these species, which may result from stronger water 290 column stratification. Conversely, a dominance of mixed layer taxa may indicate the presence of an oxygen minimum zone below the mixed layer preventing colonization of those depths except during 291 292 particular seasons.

Overall, Site M0077 is dominated by mixed layer taxa for the first ~ 200 kyr of the Danian,
followed by a shift to more stratified waters from ~ 200-400 kyr (616.3-615.9 mbsf) after the boundary, a
return to mixed-layer dominated waters from 400-900 kyr (615.9-614.9 mbsf) after the boundary, and
finally a permanent shift toward stable stratified waters after 900 kyr (above 614.9 mbsf).

#### 297 4. Evolution of surface ocean circulation in the early Chicxulub Crater

Synthesizing this diverse dataset, we interpret a progression from a high productivity, well-mixed
water column to one that is oligotrophic and stratified. This progression occurs in several steps (see
numbered, shaded bars on Figure 5) as follows:

301 4.1 High export productivity, well-mixed water column (66.0-65.9 Ma).

The first 100 kyr after the Chicxulub impact (616.5-616.4 mbsf) is characterized by high export

303 production and is dominated by mixed-layer planktic foraminifera, predominantly *Guembelitria*,

304 *Globoconusa*, and *Parvularugoglobigerina*, while the disaster taxon *Cervisiella* dominated the

305 nannoplankton community. Several acmes of planktic foraminifera occurred across the Tethys and North

306 Atlantic after that K-Pg boundary, termed Planktic Foraminiferal Acme Stages (PFAS; Arenillas et al.,

2000, 2006, 2016; Alegret et al., 2004). These represent a coeval succession of dominant taxa in open

308 marine sections over a wide geographic area. The presence of these acme stages within the crater (Figure

309 6) is another indication that the planktic foraminiferal populations are representative of at least regional

trends and not local processes unique to the crater. PFAS-1, the predominance of *Guembelitria*,

311 corresponds to this earliest interval of post-impact sedimentary rocks.

# **4.2 High export productivity, increasing stratification (65.9-65.7 Ma).**

313During the period from 100-300 kyr after the impact (616.4-616.1 mbsf), high export productivity

314 continued but thermocline and sub-thermocline dwelling foraminifera (*Eoglobigerina* and

315 *Chiloguembelina*) become more common. This transition is coincident with a small increase in

terrigenous flux (see also Figure 3) which we propose led to the increased stratification. PFAS-2, the

317 predominance of *Globoconusa* and *Parvularugoglobigerina*, occurs in this interval (Figure 6).

**4.3 Declining export productivity, well stratified water column (65.7-65.6 Ma).** 

A sharp drop in export productivity occurred 300 kyr after the boundary (616.1 mbsf) during a period of well-developed water column stratification (indicated both by planktic foraminifer assemblages and the first measurable organic carbon). *Braarudosphaera* became predominant in the nannofossil 322 assemblage, although foraminifer-sized calcispheres (tentatively identified as Cervisiella) also bloomed at 323 that this time, suggesting that this taxon may have just become larger. This event is not associated with 324 any evidence for increased terrigenous flux. PFAS-3, the predominance of *Woodringina* and the sub-325 thermocline-dwelling Chiloguembelina, also begins in this interval. This correlation suggests that the 326 changes in stratification observed at Site M0077 are part of larger trends that extend at least across the 327 North Atlantic. The observed stratification may have been driven primarily by the warming that occurred 328 at this time, associated with the Dan-C2 hyperthermal, which is not recorded in our carbon isotope data 329 but occurred at 65.7 Ma (Quillévéré et al., 2008). The lack of the diagnostic isotope excursion for this event here is likely due to a combination of low sedimentation rate and pervasive bioturbation combined 330 331 with diagenetic alteration of the carbonate; there is no stratigraphic evidence for a hiatus at this level, and 332 no change in sedimentation rate to indicate the absence of  $\sim 200$  kyr worth of sediment.

333 A clear change in export productivity and/or upper water column stratification occurs 300 kyr 334 after the K-Pg boundary at many sites around the globe. In the western Gulf of Mexico, benthic 335 for a miniferal assemblages indicate a return to pre-extinction levels of export production ~300 kyr post 336 impact (Alegret et al., 2001; Alegret and Thomas, 2005), presumably also as a result of the observed 337 regional changes in stratification. Benthic foraminifer assemblages also recover ~300 kyr after the K-Pg 338 boundary on the eastern side of the Atlantic Ocean in Spain (Alegret and Thomas, 2005). PFAS-3 begins 339 around this level, and is characterized in part by a proliferation of *Chiloguembelina* (Arenillas et al., 340 2000), a sub-thermocline dweller (D'Hondt and Zachos, 1993) also suggesting increased stratification. At the Gubbio section in Italy, the Dan-C2 hyperthermal is also associated with increased stratification as 341 342 well as an increase in benthic foraminifer abundance, suggesting higher export productivity or a more efficient biological pump (Coccioni et al., 2010). At Walvis Ridge in the South Atlantic, Foraminifer 343 344 isotope data also indicate an increase in thermal stratification (Birch et al., 2016). At Maud Rise in the 345 Southern Ocean, low Ba/Ti and Ba/Fe ratios begin to recover ~300 kyr after the K-Pg boundary (Hull and 346 Norris, 2011). At Shatsky Rise in the equatorial Pacific, high post-extinction export productivity spikes

and then declines ~300 kyr post impact (Hull and Norris, 2011). These sites are broadly distributed
geographically, and represent a range of depositional environments. Although there are other sites at
which no change is observed at this point in time (e.g., Vigo Seamount, São Paulo Plateau, and Wombat
Plateau; Hull and Norris, 2011), we note that the lack of a globally consistent shift in productivity may be
considered analogous to the productivity response to the Paleocene-Eocene Thermal Maximum (PETM),
which was dominated by local signals (e.g., Gibbs et al., 2006).

353 The widespread, global changes in export production 300 kyr after the K-Pg mass extinction 354 occurred at least 100 kyr before the final cessation of Deccan volcanism (Schoene et al., 2019; Sprain et 355 al., 2019), but it is coeval with the Dan-C2 hyperthermal, suggesting a causal link with this hyperthermal 356 and a lack of evidence for any purported cooling effect from the Deccan volcanism (e.g., Fendley et al., 357 2019). Unfortunately, the Dan-C2 event has seen relatively little study, and its global effects are poorly 358 understood (e.g., Quillévéré et al., 2008 and Coccioni et al., 2010). Although not as well studied as the 359 Eocene hyperthermals, the Dan-C2 event occurs at a critical moment in Earth's history, as the early K-Pg 360 recovery interval came to an end and new Paleocene organisms became established; we suggest that the 361 Dan-C2 hyperthermal event requires additional focused study.

# **4.4 Moderate export productivity, poorly stratified water column (65.6-65.2 Ma).**

400 kyr after the impact (615.9 mbsf), water column stratification weakened and mixed layer taxa
again dominated the assemblage. Benthic foraminifera reached their peak abundance, indicating a welloxygenated seafloor with an adequate food supply. Foraminifer-sized calcispheres peaked and then
declined as *Cervisiella* again dominated the nannofossil assemblage. Microperforate planktic
foraminifera, best adapted to eutrophic conditions, still dominated the foraminiferal population, as did
eutrophic nannoplankton taxa (i.e., *Cerviseilla* and *Braarudosphaera*). Taken together, the productivity
proxies suggest that surface waters were still eutrophic but that export productivity was declining.

370 **4.5 Stratification redevelops and productivity declines (65.2-64.3 Ma)** 

371	Over the next ~ million years (615.2-613.2 mbsf) stratification strengthened, indicated by both
372	planktic foraminifera and TOC, while export productivity slowly declined. Total organic carbon is
373	essentially zero for the first million years of the Danian and is higher, although still low, from 65.0-62.5
374	Ma (Figure 5). TOC enrichment is controlled by both productivity and preservation (e.g., Pederson and
375	Calvert, 1990), so an increase in TOC concurrent with a reduction in export productivity suggests an
376	increase in the preservation potential of organic matter. The most likely mechanism for this increase is
377	reduced ventilation of the seafloor, indicating enhanced stratification at the study area after 65.0 Ma.
378	Increased TOC and decreased export productivity were concurrent with increasing terrigenous flux
379	(Figure 5). Stratification appears to have been linked to increased terrigenous flux, indicated by
380	comparatively elevated Fe, Ti/Al, and magnetic susceptibility through this interval (Figure 3).

381 Declining export productivity was associated with the decline of nannoplankton disaster taxa and the onset of successive acmes of new taxa ("boom-bust successions," Jones et al., 2019) and an increase 382 383 in spinose foraminifera, which have a wider diet than non-spinose, non-symbiont-bearing planktics and 384 thus were (and still are) better suited for lower nutrient waters. Jones et al. (2019) suggested that declining 385 productivity was due to the local recovery of the biological pump; our data indicate that this increased 386 pump efficiency was tied to an increase in stratification. Stratification limits the upwelling of deeper, 387 more nutrient rich waters. Nutrient poor waters are, perhaps counter-intuitively, characterized by a more 388 efficient biological pump than eutrophic waters, as a higher proportion of nutrients are exported out of the 389 photic zone (e.g., Hilting et al., 2008). At Site M0077, this change in photic zone nutrient concentrations 390 disturbed the stable eutrophic disaster nannoplankton assemblage and began a succession of acmes of taxa 391 better adapted to lower nutrient conditions (Figure 6; Jones et al., 2019).

# 392 4.6 Stable, Stratified Water Column (64.3-63.5 Ma)

The rest of the lower Paleocene record at Site M0077 (613.2-611.6 mbsf), below a series of stacked unconformities spanning the uppermost Danian to the PETM, documents a stable, stratified, oligotrophic, open-ocean environment. Following the *Praeprinsius* nannoplankton acme, which terminates around 63.4 Ma (Jones et al., 2019), the post-extinction ecosystem was finally stabilized. The
lead-up to the Latest Danian Event (LDE – just above the study interval) was also characterized by a wellstratified upper water column at Shatsky Rise in the Pacific Ocean (Jehle et al., 2015). Our results show
that in the Gulf of Mexico, at least, increased stratification predates the LDE by several million years.

400 **4.7 Controls on Stratification** 

401 The Chicxulub basin was open to the northeast (Gulick et al., 2008) and thus well connected to 402 the rest of the Gulf of Mexico through the entire depth of the crater. The observed changes in 403 stratification (Figure 3) are not, then, the result of restriction in a silled basin. The first major change in 404 stratification, about 65.8 Ma (~616.3 mbsf), is coincident with a small rise in terrigenous flux, likely 405 associated with increased freshwater input into the Gulf of Mexico basin. The elevated terrigenous input 406 declines but the stratification persists during the period of the Dan-C2 hyperthermal event (Quillévéré et 407 al., 2008); the hyperthermal event and local stratification both end around 65.5 Ma (~615.7 mbsf). The re-408 establishment of a large sub-thermocline population coincides with a second, larger, longer pulse of 409 enhanced weathering that occurred between 65.0 and 65.3 Ma (~615.2-615.0 mbsf), toward the end of the 410 decline in export productivity. The interval of a well-stratified water column after 65.0 Ma (~615.0 mbsf) 411 corresponds to higher background rates of terrigenous flux, and we conclude that changing rates of freshwater input into the 412

#### 413 **4.8 Global Context**

The earliest Danian oceanic environment is often referred to as "unstable" (e.g., Hull et al., 2011). Our data suggest at least one component of this instability is a fluctuating degree of water column stratification, which in turn appears related to changes in export productivity and pelagic ecosystem structure. Overall, stratification appears anti-correlated with export productivity. We conclude that the degree of stratification is a likely driver for the observed trends in export productivity. A well-mixed water column could sustain enhanced primary productivity by delivering nutrients to the photic zone, while a stratified water column limits such mixing. Increased biological pump efficiency at lower nutrient
levels (e.g., Hilting et al., 2008) facilitated increased oligotrophy once stratification caused an initial
decline in photic zone nutrient content. An increase in stratification, driven by an increase in freshwater
flux into the Gulf of Mexico, could thus lead to the observed shift from eutrophic to oligotrophic waters.

424 Strengthening stratification corresponds to the decline in the dominance of *Cervisiella* ~ 200 kyr 425 after the boundary and immediately precedes the beginning of boom-bust successions of calcareous 426 nannoplankton (Jones et al., 2019) ~1 Myr after the K-Pg boundary. We propose that stratification-427 moderated changes in nutrient content were the ultimate control on the anomalously long delay in the 428 recovery of species diversity in calcareous nannoplankton at ground zero (Jones et al., 2019). Global 429 changes in stratification around 300 kyr after the boundary, possibly related to the Dan-C2 hyperthermal, 430 provide an explanation for observed changes in export production that occurred at that time.

#### 431 **4.** Conclusions

432 High export productivity in the Chicxulub crater decreased sharply ~300 kyr after the K-Pg 433 boundary at 66 Ma, slowly declined for another 700 kyr, and then remained low through the next  $\sim 1$ 434 Myr, through ~63 Ma. The record of increased stratification and decreased export production at Site 435 M0077, concurrent with an increase in biological pump efficiency, are the likely cause of the observed 436 decline of the post-impact nannoplankton disaster assemblages and the diversification characterized by 437 successive blooms of Paleocene taxa (Jones et al., 2019). A shift in export production around 300 kyr into 438 the Danian is a feature of many records across the oceans and indicates that the trends in export 439 productivity at Site M0077 are not unique to the crater. Instead, declining productivity appears to be 440 initiated by increased stratification in the Gulf of Mexico, caused both by warming during the Dan-C2 441 hyperthermal and by a general increase of freshwater input into the Gulf, and sustained by increases in 442 biological pump efficiency. The sharp decline in export production during the Dan-C2 coincides with 443 changes in productivity and stratification at many sites across the world, and we believe that this indicates 444 that a global increase in stratification disturbed recovery ecosystems, spurred a recovery of the biological

445 pump, and drove a turnover in the plankton.

#### 446 Data Availability Statement

447 Planktic foraminifer data and XRF core scan data will be uploaded to the NOAA National Climate Data

448 Center before publication. Calcareous nannoplankton data are from Jones et al. (2019) and are archived as

449 <u>GSA Data Repository Item 2019271</u>.

450

# 451 Acknowledgements

452 The authors acknowledge NSF OCE 1737351. We are grateful to Pincelli Hull for her helpful discussions 453 on our data and hers, and to the staff of the Bremen Core Repository for their invaluable help sampling and scanning the core. We also thank Tessa Cayton for her assistance preparing foraminifer samples. I.A. and 454 J.A.A. acknowledge the use of the Servicio General de Apoyo a la Investigación-SAI, Universidad de 455 456 Zaragoza. The European Consortium for Ocean Research Drilling (ECORD) implemented Expedition 364 457 with funding from the International Ocean Discovery Program (IODP) and the International Continental 458 scientific Drilling Project (ICDP). Data and samples can be requested from IODP. U.S. participants in Exp. 459 364 were supported by the U.S. Science Support Program. J.V.M. was funded by NERC, Grant: NE/P005217/1. I.A. and J.A.A. were supported by MINECO/FEDER-UE (project number CGL2015-460 461 64422-P) and MCIU/AEI/FEDER, UE (project number PGC2018-093890-B-I00). This is UTIG Contribution **#XXXX**. 462

463

# 464 Appendix 1

465 **Expedition 364 Science Party**: Elise Chenot, Gail Christeson, Philippe Claeys, Charles

466 Cockell, Marco J. L. Coolen, Ludovic Ferrière, Catalina Gebhardt, Kazuhisa Goto, Sophie

467 Green, Sean Gulick, Heather Jones, David A. Kring, Johanna Lofi, Christopher M. Lowery,

468 Claire Mellett, Joanna Morgan, Rubén Ocampo-Torres, Ligia Perez-Cruz, Annemarie

469 Pickersgill, Michael Poelchau, Auriol Rae, Cornelia Rasmussen, Mario Rebolledo-Vieyra, Ulrich

470 471	Riller, Honami Sato, Jan Smit, Sonia Tikoo, Naotaka Tomioka, Jaime Urrutia-Fucugauchi, Michael Whalen, Axel Wittmann, Long Xiao, Kosei Yamaguchi, William Zylberman
472	
473	
474	
475	
476	
477	
478	
479	
480	
481	
482	
483	
484	
485	
486	
487	
488	
489	

- **Table 1.** Biostratigraphic datums for the Paleocene interval of Hole M0077A. Nannofossil datums
- 491 marked with asterisks are not used in the age model. Datum ages after Gradstein et al. (2012).

Taxon	Zone	Sample Above	Sample Below	Avg. Depth	Datum Age
Discoaster multiradiatus	Base of CP8	607.26	607.37	607.315	57.21
Morozovella acuta	Base of P4b	607.52	607.76	607.65	57.79
Heliolithus kleinpellii*	Base of CP5	607.52	607.76	607.65	59.94
Igorina pusilla	Base of P3a	609.28	609.3	609.29	62.6
Praemurica uncinata	Base of P2	610.6	610.65	610.63	63
Globanomalina compressa	Base of P1c	612.36	612.41	612.385	63.9
Chiasmolithus danicus*	Base of CP2	612.5	612.75	612.625	64.81
Subbotina triloculinoides	Base of P1b	615.21	615.26	615.235	65.25
Parvularugoglobigerina eugubina	Base of P1a	616.15	616.2	616.175	65.72
Parvularugoglobigerina eugubina	Base Pα	616.56	616.56	616.56	66

493 Table 2. Planktic foraminifer depth habitat assignments based on the ecogroups of Aze et al., 2011. All assignments are from that paper unless

494 otherwise noted. No taxa assigned to Groups 5 and 6 appear in our dataset.

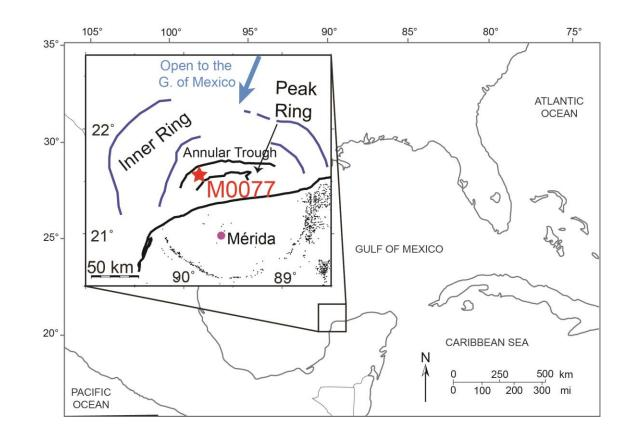
Aze et al. 2011 Group ecogroups		Explanation	Members
Group 1	Open ocean mixed-layer tropical/subtropical, with symbionts	Very heavy $\delta^{\rm 13}\text{C}$ and relatively light $\delta^{\rm 18}\text{O}$	Morozovella, Igorina, Acarinina, Praemurica inconstans~,
Group 2	Open Ocean mixed-layer tropical/subtropical, without symbionts	$\delta^{13}\text{C}$ lighter than species with symbionts; also relatively light $\delta^{18}\text{O}$	Guembelitria*, Parvularugoglobigerina*, Woodringina*, Globoconusa daubjergensis*†, Rectuvigerina cretacea*, Praemurica taurica, Preamurica pseudoinconstans, Subbotina triangularis, Praemurica uncinata
Group 3	Open Ocean thermocline	Light $\delta^{\rm 13}\text{C}$ and relatively heavy $\delta^{\rm 18}\text{O}$	Globanomalina, Eoglobogerina Parasubbotina varianta, Subbotina trivialis, Subbotina triloculinoides
Group 4	Open Ocean sub-thermocline	Very light $\delta^{\rm 13}\text{C}$ and very heavy $\delta^{\rm 18}\text{O}$	Chiloguembelina midwayensis*, Chiloguembelina morsei^, P. pseudobulloides
Group 5	High Latitude	Species only found in high latitude sites	N/A
Group 6	Upwelling/high productivity	Species only found in sites of high productivity or upwelling	N/A

\*Olsson et al., 1999 and references therein

<sup>†</sup>Olsson (1999): "Although its abundance in near-shore sequences indicates a near-surface planktic habitat (Troelsen, 1957; Keller, 1989; Liu and Olsson, 1992), its oxygen isotopic signature and open-marine abundance patterns suggest a preference for relatively cool water masses (Premoli Silva and Boersma, 1989; D'Hondt and Keller, 1991; Liu and Olsson, 1992; D'Hondt and Zachos, 1993)."

~Norris (1996) and Birch et al. (2012) describe *P. inconstans* as first symbiont-bearing planktic.

^no isotope data are available for any other Paleocene Chiloguembelinids, so we place *Ch. morsei* in this group based on the data from its cousin *Ch. midwayensis*.



**Figure 1.** Location map showing the position of IODP Site M0077 within the Chicxulub crater.

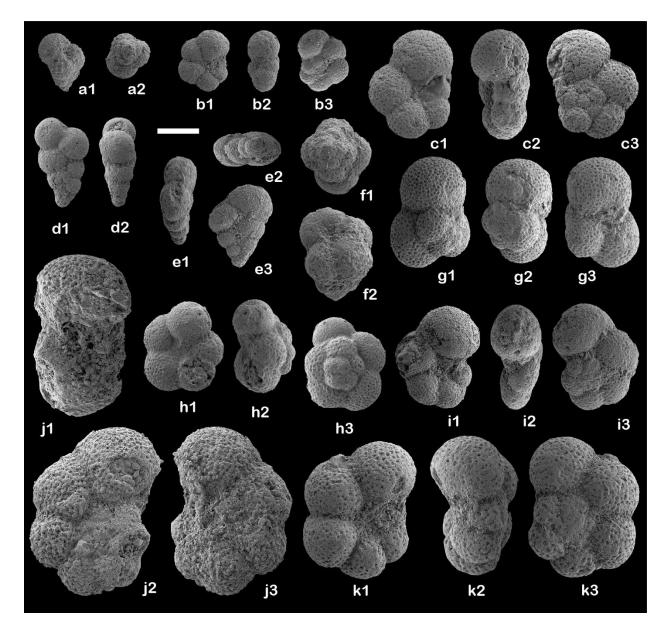
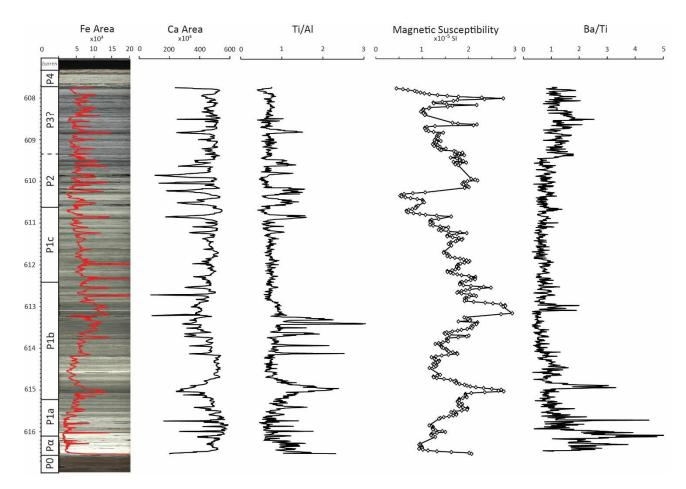


Figure 2. SEM images of planktic foraminiferal index-species and other relevant species (scale bar = 100 microns). (a) *Guembelitria cretacea* (364-M0077A-39R-2 85-86 cm); (b) *Parvularugoglobigerina eugubina* (364-M077A-40R-1 17-18 cm); (c) *Parasubbotina pseudobulloides* (364-M0077A-39R-1 128-129 cm); (d) *Chiloguembelina morsei* (364-M0077A-39R-2 98-99 cm); (e) *Chiloguembelina midwayensis* (364-M0077A-39R-3 41-42 cm); (f) *Globoconusa daubjergensis* (364-M0077A-37R-2 116-117 cm); (g) *Subbotina triloculinoides* (364-M0077A-38R-2 60-61 cm); (h) *Eoglobigerina edita* (364-M077A-38R-2 60-61 cm); (i) *Globanomalina compressa* (364-M0077A-37R-1 116-117 cm);

507 37-38 cm).



509 Figure 3. Sedimentological proxies vs. depth. Core linescan composite of the Paleocene interval at Site 510 M0077 is overlaid by XRF Fe counts. Increased Fe, decreased Ca, increased Ti/Al, and higher magnetic 511 susceptibility are all proxies for higher terrigenous flux. Increased Ba/Ti indicated higher local export 512 productivity.

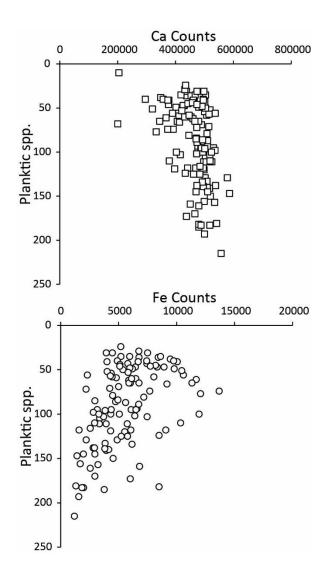
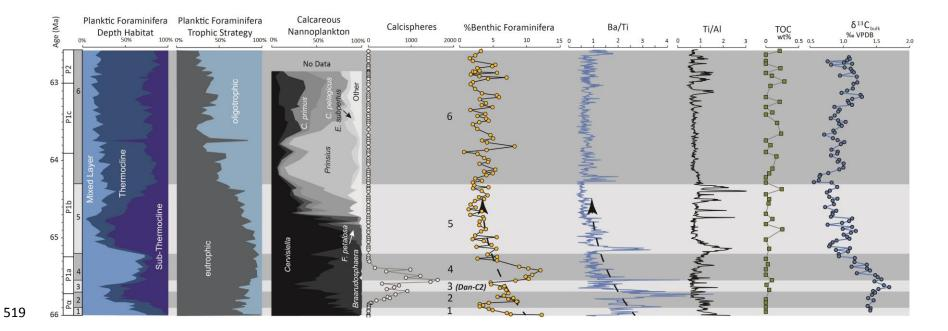
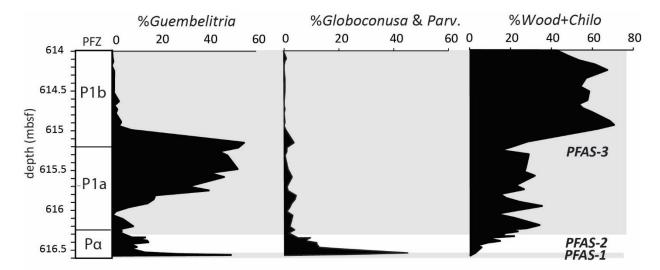


Figure 4. Preservation vs Calcium and Iron XRF counts. Better preservation is toward zero on the y-axis (i.e., fewer unidentifiable foraminifera). Two outliers >80,000 from pyrite-rich samples at the base of the section were removed from the Fe plot. Ca shows a weak negative correlation with good preservation while Fe shows a weak positive correlation with good preservation. This pattern is the opposite of what would be expected if these trends were caused by dissolution.



**Figure 5.** Paleoceanography proxies plotted by age. Planktic foraminifer by depth habitat record the stratification of the upper water column; see Table 2 for species assigned to mixed layer, thermocline, and subthermocline planktic foraminifer groups. Planktic foraminifera by trophic strategy record changes in paleoproductivity, Calcareous nannoplankton diversity shows the relative abundance of all (non-reworked) species of calcareous nannoplankton present. Calcispheres shows the abundance of calcispheres >45  $\mu$ m. %Benthics is the percentage of benthic foraminifera relative to all foraminifera, and probably responds primarily to nutrient flux to the seafloor. Ba/Ti records paleoproductivity, with high ratios indicating high productivity. Ti/Al records terrigenous flux (see Fig. 4) and TOC (total organic carbon) corresponds to changes in preservation potential at the seafloor; here, preservation increase is probably due to water column stratification.



**Figure 6.** Quantitative stratigraphic distribution of early Danian planktic foraminiferal groups at Site M0077 and Planktic Foraminiferal Acme Stages (PFAS) 1-3: PFAS-1 is the predominance of *Guembelitria*, PFAS-2 is the predominance of *Parvularugoglobigerina* and *Globoconusa* (or *Palaeoglobigerina* according to Arenillas and Arz, 2017), and PFAS-3 is the predominance of *Woodringina* and *Chiloguembelina*. A second acme of *Guembelitria* (or *Chiloguembelitria* according to Arenillas and Arz, 2017) occurs within this stage across the Tethys, as is also evident at Site M0077.

534

535

536

537

- 538
- 539

540

## 542 **REFERENCES**

- Alegret, L., Molina, E., & Thomas, E. (2001). Benthic foraminifera at the Cretaceous-Tertiary boundary
  around the Gulf of Mexico. *Geology*, 29, 891-894.
- Alegret, L., & Thomas, E. (2005). Cretaceous/Paleogene boundary bathyal paleo-environments in the
  central North Pacific (DSDP Site 465), the Northwestern Atlantic (ODP Site 1049), the Gulf of
  Mexico and the Tethys: The benthic foraminiferal record. *Palaeogeography, Palaeoclimatology, Palaeoecology*, 224, 53-82.
- Alegret, L., Arenillas, I., Arz, J. A., & Molina, E. (2004). Foraminiferal event-stratigraphy across the
  Cretaceous/Paleogene boundary. *Neues Jahrbuch für Geologie und Paläontologie Abhandlungen*,
  234, 25-50.
- Alegret, L., E. Thomas, & K.C. Lohmann (2012), End-Cretaceous marine mass extinction not caused by
   productivity collapse, Proceedings of the National Academy of Sciences, 109(3), 728-732.
- Alvarez, L.W., Alvarez, W., Asaro, F., & Michel, H.V., 1980. Extraterrestrial cause of the Cretaceous–
  Tertiary extinction. Science 208, 1095–1108.
- Arenillas, I., Arz, J. A., Molina, E., & Dupuis, C. (2000). An independent test of planktic foraminiferal
  turnover across the Cretaceous/Paleogene (K/P) boundary at El Kef, Tunisia; catastrophic mass
  extinction and possible survivorship. *Micropaleontology*, 46, 31-49.
- 559 Arenillas, I., Arz, J.A., Grajales-Nishimura, J.M., Murillo-Muñetón, G., Alvarez, W., Camargo-Zanoguera,
- 560 A., Molina, E., Rosales-Domínguez, C. (2006). Chicxulub impact event is Cretaceous/Paleogene
- boundary in age: new micropaleontological evidence. *Earth and Planetary Science Letters*, 249,
- **562** 241-257.

563	Arenillas, I., Arz, J.A., Grajales-Nishimura, J.M., Rojas-Consuegra, R. (2016). The Chicxulub impact is
564	synchronous with the planktonic foraminifera mass extinction at the Cretaceous/Paleogene
565	boundary: new evidence from the Moncada section, Cuba. Geologica Acta, 14(1), 35-51.
566	Arenillas, I., Arz, J.A. (2017). Benthic origin and earliest evolution of the first planktonic foraminifera after
567	the Cretaceous/Paleogene boundary mass extinction. Historical Biology, 29, 17-24.
568	Artemieva N. et al., 2017, Quantifying the Release of Climate-Active Gases by Large Meteorite Impacts
569	With a Case Study of Chicxulub, Geophysical Research Letters, ISSN: 0094-8276
570	Aze, T., Ezard. T.H.G., Purvis, A., Coxall, H.K., Stewart, D.R.M., Wade, B.S., & Pearson, P.N. (2011), A
571	phylogeny of Cenozoic macroperforate planktonic foraminifera from fossil data, Biological
572	Reviews, 86, 900-927.
573	Bains, S., Norris, R.D., Corfield, R.M., & Faul, K.L. (2000). Termination of global warmth at the
574	Palaeocene/Eocene boundary through productivity feedback. Nature, 407, 171.
575	Bardeen, C. G., Garcia, R. R., Toon, O. B., & Conley, A. J. (2017). On transient climate change at the
576	Cretaceous- Paleogene boundary due to atmospheric soot injections. Proceedings of the National
577	Academy of Sciences, 114(36), E7415-E7424.
578	Berggren, W. A., & Pearson, P. N. (2005). A revised tropical to subtropical Paleogene planktonic
579	foraminiferal zonation. The Journal of Foraminiferal Research, 35, 279-298.
580	Birch, H. S., Coxall, H. K., & Pearson, P. N. (2012). Evolutionary ecology of Early Paleocene planktonic
581	foraminifera: size, depth habitat and symbiosis. <i>Paleobiology</i> , 38(3), 374-390.
582	Birch, H.S., Coxall, H.K., Pearson, P.N., Kroon, D., & Schmidt, D.N. (2016). Partial collapse of the
583	marine carbon pump after the Cretaceous-Paleogene boundary. Geology, 44, 287-290.
584	Boersma, A., & Silva, I.P. (1989). Atlantic Paleogene biserial heterohelicid foraminifera and oxygen
585	minima. Paleoceanography, 4, 271-286.

- Bown, P. (1998). *Calcareous nannofossil biostratigraphy* (pp. 1-315). Chapman and Hall; Kluwer
  Academic.
- Bralower, T.J., Silva, I.P. & Malone, M.J., 2002. New evidence for abrupt climate change in the Cretaceous
  and Paleogene: An Ocean Drilling Program expedition to Shatsky Rise, northwest Pacific. *GSA TODAY*, *12*, pp.4-10.
- Brugger, J., Feulner, G., & Petri, S. (2017). Baby, it's cold outside: Climate model simulations of the
  effects of the asteroid impact at the end of the Cretaceous. *Geophysical Research Letters*, 44,
  419-427.
- Coccioni, R., Frontalini, F., Bancalà, G., Fornaciari, E., Jovane, L., & Sprovieri, M. (2010). The Dan-C2
  hyperthermal event at Gubbio (Italy): Global implications, environmental effects, and
  cause(s). *Earth and Planetary Science Letters*, 297, 298-305.
- 597 Collins, G.S., Patel, N., Rae, A.S., Davies, T.M., Morgan, J.V. Gulick, S.P.S. and Expedition 364
- Scientists (2017). Numerical simulations of Chicxulub crater formation by oblique impact. *Lunar and Planetary Science Conference XLVII*, abstract #1832.
- Coxall, H.K., S. D'Hondt, & J.C. Zachos (2006), Pelagic evolution and environmental recovery after the
  Cretaceous-Paleogene mass extinction, Geology, 34(4), 297-300.
- Culver, S.J. (1988), New foraminiferal depth zonation of the northwestern Gulf of Mexico, *Palaios*, 3,
  603 69–85.
- Culver, S. J. (2003). Benthic foraminifera across the Cretaceous–Tertiary (K–T) boundary: a
  review. *Marine Micropaleontology*, 47(3-4), 177-226.
- D'Hondt, S., & Keller, G. (1991). Some patterns of planktic foraminiferal assemblage turnover at the
  Cretaceous-Tertiary boundary. *Marine Micropaleontology*, 17, 77-118.

- D'Hondt, S., & Zachos, J.C. (1993). On stable isotopic variation and earliest Paleocene planktonic
  foraminifera. *Paleoceanography*, 8, 527-547.
- D'Hondt, S., King, J., & Gibson, C. (1996). Oscillatory marine response to the Cretaceous-Tertiary
  impact. *Geology*, 24, 611-614.
- 612 D'Hondt, S., Donaghay, P., Zachos, J.C., Luttenberg, D., & Lindinger, M. (1998). Organic carbon fluxes
- and ecological recovery from the Cretaceous-Tertiary mass extinction. *Science*, 282, 276-279.
- D'Hondt, S., & Zachos, J.C. (1998). Cretaceous foraminifera and the evolutionary history of planktic
   photosymbiosis. *Paleobiology*, 24, 512-523.
- Dymond, J., Suess, E., & Lyle, M. (1992). Barium in deep-sea sediment: A geochemical proxy for
  paleoproductivity, *Paleoceanography*, 7, 163-181. doi:10.1029/92PA00181
- Eagle, M., Paytan, A., Arrigo, K.R., van Dijken, G., & Murray, R.W. (2003). A comparison between excess
  barium and barite as indicators of carbon export, *Paleoceanography*, 18, 1021.
  doi:10.1029/2002PA000793
- Edgar, K.M., Wilson, P.A., Sexton, P.F., & Suganuma, Y., (2007) No extreme glaciation during the main
  Eocene calcite compensation depth shift, *Nature*, 448, 908-911.
- 623 Esmeray-Senlet, S., Wright, J.D., Olsson, R.K., Miller, K.G., Browning, J.V., & Quan, T.M. (2015).
- Evidence for reduced export productivity following the Cretaceous/Paleogene mass extinction,
  Paleoceanography, 30, doi:10.1002/2014PA002724.
- 626 Fraass, A.J., Kelly, D.C., & Peters, S.E. (2015), Macroevolutionary history of the planktic
- 627 foraminifera Annual Reviews of Earth and Planetary Science, 43, 139-166.
- Francois, R., Honjo, S., Manganini, S.J., & Ravizza, G.E. (1995). Biogenic barium fluxes to the deep sea:
  Implications for paleoproductivity reconstruction, *Global Biogeochemical Cycles*, 9, 289-303.
  doi:10.1029/95GB00021.

- Galloway, W.E., Ganey-Curry, P.E., Li, X., & Buffler, R.T. (2000), Cenozoic depositional history of the
  Gulf of Mexico basin, *AAPG Bulletin*, 84, 1743-1774.
- 633 Gertsch, B., Keller, G., Adatte, T., Garg, R., Prasad, V., Berner, Z., & Fleitmann, D. Environmental effects
- of Deccan volcanism across the Cretaceous–Tertiary transition in Meghalaya, India, *Earth and Planetary Science Letters* **310** 272-285 (2011).
- Gibbs, S.J., Bralower, T.J., Bown, P.R., Zachos, J.C., & Bybell, L.M. (2006). Shelf and open-ocean
  calcareous phytoplankton assemblages across the Paleocene-Eocene Thermal Maximum:
  Implications for global productivity gradients. *Geology*, 34, 233-236.
- 639 Gooday, A.J., (2003), Benthic Foraminifera (Protista) as tools in deep-water palaeoceanography:
- 640 environmental influences on faunal characteristics, *Advances in Marine Biology*, 46, 1–90.
- Gradstein, F.M., Ogg, J.G., Schmitz, M., & Ogg, G., Eds. (2012), *The Geologic Times Scale 2012*.
  Elsevier B.V., Amsterdam, Netherlands.
- 643 Griffith, E.M., & Paytan, A. (2012). Barite in the ocean–occurrence, geochemistry and
- 644 palaeoceanographic applications. *Sedimentology*, 59, 1817-1835.
- 645 Gulick, S.P., Barton, P.J., Christeson, G.L., Morgan, J.V., McDonald, M., Mendoza-Cervantes, K.,
- 646 Pearson, Z.F., Surendra, A., Urrutia-Fucugauchi, J., Vermeesch, P.M., & Warner, M.R. (2008).

647 Importance of pre-impact crustal structure for the asymmetry of the Chicxulub impact

- 648 crater. *Nature Geoscience*, 1, 131.
- 649 Gulick, S., Morgan, J., Mellett, C.L., Green, S.L., Bralower, T., Chenot, E., Christeson, G., Claeys, P.,
- 650 Cockell, C., Coolen, M.J.L., Ferrière, L., Gebhardt, C., Goto, K., Jones, H., Kring, D., Lofi, J.,
- 651 Lowery, C., Ocampo-Torres, R., Perez-Cruz, L., Pickersgill, A.E., Poelchau, M., Rae, A.,
- 652 Rasmussen, C., Rebolledo-Vieyra, M., Riller, U., Sato, H., Smit, J., Tikoo, S., Tomioka, N.,
- 653 Urrutia- Fucugauchi, J., Whalen, M., Wittmann, A., Yamaguchi, K., Xiao, L., & Zylberman, W.,

654	2017. Site M0077: Post-Impact Sedimentary Rocks. In Morgan, J., Gulick, S., Mellett, C.L.,
655	Green, S.L., and the Expedition 364 Scientists, Chicxulub: Drilling the K-Pg Impact
656	Crater. Proceedings of the International Ocean Discovery Program, 364: College Station, TX
657	(International Ocean Discovery Program). https://doi.org/10.14379/iodp.proc.364.105.2017
658	Gulick, S.P.S., Bralower, T.J., Ormö, J., Hall, B., Grice, K., Schaefer, B., Lyons, S., Freeman, K.H.,
659	Morgan, J.V., Artemieva, N., Kaskes, P., de Graff, S.J., Whalen, M.T., Collins, S.M., Verhagen,
660	C., Christeson, G.L., Claeys, P., Coolen, M.J., Goderis, S., Goto, K., Grieve, R., McCall, N.,
661	Osinksi, G.R., Rae, A., Riller, U., Smit, J., Vajda, V., Wittman, A., and Expedition 364 Scientists,
662	(In Press) The First Day of the Cenozoic. Proceedings of the National Academy of Sciences.
663	Hemleben, C., Spindler, M., & Anderson, O. R. (1989). Modern planktonic foraminifera. Springer
664	Science & Business Media.
665	Hemleben, C., Mühlen, D., Olsson, R.K., & Berggren, W.A. (1991). Surface texture and the first
666	occurrence of spines in planktonic foraminifera from the early Tertiary. Geologisches Jahrbuch,
667	128, 117-146.
668	Hildebrand, A.R., Penfield, G.T., Kring, D.A., Pilkington, M., Camargo, A.Z., Jacobsen, S.B., & Boynton,
669	W.V., 1991. Chicxulub Crater: a possible Cretaceous/Tertiary boundary impact crater on the
670	Yucatán Peninsula, Mexico. Geology 19, 867–871.
671	Hsü, K.J., & McKenzie, J.A. (1985). A "Strangelove" ocean in the earliest Tertiary. The Carbon Cycle and
672	Atmospheric CO: Natural Variations Archean to Present, 487-492.
673	Hull, P.M., & R.D. Norris (2011), Diverse patterns of ocean export productivity change across the
674	Cretaceous-Paleogene boundary: New insights from biogenic barium, Paleoceanography, 26(3).
675	Hull, P. M., Norris, R. D., Bralower, T. J., & Schueth, J. D. (2011). A role for chance in marine recovery
676	from the end-Cretaceous extinction. Nature Geoscience, 4, 856-860.

- Jablonski, D. (1995) in *Extinction Rates* (eds. Lawton, J. H. & May, R. M.) 25–44 Oxford Univ. Press,
  Oxford.
- Jehle, S., Bornemann, A., Deprez, A., & Speijer, R.P. (2015). The impact of the latest Danian event on
  planktic foraminiferal faunas at ODP site 1210 (Shatsky rise, Pacific Ocean). *PloS one*, 10,
  e0141644.
- Jiang, S., T.J. Bralower, M.E. Patzkowsky, L.R. Kump, &J.D. Schueth (2010), Geographic controls on
  nannoplankton extinction across the Cretaceous/Palaeogene boundary, Nature Geoscience, 3(4),
  280.
- Jones, H., Lowery, C.M., and Bralower, T. (*Accepted*). Delayed calcareous nannoplankton boom-bust
   successions in the earliest Paleocene Chicxulub Crater. *Geology*.
- 687 https://doi.org/10.1130/G46143.1
- Jorissen, F.J., H.C. de Stigter, & J.G.V. Widmark, (1995), A conceptual model explaining benthic
  foraminiferal microhabitats, *Marine Micropaleontology*, 26, 3–15.
- Keller, G. (1989). Extended Cretaceous/Tertiary boundary extinctions and delayed population change in
  planktonic foraminifera from Brazos River, Texas. *Paleoceanography and Paleoclimatology*, 4,
  287-332.
- 693 Kominz, M.A., Browning, J.V., Miller, K.G., Sugarman, P.J., Mizintseva, S., & Scotese, C.R. (2008).
- Late Cretaceous to Miocene sea-level estimates from the New Jersey and Delaware coastal plaincoreholes: an error analysis. *Basin Research*, 20, 211-226.
- Knoll, A.H. & Follows, M.J. (2016) A bottom-up perspective on ecosystem change in Mesozoic oceans,
   *Proceedings of the Royal Society B* 283 2016755.
- Kring, D. A. (2007). The Chicxulub impact event and its environmental consequences at the Cretaceous–
   Tertiary boundary: *Palaeogeography, Palaeoclimatology, Palaeoecology*, 255, 4-21.

- 700 Leckie, R.M., & H.C. Olson, (2003), Foraminifera as proxies for sea-level change on siliciclastic margins,
- in: Olson, H.C., and R.M. Leckie, eds., *Micropaleontologic proxies for sea-level change and* stratigraphic discontinuities, SEPM Special Publication No. 75, 5–19.
- 703 Lirer, F. (2000). A new technique for retrieving calcareous microfossils from lithified lime
- deposits. *Micropaleontology* 46, 365-369.
- Liu, C., & Olsson, R.K. (1992). Evolutionary radiation of microperforate planktonic foraminifera
  following the K/T mass extinction event. *The Journal of Foraminiferal Research*, 22, 328-346.
- Lowery, C.M. et al., 2018, Rapid Recovery of Life At Ground Zero of the End Cretaceous Mass Extinction,
   *Nature* v. 558, p. 288-291, <a href="https://doi.org/10.1038/s41586-018-0163-6">https://doi.org/10.1038/s41586-018-0163-6</a>
- Lowery, C.M. & Fraass, A.J. (2019). Explanation for delayed recovery of species diversity following the
   end Cretaceous mass extinction. *Nature Ecology and Evolution* <u>https://doi.org/10.1038/s41559-</u>
   019-0835-0
- Lowery, C.M., Bralower, T.J., Christeson, G., Gulick, S.P.S., Morgan, J.V., and Expedition 364 Scientists
   (2019). Ocean Drilling Perspectives on Meteorite Impacts. *Oceanography* 32, 120-134.
   https://doi.org/10.5670/oceanog.2019.133
- MacLeod, K. G., Quinton, P. C., Sepúlveda, J., & Negra, M. H. (2018). Postimpact earliest Paleogene
  warming shown by fish debris oxygen isotopes (El Kef, Tunisia). *Science*, 360(6396), 1467-1469.
- 717 Morgan J.V. & 34 others, 2016, The formation of peak rings in large impact craters, *Science* 354, 878-882.
- 718 Morgan, J.V., S.P.S. Gulick, C.L. Mellet, S.L. Green, & Expedition 364 Scientists (2017) Chicxulub:
- 719 Drilling the K-Pg Impact Crater, Proceedings of the International Ocean Discovery Program, 364,
- 720 International Ocean Discovery Program, College Station, TX, doi:
  721 10.14379/iodp.proc.364.103.2017.

- Murray, J.W. (1976), A method of determining proximity of marginal seas to an ocean, *Marine Geology*,
  22, 103–119.
- Norris, R. D. (1996). Symbiosis as an evolutionary innovation in the radiation of Paleocene planktic
  foraminifera. *Paleobiology*, 22, 461-480.
- Okada, H., and Bukry, D. (1980). Supplementary modification and introduction of code numbers to the
  low-latitude coccolith biostratigraphic zonation (Bukry, 1973; 1975). *Marine Micropaleontology*,
  5, 321-325.
- Olsson, R. K., Berggren, W. A., Hemleben, C. I., & Huber, B. T. (1999). Atlas of Paleocene planktonic
  foraminifera. *Smithsonian Contributions to Paleobiology* 85.
- Paytan, A., Kastner, M., and Chavez, F.P. (1996). Glacial to interglacial fluctuations in productivity in the
  equatorial Pacific as indicated by marine barite. *Science*, 274, 1355-1357.
- Paytan, A., and Griffith, E.M. (2007). Marine barite: Recorder of variations in ocean export productivity,
   in *Encyclopedia of Paleoclimate and Ancient Environments*, Gornitz, V., Ed., p. 643-651, Springer,
   New York.
- 736 Pearson, P.N., Olsson, R.K., Huber, B.T., Hemleben, C., and Berggren, W. A. (2006). Atlas of Eocene
- 737 Planktonic Foraminifera, Cushman Foundation for Foraminiferal Research Special Publications,
  738 vol. 41. Washington, DC, 513.
- Pedersen, T. F., & Calvert, S. E. (1990). Anoxia vs. productivity: what controls the formation of organiccarbon-rich sediments and sedimentary Rocks?. *AAPG Bulletin*, 74(4), 454-466.
- Perch-Nielsen, K. (1985). Cenozoic calcareous nannofossils. *In* Bolli, H.M., Saunders, J.B., and PerchNielsen, K. (Eds.) *Plankton stratigraphy*, Cambridge: Cambridge University Press. 427-554.
- 743 Punekar, J., Mateo, P., & Keller, G. (2014a) Effects of Deccan volcanism on paleoenvironment and planktic
- foraminifera: A global survey, *Geological Society of America Special Papers*, 505, 91-116.

- Punekar, J., Keller, G., Khozyem, H., Hamming, C., Adatte, T., Tantawy, A.A., & Spangenberg, J.E.
  (2014b) Late Maastrichtian–early Danian high-stress environments and delayed recovery linked to
  Deccan volcanism, *Cretaceous Research*, 49, 63-82.
- Quillévéré, F., Norris, R.D., Kroon, D., and Wilson, P.A. (2008). Transient ocean warming and shifts in
  carbon reservoirs during the early Danian. *Earth and Planetary Science Letters*, 265, 600-615.
- Renne, P.R., Sprain, C.J., Richards, M.A., Self, S., Vanderkluysen, L., & Pande, K. (2015) State shift in
  Deccan volcanism at the Cretaceous-Paleogene boundary, possibly induced by impact, *Science*,
  350, 76-78.
- 753 Schoene, B., Eddy, M. P., Samperton, K. M., Keller, C. B., Keller, G., Adatte, T., & Khadri, S. F. (2019).
- 754 U-Pb constraints on pulsed eruption of the Deccan Traps across the end-Cretaceous mass
  755 extinction. *Science*, *363*(6429), 862-866.
- Schueth, J. D., T. J. Bralower, S. Jiang, and M. E. Patzkowsky (2015), The role of regional survivor
  incumbency in the evolutionary recovery of calcareous nannoplankton from the
  Cretaceous/Paleogene (K/Pg) mass extinction, Paleobiology, 41(4), 661-679.
- Schulte, P. and 40 others, (2010), The Chicxulub asteroid impact and mass extinction at the CretaceousPaleogene boundary, Science, 327, 1214-1218.
- 761 Smit, J. and J. Hertogen (1980). An extraterrestrial event at the Cretaceous-Tertiary boundary, Nature 285:
  762 198-200.
- Sprain, C. J., Renne, P. R., Vanderkluysen, L., Pande, K., Self, S., & Mittal, T. (2019). The eruptive tempo
  of Deccan volcanism in relation to the Cretaceous-Paleogene boundary. *Science*, *363*(6429), 866870.
- Thunell, R.C. (1976). Optimum indices of calcium carbonate dissolution, in deep-sea sediments. *Geology*,
  4, 525-528.

- Troelsen, J.C. (1957). Some planktonic foraminifera of the type Danian and their stratigraphic
  importance. US National Museum Bulletin, 215, 125-131.
- Van der Zwaan, G.J., Jorissen, F.J. & Stitger, H.C. (1990), The depth dependency of planktonic/benthic
  foraminiferal ratios: constraints and applications, *Marine Geology*, 95, 1–16.
- Van Hinsbergen, D.J.J., Kouwenhoven, T.J., & Van der Zwaan, G.J. (2005), Paleobathymetry in the
- backstripping procedure: correction of oxygenation effects on depth estimates, *Palaeogeography*, *Palaeoclimatology*, *Palaeoceology*, 21, 245–265.
- 775 Vellekoop, J., Sluijs, A., Smit, J., Schouten, S., Weijers, J.W.H., Sinninghe Damsté, J.S., & Brinkhuis, H.,
- (2014). Rapid short-term cooling following the Chicxulub impact at the Cretaceous–Paleogene
  boundary. *PNAS*, 111, 7537-7541.
- Vellekoop, J., Woelders, L., Açikalin, S., Smit, J., Van De Schootbrugge, B., Yilmaz, I.O., Brinkhuis, H.,
  & Speijer, R. (2017). Ecological response to collapse of the biological pump following the mass
  extinction at the Cretaceous-Paleogene boundary. *Biogeosciences*, 14, 885-900.
- Wade, B.S., Pearson, P.N., Berggren, W.A., & Pälike, H. (2011). Review and revision of Cenozoic tropical
  planktonic foraminiferal biostratigraphy and calibration to the geomagnetic polarity and
  astronomical time scale. *Earth-Science Reviews*, 104, 111-142.
- Zachos, J.C., Arthur, M.A., & Dean, W.E. (1989). Geochemical evidence for suppression of pelagic marine
  productivity at the Cretaceous/Tertiary boundary. *Nature*, 337, 61-64.